

# HARDEST WORKING. **SMOOTHEST** RIDING.

For the past two decades, RANGER has set the standard through unrivaled strength, unmatched capability and next-level comfort, making it the number one utility

side-by-side for over 10-years running.



## **2024 LINEUP**

SEE THE FULL LINEUP AT POLARIS.COM/RANGER

#### **RANGER XD 1500**

RANGER XD 1500 PREMIUM











P. 16



RANGER CREW XD 1500 NORTHSTAR ULTIMATE



RANGER CREW XD 1500 PREMIUM



RANGER CREW XD 1500

1000 / XP 1000 / XP KINETIC

P. 34





NORTHSTAR PREMIUM





NORTHSTAR PREMIUM





NORTHSTAR ULTIMATE

RANGER XP KINETIC UI TIMATE

RANGER CREW XP 1000

P. 62

#### SP 570











RANGER CREW SP 570 PREMIUM



RANGER CREW SP 570 NORTHSTAR

#### 570 FULL-SIZE



P. 76









SHOP ALL RANGER ACCESSORIES AT POLARIS.COM/SHOPRANGER

#### **108 MAINTENANCE & GARAGE**

RANGER

**16 RANGER XD 1500** 22 WINDSHIELDS & REAR PANELS

26 PROTECTION

27 AUDIO

28 STORAGE

40 ROOFS

44 DOORS

49 WINCHES 50 PROTECTION

72 STORAGE

76 YOUTH

83 TRACKS 84 COOLERS 86 HUNT

88 WINCHES 90 PLOWS 94 LIGHTING

52 AUDIO 56 STORAGE 62 SP 570 66 ROOFS & DOORS

24 CAB COMFORT & CONVENIENCE

34 1000 / XP 1000 / XP KINETIC

42 WINDSHIELDS & REAR PANELS

46 CAB COMFORT & CONVENIENCE

68 WINDSHIELDS & REAR PANELS 70 AUDIO, CAB COMFORT & CONVENIENCE

78 COMMON ACCESSORIES

78 CONNECTED TECHNOLOGY 80 ELECTRICAL ACCESSORIES

71 PROTECTION & WINCHES

74 570 FULL-SIZE

110	MAINT	TENANCE	Ε
-----	-------	---------	---

96 WHEELS & TIRES

114 MAINTENANCE FLUIDS

116 GARAGE ACCESSORIES & BATTERY CHARGERS

120 HD PARTS

122 SERVICE PARTS

124 TIRE SEALANT & TRAILERING

126 POLARIS POWER

#### 132 APPAREL

133 RANGER APPAREL & MERCHANDISE

134 HELMETS & GOGGLES

136 HEATED APPAREL

137 LIFESTYLE APPAREL



# **UPGRADE YOUR NORTHSTAR**RANGER XD 1500 / XP 1000 / SP 570

You've got the essentials straight from the factory—but why stop there? Get the most out of your NorthStar with additional Polaris Engineered accessories to fit your riding needs. Add the MUST HAVES for top-selling accessories or UTILITY to optimize for the toughest outdoor jobs. Or, pick and choose your favorite accessories to make it your own.



# XD 1500 NORTHSTAR ULTIMATE COMES STANDARD WITH:

Heating & Air Conditioning HVAC System
7" Display Powered by RIDE COMMAND
JBL® Trail Pro 2000 Audio Kit
Pro Shield Full Glass Tip-Out Windshield
with Wiper/Washer System
Power Window Doors

Polaris Pro HD 6,000 lb. Winch with Auto-Stop Sport Roof with Premium Liner & Dome Light Lock & Ride Glass Panel

LED Headlights

Auxiliary Lights – Front Bumper

30" Tires

Heated Seats

#### PREMIUM TRIM ALSO AVAILABLE



# XP 1000 NORTHSTAR ULTIMATE COMES STANDARD WITH:

Heating & Air Conditioning HVAC System
7" Display Powered by RIDE COMMAND
Pro Shield Full Glass Tip-Out Windshield
with Wiper/Washer System
Power Window Doors
Polaris HD 4,500 lb. Winch with Auto-Stop
Sport Roof with Premium Liner & Dome Light
Lock & Ride Glass Panel
LED Headlights
29" Tires

PREMIUM TRIM ALSO AVAILABLE



#### SP 570 NORTHSTAR COMES STANDARD WITH:

Heating HVAC System
Glass Windshield
with Wiper/Washer System
Premium Manual Crank Window Doors
Polaris HD 3,500 lb. Winch with Auto-Stop
Sport Roof with Premium Liner & Dome Light
Lock & Ride Glass Rear Panel

		PRODUCT	XD 1500	XP 1000	SP 570
		Front Brushguard	2884872 P. 26	2882531 P. 50	2885084 P. 71
VES		Rear Brushguard	2884876 P. 26	2882529 P.50	2885087 P. 71
MUST HAVES		Front Hood Storage Rack	2884878 P. 30	2882690 P.58	2885088 P.73
Σ		Storage Box	#### MAX 2889108 P. 30	<b>□  □  □  □  □</b> 2883279 P. 61	に よる 2889199 P.72
		Polaris PULSE Wiring Harness – 1 Light Bar	2889686 P. 82 2889738 P. 82	2883230 P.82	2889161 P.82
		Pro Armor 33" – Combo LED Light Bar	2889791 P. 95		

UTILITY	_	Side View Mirrors - Door Mounted	2889862 P. 24	2889241 P. 47	2889241 P.70
	TILIT	Bed Extender/Divider	대 발문 MAX 2889109 P. 30	2882752 P. 58	[
	_	Electronic Cargo Box Lift	2889768 P. 31	2884141 P. 60	N/A

#### TAKE ADVANTAGE

of your off-road climate control with winter and plow accessories.











# **KEEP YOUR** STANDARDS HIGH.

**DESIGNED** by the people who designed your vehicle.









## WE HOLD OUR PARTNERS TO THE SAME STANDARDS



WHEELS, TIRES & LIGHTING DESIGNED WITH POLARIS TO MAXIMIZE PERFORMANCE P. 95, 96



UNLOCKING THE POWER
OF EV CHARGING P. 39



P. 52



DARE TO LISTEN WITH HIGH-PERFORMANCE AUDIO P. 27, 70



PRODUCTS SO GOOD THEY THEM FOR LIFE P. 94



PROTECTING YOUR ESSENTIAL GEAR SINCE 1943 P. 86



BRING IT ALL P. 32, 56

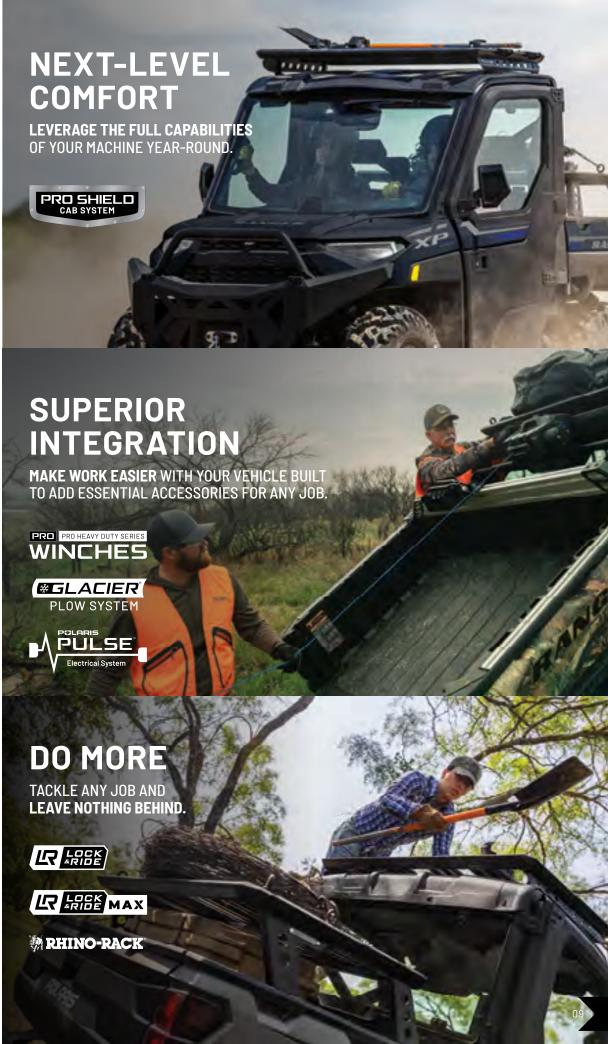


DIGITAL GAUGES FOR P. 79, 118

# **PURPOSE BUILT**

FOR CAPABILITY, STRENGTH, AND COMFORT





# **OUTWORK THEM ALL**





#### **DO MORE**



#### **VERSATILITY**

Lock & Ride mounting locations allow for limitless customization to let you work the way you want.

XD 1500 P. 22

**RANGER 1000 / XP 1000 / XP KINETIC** P. 42

**RANGER SP 570** P. 68



#### **ADAPTABLE** STORAGE SOLUTIONS

The next generation of the Polaris Lock & Ride platform brings with it an entirely new system of purpose-built accessories and attachments. This means you can go further, push harder and do more than ever before.

**XD 1500** P. 29

## **BRING IT ALL. BRING IT ON.**



#### STORAGE VERSATILITY

Rhino-Rack® roof rack and bed rack solutions offer 40% more storage capacity so you never have to leave tools or gear behind.

**RANGER 1000 / XP 1000 / XP KINETIC** P. 56

## **NEXT-LEVEL COMFORT**



#### **OUR BEST SEALING CAB**

With the profile channels engineered into the roll cage, body plastics molded to seal and cab accessories designed to keep the elements out, the Pro Shield Cab System offers a new level of interior comfort.

**XD 1500** P. 22

**RANGER 1000 / XP 1000 / XP KINETIC** P. 40

RANGER SP 570 P. 66

# NEXT-LEVEL COMFORT

**P**LARIS **ENGINEERED** 



## **BUILD YOUR CAB SYSTEM**

RANGER 1000 XP 1000 XP KINETIC RANGER SP 570 P. 66

XD 1500 RANGER 1000 XP 1000 XP KINETIC **RANGER SP 570** P. 68 **3** CHOOSE YOUR REAR PANEL

XD 1500 **RANGER SP 570** P. 69

PRO SHIELD CAB SYSTEM

XD 1500 XP 1000 XP KINETIC

**RANGER SP 570** P. 67



#### **ULTIMATE CLARITY**

Tempered safety glass, clear to see through and shatterproof.

#### **COLOR MATCHED**

Key color matched accent panels available.

#### **PROTECTION**

Inner and outer shells are made from high-quality, injection-molded plastics using a state-of the art process to shield from the elements and more.

#### **DURABLE CONSTRUCTION**

With a 1" tube steel frame, these doors can handle the rigors of the off-road.



#### A FRAME DESIGNED FOR A CAB


All RANGER cab components fit perfectly to the contours of the profile tube cab frame, floor and body panels, allowing for a 360° gasket seal, seamless fit and installation providing unprecedented protection from the elements.

RANGER



# **INCREASED RIDER COMFORT**

Add a new level of interior comfort by adding a Pro Shield Cab System - tested to military standards. Seal out dust, water, and noise by selecting a roof, windshield, rear panel, and set of doors. Extend your work day or trail ride while protecting you and your passengers from the elements.



# SUPERIOR INTEGRATION

RIGHT FROM THE FACTORY, your vehicle is built to make essential accessories like winches and plows easy to use day-in and day-out.

Mounting brackets are designed into the oversized factory bumper and wiring is routed securely and properly. When it comes to RANGER, Polaris Engineered Accessories make work easier so you can get more done.







HD HEAVY DUTY SERIES

LEARN MORE P. 88

#### **POLARIS ENGINEERED WINCH FEATURES**



POLARIS.COM/ShopRANGER



Tested **1,200+** pulls at max load, it works when you need it to



Built to withstand -20° F temperatures



Sealed motor & heavy duty gears OPERATE FULLY SUBMERGED UNDERWATER



MILITARY tested & approved





**LEARN MORE** P. 90





#### **GLACIER FEATURES**



To install the plow, simply lift the mount lock handle and pull forward



No loss of factory ground clearance when not plowing



Don't have to crawl under the machine to release the plow blade from the vehicle



No trimming of vehicle plastic or fascia required to mount plow or winch



Angle your blade right from your seat with the Glacier Pro Plow Hydraulic Angle System



Angle your blade 25° left and right, conveniently from your seat





2890571 Sun Visor P. 24

2884875 Rockguard With Step - Crew P. 26

2889666 Rear Headache Rack - Winch Ready P. 30

89800 R LREE MAX Cross Bed Rail P. 30

9110 R LREE MAX Spare Tire Carrier P. 30

2889698 1,000 lb. Rear Cargo Box Winch P. 31

2889237 Rhino-Rack® Roof Rack - Crew P. 32

2889104 Rhino-Rack® Roof Rack Mount - Crew P. 32

889527 Rhino-Rack® Eyelet Tie-Downs P. 33

2889881 Rhino-Rack® 200 L Luggage Bag P. 33

2882036 Kolpin Stronghold Gun Boot XL P. 86

Kolpin Stronghold Auto-Latch Mount P. 86

2884299 RIGID° 32" Combo LED Light Bar P. 95

891026 Pro Armor Wheel & Tire Set: 32" Dual Threat w/ 5304 P. 106

Add Light Bar Harnesses P. 82



2889862 Side View Mirrors - Door Mounted P. 24

2890571 Sun Visor P. 24

2884872 Upper Front Brushguard P. 26

2884876 Rear Brushguard P. 26

889666 Rear Headache Rack - Winch Ready P. 30

2889847 LR LREE MAX Modular Cargo System (MCS) P. 31

2889846 REEMAX MCS Tool Rack P. 31

2884299 RIGID® 32" Combo LED Light Bar P. 95

2889930 Cast Light Bar Mount P. 95

5418256 Pro Armor Harvester Tire - 32" P. 99

Add Light Bar Harnesses P. 82



2889086 Fixed Glass Windshield P. 22

2889099 Side View Mirrors - ROPS Mounted P. 24

2889767 Auxiliary Lights - Front Brushguard P. 24

2889276 Polaris Pro HD 6,000 lb. Winch with Rapid Rope Recovery P. 25

2884872 Upper Front Brushguard P. 26

2884878 Front Hood Storage Rack P. 30

2889108 REFEMAX Storage Box P. 30

1889666 Rear Headache Rack - Winch Ready P. 30

2889109 IR LEGE MAX Bed Extender/Divider P. 30

39791 Pro Armor 33" - Combo LED Light Bar P. 95

2889930 Cast Light Bar Mount P. 95

POLARIS

# WINDSHIELDS & REAR PANELS

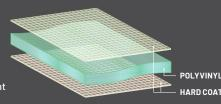
# (automotive level) Scratch-resistant

Superior optical clarity Curved to fit, seals tight Cold weather / heavy duty

Wiper ready



Lightweight, flexible, easy to store/remove Impact-resistant Tight seal keeps out rain and dust 30x more scratch-resistant



**POLARIS ENGINEERED ADVANTAGES** 





**AIRTIGHT** 

**GASKET SEAL** 

**VENTING** 

**OPTIONS** 



**MULTI-FUNCTION FEATURES** 

#### **WINDSHIELDS**



#### **TIP-OUT GLASS WINDSHIELD UPGRADE KIT**

- Components needed to convert a fixed glass windshield into a tip-out windshield
- Includes center handle, base, gas struts and hardware
- · Windshield not included
- » 2889085

XD 1500 '24, CREW XD 1500 '24 REQUIRES FIXED GLASS WINDSHIELD (2889086), SOLD SEPARATELY NOT COMPATIBLE WITH POLY WINDSHIELDS



#### **FIXED GLASS WINDSHIELD**

- Durable automotive glass and perfectly sealed design
- Superior clarity and toughness while shielding you from every form of weather
- » 2889086

XD 1500 '24, CREW XD 1500 '24



#### HARD COAT POLY **FULL WINDSHIELD - VENTED**

- Frameless design for maximum crystal clear visibility
- Vents at the bottom of windshield allow for adjustable airflow on a hot day or defrost on a cold day
- Lock & Ride technology for quick and easy on and off
- Fits perfectly into the ROPs with a 360° gasket seal
- » 2889089

XD 1500 '24, CREW XD 1500 '24 NOT COMPATIBLE WITH TIP-OUT GLASS WINDSHIELD



#### はいる HARD COAT POLY **FULL WINDSHIELD**

- · Frameless design for maximum crystal clear visibility · Lock & Ride technology for quick and easy on and off
- Fits perfectly into the ROPs with a 360° gasket seal

XD 1500 '24, CREW XD 1500 '24 NOT COMPATIBLE WITH TIP-OUT GLASS WINDSHIELD



#### **国場影** HARD COAT POLY HALF WINDSHIELD

- Seals at the base for reliable protection from the elements and off-road hazards
- Provides airflow for an open-air riding experience
- » 2889090

XD 1500 '24, CREW XD 1500 '24

## **REAR PANEL**



#### **LT LASE** GLASS REAR PANEL

- · Seal out the elements such as dust swirl, rain and snow
- Dramatically reduce unwanted cab noise

XD 1500 '24, CREW XD 1500 '24

PREMIUM

**FEATURES** 

**DOORS** 

#### **FULL POWER DOORS**

UNPRECEDENTED

**FIT & FINISH** 

- Fit perfectly into the ROPs with predesignated mounting locations
- Sure-closing, tight sealing 360° gasket seal at the ROPs, and the glass windows can be adjusted infinitely with the dash-mounted switches
- · Rear hinging, for easy ingress and egress
- The tubular steel frame lines laminate safety glass that blocks UV rays and is strengthened by an interlayer of polyvinyl butyral (PVB)
- · Come with interior and exterior door handles, power windows, and a built-in storage compartment
- » FRONT 2889075
- » REAR 2889076

XD 1500 '24, CREW XD 1500 '24 REQUIRES EXTERIOR DOOR ACCENT PANELS, SOLD SEPARATELY



**EASY & FAST** 

INSTALLATION

#### **EXTERIOR DOOR ACCENT PANELS**

· Install factory color-matched accent panels that complement vour vehicle's color

**POLARIS ENGINEERED** 

**ADVANTAGES** 

- Clear coated for UV protection and installs easily with a single screw into the door jam
- Accent panels are required to complete the Full Power Doors
- » FRONT 2890688
- » REAR 2890689
- XD 1500 '24, CREW XD 1500 '24 REQUIRES FULL POWER DOORS,



WARRANTY

HD HEAVY DUTY SERIES

NOT AVAILABLE

ADD AUTO STOP UPGRADE

+ WIRELESS REMOTE

2890991

SYNTHETIC ROPE REQUIRED

2889276

6,000 LB.

PRO HEAVY DUTY SERIES

2889275

## **UPGRADE YOUR CONTROLS**

**FEATURES & BENEFITS** 

**RAPID ROPE RECOVERY** 

Retrieve cable 5x as fast as standard mode

on other Polaris winches. Get back to riding or complete your task quicker.

**AUTO STOP TECHNOLOGY** 

WIRELESS REMOTE

Operate your winch wirelessly from vithin 50 ft of the vehicle.

PREMIUM SYNTHETIC ROPE

long rope stands up to any tough job.

MODEL

XD 1500 '24

CREW XD 1500 '24

Lightweight, extremely strong and flexible 50 ft

Auto Stop technology protects and extends the

life of your winch by automatically stopping the winch at the end of pull to prevent over-spooling

**WINCHES** 

#### **HD OR PRO HD WINCHES**

#### **POWER CONTROLLER**

- · Control your winch and plow hydraulics
- directly from the shift knob
- » 2889769 LATE AVAILABILITY XD 1500 '24, CREW XD 1500 '24



## **REPLACEMENT PARTS**

#### SYNTHETIC ROPE

» 6,000 LB. » 4,500 LB. 2879188



CAB COMFORT & CONVENIENCE



• 8-vent heater and defrost system

**RANGER XD 1500** 

- · Control the climate inside your cab in cold weather
- · Helps defrost windshields and keep you warm or cool
- · Three different fan speeds
- · Heat and fan dash-mounted controls
- Manual vents

» 3-SEAT (SHOWN) • 2889745

XD 1500 '24, CREW XD 1500 '24

» CREW • 2890011

XD 1500 '24, CREW XD 1500 '24 REQUIRES 3-SEAT HEATER KIT (2889745), SOLD SEPARATELY



#### **SUN VISOR**

- Injection molded visor that flips down to reduce sun glare in early morning or at dusk
- · Can be mounted on passenger or drivers side
- » 2890571

XD 1500 '24, CREW XD 1500 '24



#### DOME LIGHT KIT

- · Easy install LED dome light provides optimal
- » 2889097

XD 1500 '24. CREW XD 1500 '24



#### **AUXILIARY LIGHTS -**FRONT BRUSHGUARD

- Bumper mounted accent lights provide additional
- · Integrated into bumper pockets for a seamless fit

POLARIS.COM/ShopRANGER

- · Dash mounted switch
- » 2889767

XD 1500 '24, CREW XD 1500 '24

#### 12V CARGO BOX POWER PORT

**OVERHEAD SWITCH PANEL KIT** 

Add up to 4 additional electrical accessory

switches conveniently overhead with this

roof-mounted upper switch panel

**CONVEX REARVIEW MIRROR** 

· Durable cast aluminum construction

your roughest off-road adventures

obstacles behind your ORV

XD 1500 '24, CREW XD 1500 '24

**SIDE VIEW MIRRORS** 

» DOOR MOUNTED • 2889862

XD 1500 '24, CREW XD 1500 '24

XD 1500 '24 CREW XD 1500 '24

XD 1500 '24, CREW XD 1500 '24

 Fully adjustable to accommodate riders of all sizes and can fold in to prevent being struck

REQUIRES FULL POWER DOORS OR GLASS/POLY WINDSHIELD, EACH SOLD SEPARATELY

NOT COMPATIBLE WITH FULL POWER DOORS OR WINDSHIELDS

• Dome light allows for in cab visibility in low light

· Standalone kit connects to front PULSE bar location

» ROPS-MOUNTED (SHOWN) • 2889099

**DOME LIGHT - STANDALONE** 

» 2889096

· Get a panoramic view of the trail and any

ensures the mirror stays attached through

**WINDSHIELD WIPER & WASHER KIT** 

· Mounts seamlessly due to the integrated

Included washer tank mounts under the front

within the ROPS cage integrated channel

hood and all electrical and sprayer lines route

· Dash mounted rocker switch controls the wiper

mounting and wire routing locations

NOT COMPATIBLE WITH POLY WINDSHIELDS

**PULSE KIT - ROOF MOUNTED** 

· Add additional electrical capacity to power

· Powered by the vehicle's own electrical power

Includes horn, mounting hardware and actuator

· Strong blast will safely alert those nearby

· Mounts to the back of your cab to fully

illuminate the cargo box and surrounding area

PREMILIM MODELS REQUIRE OVERHEAD SWITCH PANEL

(2890422) AND REAR PULSE KIT (PART NUMBERS VARY), EACH SOLD SEPARATELY

all of your favorite Polaris accessories

» 2889095

XD 1500 '24, CREW XD 1500 '24

» 3-SEAT • 2890262

» CREW • 2890441

CREW XD 1500 '24

XD 1500 '24

**HORN KIT** 

» 2889098

» 2889771

XD 1500 '24, CREW XD 1500 '24

**REAR WORK LIGHT** 

• Includes mounting hardware

XD 1500 '24, CREW XD 1500 '24

· Integrated into roof for a clean look

• Designed to fit with full-height, glass windshields

- Power your tools or accessories to get the job done
- Dash mounted switch allows you to turn a sprayer or spreader on or off from the cab
- » 2890857

XD 1500 '24, CREW XD 1500 '24

#### XD 1500 '24, CREW XD 1500 '24

» 2890422

25







#### **UPPER FRONT BRUSHGUARD**

- 1.75" tube steel construction • Protects the front of your ride, including
- your headlights • Mounts by bolting onto the stock front bumper
- Does not impede the headlights or winch and
- plow attachments · Scratch-resistant, black powder-coated finish
- Used as attachment structure for hood rack
- » 2884872
- XD 1500 '24, CREW XD 1500 '24



#### **REAR BRUSHGUARD**

- Built to take on the toughest terrain with dependable strength, safely protecting tailgate and taillights
- Mounted to ensure rear clearance, your wheels can still move even when the cargo bed is tipped back fully
- Integrated mounting holes for easy installation
- · Black powder-coated finish
- Compatible with tow hitches
- » 2884876

XD 1500 '24, CREW XD 1500 '24



#### **ROCKGUARD WITH STEP**

- The sturdy, steel construction includes a black e-coat and a durable, black powder-coated finish
- Easily get into the vehicle, and remove mud from footwear with an integrated boot scraper
- Easily installs with integrated mounting locations directly on the frame, instead of underneath, for maximum ground clearance
- » 2-SEAT (SHOWN) 2884874
- » CREW 2884875 CREW XD 1500 '24



#### FRONT BUMPER BULL BAR

- · Steel upper hoop that attaches to stock bumper

XD 1500 '24, CREW XD 1500 '24

#### **SHACKLES - HD BRUSHGUARD**

- Bumper mounted tow hooks that can be used to secure vehicle to a trailer or used as an easy hook up point when towing an object
- » 2890854

XD 1500 '24, CREW XD 1500 '24



#### JBL° TRAIL PRO 2000 AUDIO KIT

- 25 Watt x 4 channel internal amplifier
- 4.3" color TFT screen

JBL

by HARMAN

JBL has brought music to life in a way people can

feel for over 70 years. From iconic concerts to the

world's biggest sporting events, the award-winning

sound has powered the world's most epic musicians,

athletes and venues. Unleash the power of music so

you can live life to the fullest wherever and whenever.

JBL® partnered with Polaris to create the highest

performing audio system, specifically designed for

RANGER. Purpose-built to stand up to any outdoor environment and to handle the toughest jobs.

- Bluetooth® 4.2
- » 2889762

XD 1500 '24, CREW XD 1500 '24



- AM/FM/WB tuner
- Two 50 Watt tweeters
- Two **75 Watt** 6.5" speakers





#### JBL° TRAIL PRO 4200 AUDIO UPGRADE KIT

- Two 40 Watt 4" speakers
- 40 Watt x 4 channel amplifier
- Two 8" subwoofers with 300 Watt amplifier
- » 2889763

XD 1500 '24, CREW XD 1500 '24 REQUIRES JBL\* TRAIL PRO 2000 AUDIO KIT (2889762) OR RIDE COMMAND, EACH SOLD SEPARATELY



# STORAGE SOLUTIONS FOR EVERY JOB

Equip your RANGER with Polaris Engineered storage accessories to pack all your essentials for every job. The versatile lineup includes all-new, easy-to-install patented Lock & Ride MAX accessories — like a Modular Cargo System (MCS), spare tire carrier and rear storage box that offer limitless ways to customize your vehicle's storage capabilities.





Plus, we've partnered with Rhino-Rack® to deliver premium roof and bed rack solutions. Transform your vehicle for work, play or anything in between with these easy to use racks, load securing accessories and the latest in carrier technology. These racks deliver increased storage capacity, allowing you to elevate your pursuit and get more done in a day.



#### **INTRODUCING**



This vehicle features and all-new accessory system built around the need for next level durability and adaptability.

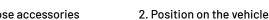
Our next generation of Polaris Lock & Ride technology brings with it an entirely new system of purpose-built accessories and attachments. This means you can configure your vehicle for any job, work more efficiently and get more done than ever before.

With virtually endless configurations and no tools required, you have the freedom to easily reconfigure on the fly and spend more time getting the job done.



## **HOW IT WORKS**











3. Lock accessories into place 4. Reconfigure as needed

1. Choose accessories





# LR LRBE MAX SPARE TIRE CARRIER

- Attaches to bed rails or cross bed rail
- Allows user to securely carry a spare tire up to 32 inches in diameter
- » 2889110

XD 1500 '24, CREW XD 1500 '24



# に MAX CROSS BED RAIL

- Provides additional mounting options with Lock & Ride MAX accessories
- Can be used as a divider in the vehicle bed
- Quick, toolless install with Lock & Ride MAX slide locks
- » 2889800

XD 1500 '24, CREW XD 1500 '24



#### BED EXTENDER/DIVIDER

- Add 30% more cargo space with the rear gate lowered and the extender installed
- Can also be turned around as a divider in box to keep items from moving over bumpy terrain
- » 2889109


XD 1500 '24, CREW XD 1500 '24



#### REAR HEADACHE RACK - WINCH READY

- Mounts to rear ROPs of vehicle
- Expanded metal screen allows rear visibility and protects rear panel from damage
- Used to mount rear mounted winch
- » 2889666

XD 1500 '24, CREW XD 1500 '24



# に いまれる MAX STORAGE BOX

- Attaches to bed rails with Lock & Ride MAX technology and can be positioned anywhere in the bed
- Large enough to hold helmets and other large items
- Dustproof and waterproof with 360° seals on all openings
- » 2889108

XD 1500 '24, CREW XD 1500 '24



#### 

#### FRONT HOOD STORAGE RACK

- Durable, steel-constructed rack with powder-coated finish mounts across the hood for additional UTV storage, up to 100 lbs.
- $\bullet$  Helps protect your vehicle from brush and debris
- Easy installation with Lock & Ride technology
- Integrated side rails easily pivot to access the underhood
- » 2884878

XD 1500 '24, CREW XD 1500 '24

REQUIRES UPPER FRONT BRUSHGUARD (2884872), SOLD SEPARATELY



#### **以** 器器 MAX

#### **MODULAR CARGO SYSTEM (MCS)**

- Overbed structure that bolts to Lock & Ride Max rails and allows user to add the Tool Rack, Tool Extension, Rhino-Rack® Multi-Purpose Tool Holders and/or Stronghold Auto Latch Mounts to offer additional storage solutions
- » 2889847

XD 1500 '24, CREW XD 1500 '24



#### **以** 器器 MAX

#### **RAILS - MCS/HEADACHE RACK**

 Additional accessory rails that can be attached to either the Headache Rack, or to the interior of the Lock & Ride MAX Modular Cargo System (MCS)

#### » 2890444

XD 1500 '24, CREW XD 1500 '24

REQUIRES MODULAR CARGO SYSTEM (MCS) (2889847) OR REAR HEADACHE RACK - WINCH READY (2889666), EACH SOLD SEPARATELY



#### MCS TOOL RACK EXTENSIONS

- Attaches to Modular Cargo System (MCS) and allows user to carry hoses and other items
- » 2889911
- XD 1500 '24, CREW XD 1500 '24
- REQUIRES MODULAR CARGO SYSTEM (MCS) (2889847) AND RAILS MCS/HEADACHE RACK (2890444), EACH SOLD SEPARATELY



Attaches to bed rails or cross bed rail and allows

- Electric hydraulic bed lift allows for easy dumping of the bed, even when at full capacity
- Dash switch controlled

**以** 和 和 MAX

» 2889105

**CHAINSAW MOUNT** 

XD 1500 '24, CREW XD 1500 '24

user to securely carry a chainsaw

» 2889768

XD 1500 '24, CREW XD 1500 '24



# 「R MAX MCS TOOL RACK

- Attaches to Modular Cargo System (MCS) with Lock & Ride MAX attachments, providing ability to carry long handled equipment like shovels and rakes
- » 2889846
- XD 1500 '24, CREW XD 1500 '24


REQUIRES MODULAR CARGO SYSTEM (MCS) (2889847) AND RAILS - MCS/HEADACHE RACK (2890444), EACH SOLD SEPARATELY



#### **GUN MOUNTING BRACKET**

- Attaches to Modular Cargo System (MCS) and allows user to attach any Kolpin Stronghold Auto Latch items
- » 2889931

XD 1500 '24, CREW XD 1500 '24



#### CARGO BED MAT

- Thick 0.2" molded poly mat looks good, protects the box, reduces unwanted drivetrain noise and keeps cargo more secure with a non-slip design
- » 2889106

XD 1500 '24, CREW XD 1500 '24



#### FRONT RECEIVER HITCH

- 2" front receiver allows attachment of a trailer hitch for easily backing trailers into tight locations
- Bolts to vehicle frame
- » 2889657
- XD 1500 '24, CREW XD 1500 '24




#### 1,000 LB. REAR CARGO BOX WINCH

- 1,000 lb. pull force winch that mounts to Headache Rack
- Allows for easy loading of big game or other large and heavy items in the bed
- » 2889698

XD 1500 '24, CREW XD 1500 '24

31

## **ACCESSORIZE IT**



#### **SPARE TIRE HOLDER**

- Transport a spare tire outside the vehicle
- Easily mounts to the Rhino-Rack® Rear Bed Rack (2889590), sold separately
- » 2889529

XD 1500 '24, CREW XD 1500 '24



#### **200 L LUGGAGE BAG**

- Carry bulky, lightweight gear in this tear- and weather-resistant canvas bag
- » 2889881

XD 1500 '24, CREW XD 1500 '24



#### **GUN MOUNTING BRACKET**

- Mount Kolpin Stronghold Gun Boots to Rhino-Rack® systems when paired with Auto-Latch Mount (2636942), sold separately
- » 2889327

XD 1500 '24, CREW XD 1500 '24

See P. 86 for more hunt information



#### TRACTION BOARD MOUNTS

- · Strong, durable and easy to attach
- » 2889530



#### **HIGH-LIFTING JACK MOUNT**

- Simple, quick install with durable brackets
- Rugged, non-corrosive powder-coated steel stands up to the harshest conditions
- » 2889533


XD 1500 '24, CREW XD 1500 '24



#### **J-STYLE KAYAK HOLDER**

- Transport a kayak or canoe on the roof of your vehicle

XD 1500 '24, CREW XD 1500 '24 REQUIRES ACCESSORY BARS (2889884), SOLD SEPARATELY



#### **EYELET TIE-DOWNS**

- Attach in multiple locations on the platform for additional tie-down points
- Anti-corrosive, galvanized steel for heavy duty strength
- Includes one set with hardware (straps not included)
- » 2889527

XD 1500 '24, CREW XD 1500 '24



Offers horizontal fitment to allow other accessories to be attached to the Rhino-Rack® platforms

#### **MULTI-PURPOSE TOOL HOLDER**

- · Carry and protect tools, paddles and more
- Ratchet-locking mechanism for quick release and rubber inserts that secure gear into place
- » 2889528

XD 1500 '24, CREW XD 1500 '24

FISHING ROD HOLDER

XD 1500 '24, CREW XD 1500 '24

**ACCESSORY BARS** 

XD 1500 '24, CREW XD 1500 '24

» 2889884

» 2889729

rods safely and securely on a roof rack

Doubles as a ski/snowboard carrier

• Convenient, locking carrier can transport five fishing



**REAR BED RACK MOUNT** 

XD 1500 '24, CREW XD 1500 '24

» 2889844

**PICK YOUR MOUNT** 

#### **REAR BED RACK**

- Ultimate modular load carrying solution
- Strong, lightweight aluminum construction tested in the harshest conditions
- Outfit with a wide variety of Rhino-Rack® accessories to customize your set up
- Mounts to the bed of your vehicle
- Weight capacity on bed 150 lbs.
- » 2889860

XD 1500 '24, CREW XD 1500 '24 REQUIRES RHINO-RACK® REAR BED RACK MOUNT (2889844), SOLD SEPARATELY NOT COMPATIBLE WITH MODULAR CARGO SYSTEM (MCS) (2889847)





## **ROOF RACK MOUNT**

» 3-SEAT • 2889103 XD 1500 '24, CREW XD 1500 '24 » CREW • 2889104 XD 1500 '24, CREW XD 1500 '24

- · Traction boards sold separately

- XD 1500 '24, CREW XD 1500 '24



- save space inside the vehicle (straps not included) • A unique, anti-rotation nut offers maximum security
- » 2889531
- XD 1500 '24, CREW XD 1500 '24

33

**ROOF RACKS** 

• Bring everything you need

» CREW (SHOWN) • 2889237

» 3-SEAT • 2889236

· Sleek, durable backbone and innovative

attachment system ensures secure attachment to your vehicle

**RANGER XD 1500** 

STORAGE

BRING IT ALL. BRING IT ON.

RANGER riders get the job done.

**PICK YOUR RACK** 

From opposite sides of the globe, some of the most capable machines in the off-road world meet a trusted outdoor adventure brand to deliver industry-exclusive, purpose-built roof racks, bed racks and attachments that help

RHINO-RACK®



Under Seat Dry Storage P. 46

8-Vent Heater & Defrost System P. 46 2882753

Work Beacon LED Light P. 48

Polaris Pro HD 6,000 lb. Winch with Rapid Rope Recovery P. 49

Upper Front Brushguard P. 50

Rear Brushguard P. 50

Bed Extender/Divider P. 58

R LRIE Headache Rack P. 58 2890233

2883121 RIGID® SR-Series 10" Spot LED Light P. 94

2883148 Pro Armor Wheel & Tire Set: Dual Threat & 4202 P. 106

Add Light Bar Harnesses P. 82

2882753 8-Vent Heater & Defrost System P. 46

Work Beacon LED Light P. 48 2883265

Polaris Pro HD 6,000 lb. Winch with Rapid Rope Recovery P. 49

Front Hood Storage Rack P. 58

Kolpin Rhino Grip Pro P. 87

Pro Armor 33" - Combo LED Light Bar P. 95

Pro Armor Wheel & Tire Set: Attack 2.0 & 5202 P. 107

Add Light Bar Harnesses P. 82

Polaris Pro HD 4,500 lb. Winch with Rapid Rope Recovery P. 49

Front Hood Storage Rack P. 58

CargoMax System P. 58

2889794 Pro Armor 2"x2" Cube - LED Spot Light (x2) P. 94

2884271 Pro Armor Wheel & Tire Set: Mud XC & 4204 P. 106

Add Light Bar Harnesses P. 82

R LREE Bed Extender/Divider P. 58

Cargo Bed Mat P. 60


Chainsaw Mount P. 60

Storage Box P. 61

Pro Armor 33" - Combo LED Light Bar P. 95

Wheel & Tire Set: Pro Armor Harvester & 4202 P. 106

Add Light Bar Harnesses P. 82





#### RIDE COMMAND FRONT CAMERA

- · Provides additional vantage point
- Front-mounted camera to help with plowing and other tasks

POLARIO

» 2889662

XP KINETIC '23-24



#### **DUAL CHARGER HARNESS**

- Required for installation of a 3kW On-Board Charger on XP Kinetic Premium trims
- » 2889704

XP KINETIC '23-24



#### IN-CAB HEATER AND DEFROST KIT

- Instant heat, no more waiting for engine to warm up
- Easily control the climate inside your cab in any season
- Helps defrost windshields and keep you warm or cool
- Three different fan speeds
- Heat and fan dash-mounted controls
- Manual vents
- » 2889449

XP KINETIC '23-24 REQUIRES HIGH VOLTAGE BUSBAR (2889667), SOLD SEPARATELY



#### HIGH VOLTAGE BUSBAR

- Required for adding heater or other high voltage accessories such as upgraded chargers
- » 2889667

XP KINETIC '23-24

#### ACCESSORY BUMPER HARDWAR

- Required when using a front camera as well as an upper front bumper or hood rack
- » 2889659

XP KINETIC '23-24



#### **TRIPLE CHARGER HARNESS**

- Required for installation of a 3kW On-Board Charger on XP Kinetic Ultimate trims
- » 2889486

XP KINETIC '23-24



#### **3kW ON-BOARD CHARGER**

- Provides additional 3kW charge so you can save time and get more done with your RANGER
- Increases charge rate while decreasing charge time when connected to appropriate in home charger for more efficiency
- Maximum charge of 6kW on Premium trims and 9kW on Ultimate trims
- Upgraded Level 2 EVSE + 240V outlet required for optimal charging for Ultimate trim with 9kW upgrade
- Pair with Wallbox® Pulsar Plus for optimal charging for Ultimate trim with 9kW upgrade
- » 2889661

XP KINETIC '23-24

ULTIMATE TRIM: REQUIRES HIGH VOLTAGE BUSBAR (2889667)
AND TRIPLE CHARGER HARNESS (2889486), EACH SOLD SEPARATELY
PREMIUM TRIM: REQUIRES HIGH VOLTAGE BUSBAR (2889667)
AND DIJAL CHARGER HARNESS (2889704). EACH SOLD SEPARATELY



#### WALLBOX° PULSAR PLUS

- For RANGER XP Kinetic Ultimate trims only
- Achieve full charge in as little as 3.5 hours when paired with a 240V outlet
- » 2890040

XP KINETIC '23-24 ULTIMATE TRIM ONLY


TRIM ONLY




RANGER 1000 / XP 1000 / XP KINETIC

TO SHIELD AGAINST DRIVING RAIN OR THE BLISTERING SUN, a roof is the first must-have of the Polaris Engineered cab components. Get on your way with protective peace of mind.

RANGER 1000 / XP 1000 / XP KINETIC



**AND QUIETER RIDE** 



COVERAGE





**POLARIS ENGINEERED** 

**ADVANTAGES** 

STANDING WATER

**EASY AND FAST** INSTALLATION

POLARIS PULSE INTEGRATION

AUDIO READY

SOUND ABSORBING LINER

## **PREMIUM & SPORT ROOF FEATURES**

ADD POWER TO PREMIUM & SPORT ROOFS P. 80



SEE AUDIO OPTIONS P. 52



MULTI-FUNCTION LIGHT READY WINDSHIELD WIPER & WASHER SYSTEM WIRING READY

\* Premlum and Sport features not available on steel roofs

#### **POLY**

Water run-off

Lightweight, durable and impact-resistant. A poly roof can take the abuse of a tough trail and still protect.

**POLY FEATURES** 

Polaris PULSE plug and play Lightweight

Liner ready



» BLACK • 2882911

XP 1000 '17-24, 1000 '20-24, XP KINETIC '23-24







SPORT ROOF CREW - POLY TOP SELLER

» BLACK • 2889223 CREW XP 1000 '19-24, CREW 1000 '20-24



#### **LINERS**

Get a touch of premium comfort, reduce cab noise and hide wiring.

Included with Premium Poly Roofs.

#### **PREMIUM ROOF LINER**

» 2882914

XP 1000 '17-24, 1000 '20-24, XP KINETIC '23-24 WORKS WITH 2882911, 2882912, 2882913







PREMIUM ROOF LINER - CREW TOPSELLER

» 2883457

CREW XP 1000 '18-24, CREW 1000 '20-24




# WINDSHIELDS & REAR PANELS

# POLY

#### **GLASS VS HARD COAT POLY**

Superior optical clarity
(automotive level)
Scratch-resistant
Curved to fit, seals tight
Cold weather / heavy duty
Wiper ready

Lightweight, flexible, easy to store/remove Impact-resistant 360° seal keeps out rain and dust







AIRTIGHT GASKET SEAL



MULTI-FUNCTION

POLARIS ENGINEERED ADVANTAGES



#### TIP-OUT FULL WINDSHIELD - GLASS

- Tip-out design offers three positions: open, closed and vented
- Gas shocks assist in easy opening and closing
- 360° gasket for reliable protection and comfort
- Scratch-resistant automotive-style curved glass
- » 2889020

XP 1000 '18-24, CREW XP 1000 '19-24, CREW 1000 '20-24, 1000 '20-24, XP KINETIC '23-24



#### FULL GLASS WINDSHIELD - CLEAR

- Scratch-resistant, curved laminate safety glass
- Protects against wind, rain and other debris
- UV-blocking interlayer and 360° gasket seal
- 2889021

XP 1000 '18-24, CREW XP 1000 '19-24, CREW 1000 '20-24, 1000 '20-24, XP KINETIC '23-24



#### LR ¥86€

# FULL WINDSHIELD VENTED - HARD COAT POLY TOP SELLER

- Frameless design for maximum visibility
- Added vents for airflow on a hot day or defrosting on a cold day
- Requires Wiper Install Kit (2207624), sold separately
- " 30023EE

XP 1000 17-24, CREW XP 1000 18-24, CREW 1000 20-24, 1000 20-24, XP KINETIC 23-24



## FULL WINDSHIELD -HARD COAT POLY TOP SELLER

- Frameless design for maximum visibility
- Requires Wiper Install Kit (2207624), sold separately
- » 2883300

XP 1000 '17-24, CREW XP 1000 '18-24, CREW 1000 '20-24, 1000 '20-24, XP KINETIC '23-24



# FLIP-DOWN WINDSHIELD - HARD COAT POLY TOP SELLER

 Two venting options: fully sealed, flip-down or remove upper half for some protection with maximum ventilation

#### » 2884139

XP 1000 '18-24, CREW XP 1000 '19-24, CREW 1000 '20-24, 1000 '20-24, XP KINETIC '23-24



#### FULL WINDSHIELD - POLY TOP SELLER

- Frameless design for maximum visibility
- » 2883278

XP 1000 '17-24, CREW XP 1000 '18-24, CREW 1000 '20-24, 1000 '20-24, XP KINETIC '23-24




#### **以** 紫陽縣

#### HALF WINDSHIELD - POLY TOP SELLER

- Deflects air flow from straight on, but still provides air flow in the cab
- » 2883301

XP 1000 '17-24, CREW XP 1000 '18-24, CREW 1000 '20-24, 1000 '20-24, XP KINETIC '23-24



#### **REAR PANELS**



#### **□** LOCK \*RIBE

#### **REAR PANEL - SLIDING GLASS**

- Sliding window provides ventilation, cab comfort and access to cargo in rear box
- 2879015

XP 1000 '17-24, CREW XP 1000 '18-24, CREW 1000 '20-24, 1000 '20-24, XP KINETIC '23-24



XP 1000 '17-24, CREW XP 1000 '18-24, CREW 1000 '20-24, 1000 '20-24, XP KINETIC '23-24

# REAR PANEL - GLASS TOP SELLER

» 2879013




# R LABE

#### REAR PANEL - POLY TOP SELLER

- Strong, thick polycarbonate provides outstanding impact and scratch resistance
- Installs in contours of cab frame with 360° gasketing for outstanding protection, comfort, fit and finish
- » 2883773

XP 1000 17-24, CREW XP 1000 18-24, CREW 1000 '20-24, 1000 '20-24, XP KINETIC '23-24





# REDUCE IN-CAB DUST SWIRL BY ADDING A REAR PANEL.

With a windshield and roof installed, turbulent air develops behind the cab. Add a rear panel to reduce dust intrusion from this swirl.

SEE WHAT PEOPLE ARE SAYING ABOUT THESE DOORS

#### YOUTUBE.COM/POLARISORV SEARCH "DOORS"

**CANVAS DOORS** 

CLEAR POLY / ZIPPED

UPPER + PARTIAL LOWER

AVAILABLE IN POLARIS PURSUIT CAMO

# **DOORS**

#### **KEY FEATURES** PRO SHIELD CAB SYSTEM WINDOW TYPE / VENTILATION VISIBILITY

STORAGE COMPARTMENT AUDIO-READY / SPEAKER MOUNT PREMIUM TPE LINER

SPECIAL FEATURES

 The ultimate door offering power windows, switches mounted on the door and built-in floor light.

**POWER WINDOW DOORS** 

PRO SHIELD CAB SYSTEM

GLASS / POWER

UPPER

STANDARD

STANDARD, PRE-WIRED

STANDARD

BUILT-IN FLOOR LIGHT, COLORED ACCENT PANELS AVAILABLE

A premium, door offering manual crank windows for airflow adjustment in the cab.

**PREMIUM POLY DOORS** 

MANUAL CRANK WINDOW DOORS

PRO SHIELD CAB SYSTEM

GLASS / MANUAL CRANK

UPPER

STANDARD

STANDARD

STANDARD

COLORED ACCENT PANELS AVAILABLE

Provides lower protection from the off-road with an open-air experience.

HALF DOORS

NA / OPEN TOP

UPPER

STANDARD

STANDARD

COLORED ACCENT PANELS AVAILABLE

Tough clear poly shell extends from the bottom of the door until it meets the upper-hinged glass window.

• Premium Polaris Pursuit Camo pattern offers extensive camo coverage

RANGER HUNTER DOORS

PRO SHIELO CAB SYSTEM

GLASS / HINGED

UPPER

DURABLE POLY CONSTRUCTION, POLARIS PURSUIT CAMO

• Tough clear poly shell extends from the bottom of the door until it meets the upper-hinged glass window.

**POLY DOORS** 

RANGER CLEARVIEW DOORS

PRO SHIELD CAB SYSTEM

GLASS / HINGED

UPPER + LOWER

DURABLE POLY CONSTRUCTION

Deliver nearly uninterrupted visibility and maximum ambient lighting inside the cab.



Front and Rear Doors of same design are required to complete a cab on CREW Ranger models.





**GET SUPERIOR PERFORMANCE** AND OUR BEST SEAL with the

○ 360° GASKET SEAL

**O EASY TO CLEAN TPE LINER** 

Pro Shield Cab System door line

BUILT-IN STORAGE

AUDIO-READY

**VENTILATION** OPTIONS



POLY - BLACK 2889813



MANUAL CRANK WINDOW DOORS - POLY - BLACK 2889811



HALF DOORS - POLY 2889814



**RANGER HUNTER DOORS -**POLARIS PURSUIT CAMO 2883229



RANGER CLEARVIEW DOORS 2882901



ZIP WINDOW DOORS -CANVAS - BLACK



RANGER CLEARVIEW DOORS - REAR 2883632



ZIP WINDOW DOORS - REAR - CANVAS - BLACK 2883634

#### **EXTERIOR DOOR ACCENT PANELS**

DOORS (SET OF 2)

· Replace stock gloss black

2889812

- · Painted plastic and clear-coated for UV protection
- · Install easily with a single screw
- · Comes as a pair





MANUAL CRANK WINDOW DOORS - REAR - POLY











2889815



HALF DOORS - REAR - POLY

POLARIS BLUE 2882870-795 2883829-795

SPRINGFIELD BLUE 2882870-640 2883829-640





WHITE

2882870-599

2883829-599

2882870-520

2883829-520

SUNSET

LIGHTENING

RED METALLIC

POLARIS
PURSUIT CAMO 2882870-587 2883829-587



2882870-726 2883829-726 ICY WHITE

PEARL

2882870-911

PEARL

WHITE

BURGUNDY

METALLIC

2882870-566

2882870-629



**REOUIRED POLARIS PULSE INSTALLATION ITEMS** 

POLARIS.COM/ShopRANGER

P. 80





## 8-VENT HEATER &



- Easily control the climate inside your cab in any season
- Helps defrost windshields and keeps you
- · Heat and fan dash-mounted controls
- Manual vents
- » 2882753 XP 1000 ONLY
- XP 1000 '18-24, CREW XP 1000 '19-24 » 2884066 1000 ONLY
- CREW 1000 '20-24, 1000 '20-24
- » CREW HEATER ADAPTER KIT 1000 ONLY 2884163

CREW 1000 '20-24



## **WINDSHIELD WIPER**

& WASHER SYSTEM TOP SELLER

XP 1000 '18-24, CREW XP 1000 '19-24,

CREW 1000 '20-24, 1000 '20-24, XP KINETIC '23-24 POLY WINDSHIELDS REQUIRE MOUNT KIT (2207624), SOLD SEPARATELY

#### HARD COAT POLY WINDSHIELD WIPER & **WASHER SYSTEM MOUNTING BRACKET**

» 2207624

XP 1000 '17-24, CREW XP 1000 '18-24, CREW 1000 '20-24, 1000 '20-24, XP KINETIC '23-24 REQUIRED TO USE WIPER ON POLY WINDSHIELDS (2883266 OR 2883300)



UNDER SEAT DRY STORAGE XP 1000 ONLY

XP 1000 '18-24, CREW XP 1000 '19-24, XP KINETIC '23-24

WILL NOT WORK WITH SUBWOOFER 2882890 & 2884233

#### FLOOR MATS - 3 SEAT

» 2882780 XP 1000 ONLY

XP 1000 '18-24, CREW XP 1000 '19-24 , XP KINETIC '23-24 CREW: FITS FRONT SEATS ONLY

» 2884247 1000 ONLY

CREW 1000 '20-24, 1000 '20-24 CREW: FITS FRONT SEATS ONLY

#### NOISE REDUCTION SYSTEM

- · Designed to attach to the rear closure panel of your RANGER cab
- The sound absorbing material reduces unwanted noise for a quieter cab
- » 2883489

XP 1000 '18-24, CREW XP 1000 '19-24, 1000 '20-24, CREW 1000 '20-24, XP KINETIC '23-24



#### **FULL-SIZE SEATSAVER® -**SPLIT BENCH SEAT XP 1000 ONLY · Covers the back and bottom of seat

- Designed to fit snug and stay wrinkle free, so it won't slip, slide, or bunch up
- · Machine washable for easy cleaning

#### ■ » CARHARTT° GRAVEL • 2890291-458

XP 1000 '18-21, CREW XP 1000 '19-21, XP KINETIC '23-24



NO REAR SEAT COVERS AVAILABLE

SEAT CONFIGURATION



#### **REMOTE GARAGE DOOR OPENER BY HOMELINK®**

- · Control up to two garage doors

XP 1000 '18-24, CREW XP 1000 '19-24, CREW 1000 '20-24, 1000 '20-24, XP KINETIC '23-24



#### **12V IN-BED POWER HARNESS EXTENSION\***

- Required for Installation of 12V Cargo Bed Power Kit (2889673)
- » 2890068

CREW XP 1000 '18-24, CREW 1000 '20-24



#### LARGE REAR VIEW MIRROR TOP SELLER

» 2879969

XP 1000 '17-24, CREW XP 1000 '18-24, CREW 1000 '20-24, 1000 '20-24, XP KINETIC '23-24



#### IN-CAB HEATER AND DEFROST KIT

- Easily control the climate inside your cab in any season
- · Helps defrost windshields and keep you warm or cool
- · Three different fan speeds
- · Heat and fan dash-mounted controls
- Manual vents
- » 2889449 XP KINETIC '23-24

REOUIRES HIGH VOLTAGE BUSBAR (2889667), SOLD SEPARATELY



#### **UPPER SWITCH PANEL\***

- · Add up to 4 additional electrical accessory switches
- · Convenient roof-mounted overhead panel
- Includes mounting hardware
- » 2889674

XP 1000 '18-24, CREW XP 1000 '18-24, 1000 '20-24, CREW 1000 '20-24 REQUIRES UPPER SWITCH PANEL LIGHT BAR HARNESS (2889675), SOLD SEPARATELY



#### **WIDE ANGLE REAR VIEW MIRROR**

- Large 2.5" × 14" adjustable convex mirrored surface gives you a full-spectrum view

XP 1000 '17-24, CREW XP 1000 '18-24, CREW 1000 '20-24, 1000 '20-24, XP KINETIC '23-24



#### 12V CARGO BED POWER KIT\*

- Additional power for your tools or accessories
- Requires 12V In-Bed Power Harness Extension (2890068), sold separately
- » 2889673

XP 1000 '18-24, CREW XP 1000 '18-24, 1000 '20-24, CREW 1000 '20-24 REQUIRES 12V IN-BED POWER HARNESS EXTENSION



#### **SIDE VIEW MIRRORS**

- Mounts on any RANGER vehicle that is equipped with doors
- Fully adjustable to accommodate riders of all sizes
- and can fold in to prevent being struck
- » DOOR MOUNTED 2889241
- » ROPS-MOUNTED (SHOWN) 2889243

XP 1000 '18-24, CREW XP 1000 '19-24, CREW 1000 '20-24, 1000 '20-24, XP KINETIC '23-24 NOT COMPATIBLE WITH TIP-OUT WINDSHIELD (2889020), DOORS

OR UNITS WITH A FORWARD GRIP HANDLE ON THE ROPS







 Injection molded visors for seamless fit to protection from the sun

XP 1000 '17-24. CREW XP 1000 '18-24. CREW 1000 '20-24. 1000 '20-24, XP KINETIC '23-24

HD HEAVY DUTY SERIES

NOT AVAILABLE

ADD AUTO STOP UPGRADE

2883454

SYNTHETIC ROPE REQUIRED

ADD SYNTHETIC ROPE

2879187

ADD WIRELESS REMOTE

2883455

REPLACEMENT

4,500 LB.

2882711

High-Mounted 2889272

#### **UPGRADE** YOUR CONTROLS

XP 1000/CREW XP 1000 '19-24

NON EPS RANGER 1000 REQUIRES FRONT BUMPER

1000/CREW 1000 '20-24

**XP KINETIC** '23-24

**WINCHES** 

WARRANTY

**FEATURES & BENEFITS** 

Retrieve cable 5x as fast as standard mode on other Polaris

winches. Get back to riding or complete your task quicker.

Auto Stop technology protects and extends the life of your

Lightweight, extremely strong and flexible 50 ft long rope

Operate your winch wirelessly from within 50 ft of the vehicle.

winch by automatically stopping the winch at the end of pull

RAPID ROPE RECOVERY

**AUTO STOP TECHNOLOGY** 

PREMIUM SYNTHETIC ROPE

to prevent over-spooling.

stands up to any tough job.

**WIRELESS REMOTE** 

MODEL

## **HD OR PRO HD WINCHES**

- DASH WINCH SWITCH KIT · Allows user to add a dash switch as an
- Can be used with all winches and are compatible with other control methods (wireless/wired)

» 2889050 XP 1000 '18-24, CREW XP 1000 '19-24, CREW 1000 '20-24, 1000 '20-24, XP KINETIC '23-24

#### POWER CONTROLLER

6,000 LB.

2882710

· Control your winch and ploy hydraulics directly from the shift knob

» 2883247

XP 1000 '18-24, CREW XP 1000 '19-24, CREW 1000 '20-24, 1000 '20-24, XP KINETIC '23-24 REQUIRES WINCH ADAPTER (2884159). FOR LIFTING DEVICE

## WIRED REMOTE CONTROL

PRO HEAVY DUTY SERIES

- Must order remote handle and socket together
- » REMOTE HANDLE 4013466
- » SOCKET 4017102

#### SYNTHETIC ROPE

**PARTS** 

» 4,500 LB. • 2879187 » 6,000 LB. • 2879188

# CAB COMFORT & CONVENIENCE

RANGER 1000 / XP 1000 / XP KINETIC

#### **WORK BEACON LED LIGHT**

- 50 ft. of illumination 360° around your vehicle • Ideal for plowing, hunting and nighttime utility work
- Break-away construction protects the light in areas
- Mounted to the vehicle on the rear of the ROPS
- Easily hinge the light up during use and hinge it
- Add LED Headlights for more light
- » 2883265

XP 1000 '18-24, CREW XP 1000 '19-24, CREW 1000 '20-24, 1000 '20-24, XP KINETIC '23-24 REQUIRES LIGHT BAR HARNESS/EXTENSION (2883230 AND 2883854), EACH SOLD SEPARATELY



#### LED HEADLIGHTS XP 1000 ONLY

- LED Headlights offer improved brightness and illumination
- vs stock halogen lights • Designed with styling specific to RANGER
- » 2889072

XP 1000 '18-24, CREW XP 1000 '19-24, XP KINETIC '23-24









#### **MULTI-FUNCTION CAB LIGHT**

- LED dome light provides white, red, green and blue lighting options
- · Battery-operated. Recharges
- Can be removed to use as a flashlight in and around your vehicle

XP 1000 '18-24, CREW XP 1000 '19-24, CREW 1000 '20-24, 1000 '20-24, XP KINETIC '23-24 REQUIRES POLARIS PULSE ROOF 6 (2882904), SOLD SEPARATELY

## PULSE

- Red light is great for
- Green light is perfect for navigating in the dark
- Blue light is ideal for

» EXTENSION • 2890067

**REAR LED WORK LIGHT** 

Requires a harness

» 2889672

» 2883246

TOP SELLER HORN

• Mounts to the back of your cab to fully illuminate

XP 1000 '18-24, CREW XP 1000 '18-24, 1000 '20-24, CREW 1000 '20-24

· Automatically activated whenever the vehicle is put in reverse

XP 1000 '18-24, CREW XP 1000 '19-24, CREW 1000 '20-24, 1000 '20-24, XP KINETIC '23-24

XP 1000 '18-24, CREW XP 1000 '19-24, CREW 1000 '20-24, 1000 '20-24, XP KINETIC '23-24

**UPPER SWITCH PANEL LIGHT BAR HARNESS\*** 

XP 1000 '18-24, CREW XP 1000 '18-24, 1000 '20-24, CREW 1000 '20-24

· Required for Upper Switch Panel installation

CREW: REQUIRE HARNESS (2889675) AND HARNESS EXTENSION (2890067), EACH SOLD SEPARATELY

• Includes necessary mounting hardware

REVERSE WARNING ALERT

With Polaris PULSE it's easy to add all your electrical accessories.

**LEARN MORE** P. 80

POLARIS.COM/ShopRANGER

\*Check with your local dealer for availability.

1000 / XP 1000 / XP KINETIC

FRONT

INSTALLS DIRECTLY TO STOCK BUMPER











#### STANDARD BRUSHGUARDS TOP SELLER

- To use Front Bumper with RIDE COMMAND and Front Camera, RIDE COMMAND Bumper Adapter (2207941) is required
- » FRONT 2882531

XP 1000 '18-24, CREW XP 1000 '19-24, CREW 1000 '20-24, 1000 '20-24, XP KINETIC '23-24 FRONT BRUSHGUARD DOES NOT FIT HIGH LIFTER MODELS 1000 NON-EPS VEHICLES REQUIRE FRONT BUMPER: 2884123

» RIDE COMMAND BUMPER ADAPTER • 2207941 FOR USE ON VEHICLES WITH RIDE COMMAND AND FRONT CAMERA

## **ROCK GUARDS**

#### **ROCK GUARD WITH STEP**

- Reliable, hard-working protection for edges of vehicle
- Integrated step with boot scraper helps keep interior clean
- Mounts directly to the frame, instead of underneath, for maximum ground clearance
- Steel construction with black e-coat and durable black powder-coated finish

» TOP SELLER 3-SEAT • 2882530

XP 1000 '18-24, 1000 '20-24

» CREW • 2883398

CREW XP 1000 '19-24, CREW 1000 '20-24





#### **HD BRUSHGUARDS**

• Increased protection over stock bumper with integrated mounting locations for accessories and lights (sold separately) with a durable matte black finish

» REAR • 2884217

- · Easy installation with included mounting hardware
- · Additional 36" storage area for recovery equipment

» FRONT • 2885105

XP 1000 '18-24, CREW XP 1000 '19-24, CREW 1000 '20-24, 1000 '20-24, XP KINETIC '23-24 FRONT BRUSHGUARD DOES NOT FIT HIGH LIFTER MODELS REAR: RECOMMENDED WITH RIGID® OR PRO ARMOR POD LIGHTS FOR UPGRADED LIGHTING

#### **MUD GUARDS**

#### NEW **MUD GUARDS**

- · Attaches under the bed to protect underside of bed, engine components and under seat area of vehicle from mud build up
- Allows for easier vehicle cleaning and less debris build up



» RANGER 1000 2889639 1000 '20-24, CREW 1000 '20-24



» RANGER XP 1000 NORTHSTAR EDITION

'18-24 XP 1000 NORTHSTAR. 19-24 CREW XP 1000 NORTHSTAR



» RANGER XP 1000 2889640 '18-24 XP 1000, 19-24 CREW XP 1000

#### **HIGH-MOUNTED FRONT BRUSHGUARD**

- · Increased protection over stock bumper
- Offers a higher winch mounting position which allows for easier access when used in deep mud
- · Not compatible with Polaris Plow Systems
- » 2889271

XP 1000 '18-24. CREW XP 1000 '19-24, CREW 1000 '20-24 1000 '20-24, XP KINETIC '23-24

HIGH-MOUNTED HD 4,500 LB. WINCH (2889272), SOLD SEPARATELY, RECOMMENDED WHEN BRUSHGUARD IS INSTALLED

#### HIGH-MOUNTED HD 4,500 LB. WINCH

- Provides outstanding performance and versatile pulling power
- The elevated mounting position allows for easier access when used in deep mud
- » 2889272

XP 1000 '18-24, CREW XP 1000 '19-24, CREW 1000 '20-21, 1000 '20-24, XP KINETIC '23-24



#### FRONT BRUSHGUARD 1000 ONLY

- Increased protection over stock bumper
- · Sturdy stamped steel and tube construction
- Integrated mounting positions for plow and winch accessories
- » 2889330

CREW 1000 '20-24, 1000 '20-24

REQUIRED TO INSTALL WINCH/PLOW ON NON EPS RANGER 1000

#### **ACCESSORY BUMPER HARDWARE**

- Required when using a front camera as well as an upper front bumper or hood rack
- » 2889659

XP KINETIC '23-24



# **A-ARMS**



#### **HIGH CLEARANCE A-ARMS**

- · Valuable, reliable protection for vital front suspension components exposed to the rigors of off-road environments
- Strong, durable, lightweight polyethylene construction withstands off-road impacts to protect the A-Arms

#### » FRONT • 2889269

XP 1000 '18-24, CREW XP 1000 '19-24, CREW 1000 '20-24, 1000 '20-24, XP KINETIC '23-24

#### » REAR • 2889270

XP 1000 '18-24, CREW XP 1000 '19-24, CREW 1000 '20-24, 1000 '20-24, XP KINETIC '23-24

#### **HMW A-ARM GUARDS**

- Strong, ¼" thick, durable, lightweight HMW (high molecular weight) polyethylene construction helps protect against off-road impacts
- Molded specifically for the RANGER XP 1000 & 1000 front suspension for a sure fit and low-profile presence
- · Easy bolt-on design with mounting hardware included

#### » FRONT • 2882784


XP 1000 '18-20, CREW XP 1000 '19-20, CREW 1000 '20, 1000 '20 WILL NOT FIT ARCHED A-ARM MODELS

#### » REAR • 2882787

XP 1000 '18-24, CREW XP 1000 '19-24, CREW 1000 '20-24, 1000 '20-24, XP KINETIC '23-24

WILL NOT FIT ARCHED A-ARM MODELS





# **BUILD YOUR SOUND WITH RIDE COMMAND**

#### STEP 1 **ADD HEAD UNIT**

7" DISPLAY POWERED BY RIDE COMMAND\*

2884072

SEE P. 78 FOR MORE INFORMATION

#### STEP 2 **ADD MOUNT**

2889309

XP 1000 '22-24, CREW XP 1000 '22-24, CREW 1000 '22-24, 1000 '22-24, XP KINETIC '23-24 FOR NORTHSTAR AND ALL OTHER MODELS WITHOUT 900 WATT

XP 1000 '22-24, CREW XP 1000 '22-24, CREW 1000 '22-24, 1000 '22-24, XP KINETIC '23-24 FOR 900 WATT STATOR

2889310

#### STEP 3

#### **UPGRADE AUDIO BY ADDING VISOR OR DASH AUDIO**

OPTION 1 VISOR AUDIO

# A. OVERHEAD VISOR **SPEAKERS** 2882891

HARNESS REQUIRED

TOP SELLER 2882904

CREW MODELS REQUIRE ADDITIONAL 2883231

**B.** REAR OVERHEAD SPEAKERS

TOP SELLER 2882876 XP 1000 '18-24, CREW XP 1000 '19-24, CREW 1000 '20-24, 1000 '20-24, XP KINETIC '23-24

C. 10" MAXBOOST SUBWOOFER

2884233

XP 1000 '18-24, CREW XP 1000 '18-24, XP KINETIC '23-24 WITH 900 WATT STATOR NOT COMPATIBLE WITH UNDER SEAT DRY STORAGE

#### OPTION 2 DASH AUDIO

#### **AUDIO DASH SPEAKERS** TOP SELLER 2883956

XP 1000 '19-24, CREW XP 1000 '19-24, CREW 1000 '20-24, 1000 '20-24, XP KINETIC '23-24

**B. REAR OVERHEAD SPEAKERS** TOP SELLER 2882876

XP 1000 '18-24, CREW XP 1000 '19-24, CREW 1000 '20-24, 1000 '20-24, XP KINETIC '23-24

#### C. 10" MAXBOOST SUBWOOFER

2884233

XP 1000 '18-24, CREW XP 1000 '19-24, XP KINETIC '23-24 RANGER MODELS WITH RIDE COMMAND PACKAGE REQUIRE ADAPTER HARNESS (2883232), SOLD SEPARATELY RANGER MODELS WITHOUT RIDE COMMAND USE
MAX BOOST 10" 250 WATT SUBWOOFER (2882890), SOLD SEPARATELY NOT COMPATIBLE WITH UNDER SEAT DRY STORAGE (2882910) INSTALLED

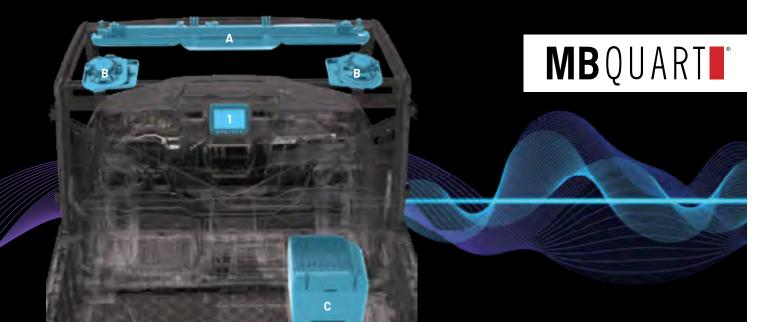
AUDIO DASH SPEAKERS INCLUDE BUILT-IN FOUR CHANNEL AMPLIFIER (40-WATTS) AND TWO OFF-ROAD GRADE 5.25" SPEAKERS

\*Due to ongoing supply chain issues, there may be delayed or limited availability of this product as an accessory add-on.

VISIT POLARIS.COM/SHOPRANGER FOR FITMENT FOR YOUR SPECIFIC **MODEL & YEAR** 



**ENHANCEMENTS & UPDATES AT** POLARIS.COM/RIDECOMMAND



CHOOSE A HEAD UNIT Control all aspects of your sound system. Choose what to listen to and how loud.



RANGER 1000 / XP 1000 / XP KINETIC

**AUDIO** 

**VISOR STEREO** 

BUILD YOUR AUDIO SYSTEM

USE AS IS OR ADD ADDITIONAL SPEAKERS

PULSE Electrical System

#### 160 WATT, WATERPROOF AM/FM BLUETOOTH® AUDIO SYSTEM TOP SELLER

- All-in-one solution for giving your vehicle a performance-ready sound system
- USB input, Bluetooth® 4.0 compatible, Apple® Control, AM/FM tuner
- Built-in four channel amplifier (40-watts x 4)
- Two off-road grade 5.25" speakers with titanium dome tweeters and polypropylene cones
- » 2882750

XP 1000 '18-24, CREW XP 1000 '19-24, CREW 1000 '20-24, 1000 '20-24, XP KINETIC '23-24

COMES WITH OVERHEAD VISOR SPEAKERS (AT RIGHT)
USE AS IS OR ADD ADDITIONAL SPEAKERS



# 300 WATT AM/FM, BLUETOOTH® AUDIO VISOR WITH FOUR 6.5" WATERPROOF SPEAKERS

- One-step solution for off-road audio
- USB input, Bluetooth® 4.0 compatible, Apple® Control, AM/FM tuner
- 300-Watt four channel amplifier (75 watts x 4)
- Four 6.5" coaxial speakers with titanium dome tweeters and polypropylene cones
- Audio outputs to drive additional speakers
- Four Accessory knocks outs
- » 2882888

XP 1000 18-24, CREW XP 1000 19-24, CREW 1000 '20-24, 1000 '20-24, XP KINETIC '23-24 NOT COMPATIBLE WITH 7" DISPLAY POWERED BY RIDE COMMAND

#### 2 ADD SPEAKERS - MIX AND MATCH

Your RANGER is ready for work, but is it ready to entertain? From a simple two-speaker setup to a complete system - add speakers to BUILD IT YOUR WAY.



STANDARD WITH VISOR STEREO

# 300 WATT OVERHEAD AUDIO VISOR SPEAKERS

- Built-in 300-Watt amplifier (75-watt x 4 channels)
- Four 6.5" speakers located in the overhead
- Waterproof system for reliable power and sound quality
- » 2882891

XP 1000 '18-24, CREW XP 1000 '19-24, CREW 1000 '20-24, 1000 '20-24, XP KINETIC '23-24



#### REAR OVERHEAD SPEAKERS TOP SELLER

- Two 6.5" rear roof mounted speakers with titanium dome tweeters and polypropylene cones
- Easy install
- Waterproof system for reliable power and sound quality
- » 2882876

XP 1000 '18-24, CREW XP 1000 '19-24, CREW 1000 '20-24, 1000 '20-24, XP KINETIC '23-24

# C SUBWOOFER

# MAX BOOST 10" 250 WATT SUBWOOFER PRODUCT

- Built-in 250-watt amplifier powering 10" waterproof subwoofer
- Fits RANGER XP 1000 with flip-up passenger seat
- » 2882890

XP 1000 '18-24, CREW XP 1000 '19-24, XP KINETIC '23-24

NOT COMPATIBLE WITH 7" DISPLAY POWERED BY RIDE COMMAND

NOT COMPATIBLE WITH UNDER SEAT DRY STORAGE
(2882910) INSTALLED

#### **3** MAKE IT WORK

REQUIRED WITH VISOR STEREO

#### POLARIS PULSE ROOF 6 TOP SELLER

- Required with Visor Stereo (2882888)
- Required to add Visor Speakers (2882891)
- » 2882904

XP 1000 '18-24, CREW XP 1000 '19-24, CREW 1000 '20-24, 1000 '20-24, XP KINETIC '23-24

CREW MODELS

#### **CREW EXTENSION**

- Required for all Crew models where Polaris PULSE Roof 6 (2882904) is required
- » 2883231

CREW XP 1000 '19-24, CREW 1000 '20-24

ADDITIONAL OPTIONS

#### GEOFENCING KIT 1000 ONLY

- Keep vehicle operators safe by quickly setting and controlling ride boundaries such as speed limits within and outside the geofenced area
- Ensure operators are riding at the appropriate speed for their experience and terrain by setting a max speed from your RIDE COMMAND app
- Activate passcode protection and to have full control of who and when the vehicle is being operated
- Patented technology
- » 2884779

CREW 1000 '20-24, 1000 '20-24


# RANGER 1000 / XP 1000 / XP KINETIC

# **STORAGE**



#### BRING IT ALL. BRING IT ON.

From opposite sides of the globe, some of the most capable machines in the off-road world meet a trusted outdoor adventure brand to deliver industry-exclusive, purpose-built roof racks, bed racks and attachments that help RANGER riders get the job done.



## **PICK YOUR RACK**



#### **REAR BED RACK / ROOF RACK, SMALL**

- · Install either in the bed or on the roof of the vehicle (mounts sold separately)
- A durable backbone ensures a secure vehicle attachment
- An innovative attachment system allows for easy accessory install
- 75 lb weight capacity per rack

XP 1000 '18-24, 1000 '20-24, XP KINETIC '23-24



#### **ROOF RACK, LARGE**

- Install on the roof of the vehicle (mount sold separately)
- A durable backbone ensures a secure vehicle attachment
- An innovative attachment system allows for easy accessory install
- 150 lb weight capacity
- » 2889237

CREW XP 1000 '19-24, CREW 1000 '20-24

# **PICK YOUR MOUNT**



#### **REAR BED RACK MOUNT**

XP 1000 '18-24, 1000 '20-24, CREW XP 1000 '19-24, CREW 1000 '20-24, XP KINETIC '23-24



#### **ROOF RACK MOUNT**

» 3-SEAT • 2889233 XP 1000 '18-24, 1000 '20-24 XP KINETIC '23-24


» CREW • 2889234

CREW XP 1000 '19-24, CREW 1000 '20-24



#### **MAXIMIZE YOUR RIDE**

For decades, Rhino-Rack® has built some of the world's highest quality racks, accessories and mounts for the widest variety of uses and conditions. So whether you use your machine for hard work, hunting, fishing, and more, you can bring it all — and bring it on!



#### **BUILD THE ULTIMATE UTILITY VEHICLE**

Transform your vehicle for work, play or anything in between with durable and easy-to-use roof and bed racks, load securing accessories and the latest in carrier technology.



#### **BUILT FOR THE LONG HAUL**

Rhino-Rack® designs and builds award-winning racks, accessories and mounts to endure the most extreme uses and conditions.

#### **ACCESSORIZE IT**



#### **GUN MOUNTING BRACKET**

• Mount Kolpin Stronghold Gun Boots to Rhino-Rack® systems when paired with Auto-Latch Mount (2636942), sold

#### » 2889327

XP 1000 '18-24, CREW XP 1000 '19-24, CREW 1000 '20-24, 1000 '20-24, XP KINETIC '23-24



- - Includes one set with hardware

CREW 1000 '20-24, 1000 '20-24, XP KINETIC '23-24



- Attach in multiple locations on the
- Anti-corrosive, galvanized steel for heavy duty strength
- (straps not included)
- » 2889527



#### TRACTION BOARD MOUNTS

- · Strong, durable and easy to attach
- Traction boards sold separately
- » 2889530 XP 1000 '18-24, CREW XP 1000 '19-24.

CREW 1000 '20-24, 1000 '20-24, XP KINETIC '23-24



#### **FISHING ROD HOLDER**

- Convenient, locking carrier can transport five fishing rods safely and securely on a
- · Doubles as a ski/snowboard carrier

XP 1000 '18-24, CREW XP 1000 '19-24, CREW 1000 '20-24, 1000 '20-24, XP KINETIC '23-24



XP 1000 '18-24. CREW XP 1000 '19-24.

gear into place

» 2889528

#### **CARGO CORNER BRACKETS**

- · Mount a NorthStar cooler or toolbox to the platform and save space inside the
- A unique, anti-rotation nut offers maximum security
- » 2889531

XP 1000 '18-24, CREW XP 1000 '19-24, CREW 1000 '20-24, 1000 '20-24, XP KINETIC '23-24



#### J-STYLE KAYAK HOLDER

· Transport a kayak or canoe on the roof of your vehicle

#### » 2889883

XP 1000 '18-24, CREW XP 1000 '19-24, CREW 1000 '20-24, 1000 '20-24, XP KINETIC '23-24 REQUIRES ACCESSORY BARS (2889884) SOLD SEPARATELY



• Ratchet-locking mechanism for quick

release and rubber inserts that secure

XP 1000 '18-24, CREW XP 1000 '19-24, CREW 1000 '20-24, 1000 '20-24, XP KINETIC '23-24

#### MULTI-PURPOSE TOOL HOLDER SPARE TIRE HOLDER

• Carry and protect tools, paddles and more • Transport a spare tire outside the vehicle

**200 L LUGGAGE BAG** 

XP 1000 '18-24, CREW XP 1000 '19-24,

• Carry bulky, lightweight gear in this

tear- and weather-resistant canvas bag

CREW 1000 '20-24, 1000 '20-24, XP KINETIC '23-24

- Easily mounts to the Rhino-Rack® Rear Bed Rack (2889590), sold separately
- » 2889529

» 2889881

XP 1000 '18-24, CREW XP 1000 '19-24, CREW 1000 '20-24, 1000 '20-24, XP KINETIC '23-24



#### **HIGH-LIFTING JACK MOUNT**

- Simple, quick install with durable brackets
- Rugged, non-corrosive powder-coated steel stands up to the harshest conditions
- » 2889533

XP 1000 '18-24, CREW XP 1000 '19-24, CREW 1000 '20-24, 1000 '20-24, XP KINETIC '23-24



#### **ACCESSORY BARS**

 Offers horizontal fitment to allow other accessories to be attached to the

#### » 2889884



Rhino-Rack® platforms

XP 1000 '18-24, CREW XP 1000 '19-24, CREW 1000 '20-24, 1000 '20-24, XP KINETIC '23-24

59

# **STORAGE**











Exclusive to Polaris, Lock & Ride accessories let you quickly change from one task to another with hundreds of options

With the flip of a lever, Lock & Ride plungers use outward pressure to expand for secure fit.



#### FRONT BRUSHGUARD

STORAGE RACK

- Allows extra storage space in front of your vehicle
- · Accommodates a Polaris Northstar 30 Quart Cooler or similar sized items
- · Attaches and removes easily
- Mounts to existing plow mounting points

#### » 2883971

XP 1000 '18-24, CREW XP 1000 '19-24, CREW 1000 '20-24, 1000 '20-24, XP KINETIC '23-24 NOT COMPATIBLE WITH BIG GAME OR WATERFOWL MODELS



#### CARGOMAX SYSTEM

- Comes standard with a support bar that ties the two sides together for a sturdy cargo hold
- Designed to attach to the Lock & Ride Tip-Down Headache Rack for additional support and three-sided containment

**300 LB. REAR CARGO BOX WINCH** 

• 300 lb. pull force winch that mounts to rear

Allows for easy loading of big game or other large and heavy items in the bed

CREW 1000 '20-24, 1000 '20-24, XP KINETIC '23-24 REQUIRES LOCK & RIDE HEADACHE RACK (2890233).

XP 1000 '18-24, CREW XP 1000 '19-24,

» 2889705

· Adjustable utility hooks provide more options for hanging tools, cords or gear

#### » 2882177

XP 1000 '17-24, CREW XP 1000 '18-24 CREW 1000 '20-24, 1000 '20-24, XP KINETIC '23-24

#### FRONT HOOD STORAGE RACK

- Front curve helps keep cargo in place when traveling
- Provides additional protection
- Fully integrated pivots to gain under-hood access
- Requires Bumper Adapter 2207941 when used with 7" Display powered by RIDE COMMAND

XP 1000 '18-24, CREW XP 1000 '19-24, CREW 1000 '20-24, 1000 '20-24, XP KINETIC '23-24

DOES NOT FIT WITH BUMPER 2882531

REQUIRES BUMPER ADAPTER (2207941), SOLD SEPARATELY, TO WORK WITH FRONT CAMERA



#### **国場** BED EXTENDER/DIVIDER

- Extend or divide the cargo box
- · Installs in any location in the box
- Multiple tie-down points available to secure cargo

XP 1000 '18-24, CREW XP 1000 '19-24, CREW 1000 '20-24, 1000 '20-24, XP KINETIC '23-24



#### 

- Lightweight and heavy-duty rack protects the cab of your RANGER and lets you haul even more
- » 2890233

XP 1000 '17-24, CREW XP 1000 '18-24, CREW 1000 '20-24, 1000 '20-24, XP KINETIC '23-24




#### **REAR SEAT STORAGE - CREW**

- Attaches easily to the rear of the front seat in your crew vehicle
- · Provides storage pockets for a variety of items, ensuring they're always within reach

CREW XP 1000 '18-24, CREW '20-24

## 75+ COMBINATIONS TO MAKE IT YOUR OWN

With a full line of Lock & Ride accessories, you can haul more and do more. Use the chart below to see what combinations work together.



<sup>1</sup> Storage box at front of cargo box if not used with Tip-down Headache Rack <sup>2</sup> Storage box at front of cargo box

#### 口 品版 OUICKSTRAP

- The quickest and most secure way to mount Polaris accessories
- · Sold as a pair
- » 2882187

ALL COOLERS RANGER CARGO BOXES



#### CR LOGE D-RINGS TOP SELLER

- The most versatile Lock & Ride accessory - add as many as you need to secure your cargo with bungee cords or straps
- » 2881545 ALL RANGER CARGO BOXES

#### 1.5" x 15' 5,500 LB RATCHET STRAP

- Heavy-duty webbing
- 5,500 lb. maximum load / 1,833 lb. working load
- 2 Pack
- » 2884031

#### 2" x 20' 10,000 LB **RATCHET STRAP**

- · Heavy-duty webbing
- 10,000 lb. maximum load / 3,300 lb. working load
- Floating D-Rings and Double J-Hooks
- » 2884032

· Ideal for hauling cans down long driveways

XP 1000 '18-24, CREW XP 1000 '19-24, CREW



#### NI=W **SPARE TIRE MOUNT**

• Includes one spare tire carrier

• Quick installation

Tire carrier mounts to the rear cab to keep cargo bed free and easily accessible

• Maximum tire size supported is 30"

» 2889193

XP 1000 '18-24, CREW XP 1000 '19-24, CREW 1000 '20-24, 1000 '20-24, XP KINETIC '23-24



#### 风器器 **CHAINSAW MOUNT**

• Can be secured to the outside of the bed wall so your chainsaw is within

reach at all times » 2879354

XP 1000 '17-24, CREW XP 1000 '18-24, CREW 1000 '20-24, 1000 '20-24, XP KINETIC '23-24



#### **尽** 場際 **60 GALLON BOOMLESS UTILITY SPRAYER**

XP 1000 '17-24, CREW XP 1000 '18-24, CREW 1000 '20-24, 1000 '20-24, XP KINETIC '23-24



#### **BED ESSENTIALS**



#### **RIDE & REPAIR ESSENTIALS KIT**

XP 1000 '17-24, CREW XP 1000 '18-24, CREW 1000 '20-24, 1000 '20-24, XP KINETIC '23-24



#### **FIRE EXTINGUISHER HOLDER**

• Only holds a 3.25" diameter extinguisher

• Quick release strap allows for easy use

» 2882158

XP 1000 '17-24, CREW XP 1000 '18-24, CREW 1000 '20-24, 1000 '20-24, XP KINETIC '23-24



#### **CARGO BED MAT**

 Non-slip surface to better secure loads and keep cargo bed clean

» 2882751

XP 1000 '18-24, CREW XP 1000 '19-24, CREW 1000 '20-24, 1000 '20-24, XP KINETIC '23-24



**ELECTRONIC CARGO BOX LIFT** 

» 2884141

XP 1000 '18-24, CREW XP 1000 '19-24, CREW 1000 '20-24, 1000 '20-24, XP KINETIC '23-24

**TASK-SPECIFIC TOOLS** 

· Attach on the inside or outside of the cargo bed

XP 1000 '17-24, CREW XP 1000 '18-24, CREW 1000 '20-24, 1000 '20-24, XP KINETIC '23-24

- Enough room to store all the tools you need to get the job done
- Internal organizational dividers keep gear from rolling around
- Easily detaches from vehicle

» 2883279

1000 '20-24, XP KINETIC '23-24

#### **ORGANIZE & PROTECT**

#### **国場談** STORAGE BOX

TOOL RACK

XP 1000 '17-24, CREW XP 1000 '18-24, CREW 1000 '20-24,

#### **TOW & HAUL**



TRAILER BALLS

- » 2" WITH 3/4" SHANK 2877603 » 17/8" WITH 3/4" SHANK
- 2877602



2" BALL MOUNT

» 2" RECEIVER 2875320

» 2" × 2" RECEIVER 2830522

3:1 HITCHES

- » 11/4" × 11/4" RECEIVER 2830523
- » 17/8" REPLACEMENT BALL 2830524



FRONT RECEIVER HITCH

» 2" WITH 3/4" SHANK 2884692

# DO MORE:



**COOLERS** P. 84



**HUNT** P. 86






**LIGHTING** P. 94



1000 / XP 1000 / XP KINETIC



2885078 Poly Crew Sport Roof P. 66

Rock Guard with Step - Crew P. 71

2885087 Rear Brushguard P. 71

**RANGER SP 570** 

2885096 Polaris Pro HD 4,500 lb. Winch with Rapid Rope Recovery P. 71

Front Hood Storage Rack P. 73

Kolpin Stronghold Auto-Latch Boot Mount P. 86

Kolpin Stronghold Gun Boot XL P. 86 2882036 Pro Armor 33" Combo LED Light Bar P. 95 2885077 Poly 2-Seat Sport Roof P. 66


2889187 Convex Weatherproof Rear View Mirror 70

2889243 Side View Mirrors - ROPS-Mounted P. 70

2885096 Polaris Pro HD 4,500 lb. Winch with Rapid Rope Recovery P. 71

Cargo Bed Mat P. 72

Storage Box P. 72



2885077 Poly 2-Seat Sport Roof P. 66

FARM

Convex Weatherproof Rear View Mirror P. 70

Side View Mirrors - ROPS-Mounted P. 70 2889243

2885084 Upper Front Brushguard P. 71

2885087 Rear Brushguard P. 71

Polaris HD 3,500 lb. Winch P. 71

2889538 Headache Rack P. 72

2889189 Cargo Bed Mat P. 72

Rear Panel - Glass P. 69 2879965

2889187

Windshield Wiper & Washer Kit P. 70

Convex Weatherproof Rear View Mirror P. 70

2889243 Side View Mirrors - ROPS-Mounted P. 70

Rock Guard with Step - Crew P. 71

R LOCK Bed Extender/Divider P. 72

2889791 Pro Armor 33" Combo LED Light Bar P. 95

POLARIS.COM/ShopRANGER

**RANGER SP 570** 



**EASY AND FAST INSTALLATION** 

# **DOORS**



**PREMIUM** 



**FEATURES** 



#### **POLY**

#### **CRANK WINDOW**

Has manual crank windows for airflow adjustment in the cab with a fully finished black interior and exterior panels. Has a steel tube frame with a full 360° seal to keep out dust and rain.





#### MANUAL CRANK WINDOW DOORS

- Set of 2 doors
- » FRONT 2885073
- SP 570 '22-24, CREW SP 570 '22-24 SHOWN WITH EXTERIOR DOOR ACCENT PANEL 2889389-795
- Set of 2 doors
- » REAR 2885074 CREW SP 570 '22-24 SHOWN WITH EXTERIOR DOOR ACCENT PANEL 2889390-795

## **CANVAS**

UNPRECEDENTED

**VENTILATION OPTIONS** 

#### **ZIP WINDOW**

Heavy-duty 23-oz durable protection with adjustable zipper ventilation and see-through bottom panel. Powder-coated steel rod door frames provide strength and enhance fit and finish.





#### **ZIP WINDOW DOORS**

- Set of 2 doors
- » FRONT 2885075 SP 570 '22-24, CREW SP 570 '22-24
- Set of 2 doors » REAR • 2885076 CREW SP 570 '22-24

**POLY** 

Water run-off

Liner ready

Lightweight

**POLY** 

**FEATURES** 

Polaris PULSE plug and play

SEALED

COVERAGE

#### SPORT ROOF - POLY

**RANGER SP 570** 

ROOFS

• Offers reliable protection from the sun and rain

Lightweight, durable and impact-resistant. A poly roof can take the abuse of a tight trail and still protect.

- Lightweight, durable polyethylene construction
- Simple one-time installation

» 2-SEAT • BLACK • 2885077 SP 570 '22-24

REDUCE

STANDING WATER

» CREW • BLACK • 2885078 CREW SP 570 '22-24

#### **PREMIUM ROOF LINER**

• Cut in-cab noise by 60% at idle and by

**POLARIS ENGINEERED** 

**EASY AND FAST** 

INSTALLATION

**ADVANTAGES** 

- One-piece liner attaches quickly and securely using push darts
- Adds premium comfort and quieter cab ride
- » 2-SEAT (SHOWN) 2885093 SP 570 '22-24
- » CREW 2885094

CREW SP 570 '22-24



#### **EXTERIOR DOOR ACCENT PANELS**

- Replace stock gloss black accent panels
- Painted plastic and clear-coated for UV protection
- Install easily with a single screw
- · Comes as a pair
- Compatible with Poly doors only



REAR 2889390-728

POLARIS PURSUIT CAMO 2889391-587 2889392-587

SAGEBRUSH GREEN NON-METALLIC 2889389-560

2889390-560


POLARIS BLUE NON-METALLIC 2889389-795 2889390-795

» 2879812

SP 570 '22-24, CREW SP 570 '22-24

# **以 照能 REVOLUTIONARY**

INSTALLATION



**GASKET SEAL** 



**OPTIONS** 

**POLARIS ENGINEERED** 

**ADVANTAGES** 

**MULTI-FUNCTION FEATURES** 

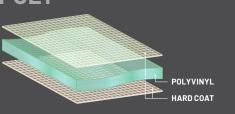
## **GLASS VS HARD COAT POLY**

WINDSHIELDS & REAR PANELS

Superior optical clarity (automotive level) Scratch-resistant Curved to fit, seals tight Cold weather / heavy duty Wiper ready Lightweight, flexible, easy to store/remove

Impact-resistant Tight seal keeps out rain and dust

30x more scratch resistant



#### **WINDSHIELDS**



#### **FULL TIP-OUT WINDSHIELD - GLASS**

- Tip-out design offers three positions: open, closed and vented
- · Gas shocks assist in easy opening and closing
- 360° gasket for reliable protection and comfort
- Scratch-resistant automotive-style curved glass
- Interior sound dampening and optimized visibility » 2885079



#### VENTED WINDSHIELD - HARD COAT POLY

- · Frameless design for maximum visibility
- Added vents for airflow on a hot day or defrosting on a cold day
- » 2883342

SP 570 '22-24, CREW SP 570 '22-24



#### FULL WINDSHIELD - POLY TOP SELLER

- Durable, optical-grade, .236"-thick polycarbonate offers outstanding rider protection and visibility
- · Windshield has minimal perimeter framework for full visibility

SP 570 '22-24, CREW SP 570 '22-24



#### **FULL GLASS WINDSHIELD - CLEAR**

- Scratch-resistant, curved laminate safety glass
- Protects against wind, rain and other hazardous debris
- UV-blocking interlayer and 360° gasket seal
- » 2885080

SP 570 '22-24, CREW SP 570 '22-24



### FULL WINDSHIELD - HARD COAT POLY TOPSELLER

- Durable, optical-grade, .236"-thick polycarbonate offers outstanding rider protection and visibility
- · Windshield has minimal perimeter framework for full visibility
- » 2883319

SP 570 '22-24. CREW SP 570 '22-24



#### HALF WINDSHIELD - POLY

- Strong, durable polycarbonate half windshield delivers a combination of protection and airflow into the cab
- Half windshield offers protection from rain, sleet, spray, and off-road hazards

SP 570 '22-24, CREW SP 570 '22-24



#### **REAR PANELS**





- Durable, tempered laminate glass provides a high level of scratch resistance
- » 2879965
- SP 570 '22-24, CREW SP 570 '22-24





With a windshield and roof installed, turbulent air develops behind the cab. Add a rear panel to reduce dust intrusion from this swirl.

HI HEAVY DUTY SERIES

ΝΩΤ ΔΥΔΙΙ ΔΒΙ Ε

AUTO STOP UPGRADE

+ WIRELESS REMOTE 2889840

SYNTHETIC ROPE REQUIRED

3.500 LB.

2-SEAT

**A-ARM GUARDS** 

· Valuable, reliable protection for vital front suspension

rigors of off-road environments

withstands off-road impacts to

components exposed to the

Strong, durable, lightweight

polyethylene construction

» FRONT (SHOWN) • 2885097

SP 570 '22-24, CREW SP 570 '22-24

NOT COMPATIBLE WITH MODELS

THAT HAVE FRONT SWAY BAR

protect the A-Arms

» REAR • 2880551

& CREW MODELS 2889185

#### **UPGRADE** YOUR CONTROLS HD OR PRO HD WINCHES

CREW SP 570 '22-24

MODEL

SP 570 '22-24

#### WIRED REMOTE CONTROL

- Must order remote handle and socket together
- » REMOTE HANDLE » SOCKET
- 4013466 4014228

#### **POWER CONTROLLER**

- Control your winch and plow hydraulics
- directly from the shift knob » 2889162



#### **AUDIO** DOLER DO **JBL® DASH AUDIO KIT** • System mounts into pre-designated RIDECOMMAND locations in the vehicle dash Complete UTV audio solution gives your vehicle a performance-ready sound system 7" DISPLAY POWERED BY Includes four off-road grade, water- and dust-proof speakers, and one head unit **RIDE COMMAND\*** Head unit features AM/FM tuner, USB input and Bluetooth® compatibility for » 2884072 0 0 wireless streaming » 2885081

# **CAB COMFORT & CONVENIENCE**



#### • Climate control for the cab of your off-road vehicle

- Total of four dash mounted vents with two positioned for defrosting the windshield and the other two for heating the cab
- · Simple, dash-mounted controls

**RANGER SP 570** 

• Manually operated vents for airflow control

#### » 2885082

SP 570 '22-24, CREW SP 570 '22-24 SP 570 SPORT MODELS REQUIRES FRONT PULSE BAR AND HARNESSES (2889185), SOLD SEPARATELY



#### **WINDSHIELD WIPER & WASHER KIT**

• Helps clear hazardous dirt, rain and debris from your windshield

#### » 2885083

SP 570 '22-24, CREW SP 570 '22-24 SP 570 SPORT MODELS REQUIRES FRONT PULSE BAR AND HARNESSES (2889185), SOLD SEPARATELY

#### **CAB SEAL KIT**

- · Seal out dust from your UTV cab
- · Reduces dust from getting on dash and seat

#### » 2889201

SP 570 '22-24, CREW SP 570 '22-24 (INCLUDED WITH PREMIUM DOORS)

#### **HORN KIT**

- · Adds a warning horn to console area of vehicle
- » 2889160

SP 570 '22-24. CREW SP 570 '22-24 SP 570 NON-PREMIUM AND NON-NORTHSTAR MODELS REQUIRE FRONT PULSE BAR AND HARNESSES 2889185

#### **SPEEDKEY**

» 2879988

SP 570 '22-24, CREW SP 570 '22-24



#### **CONVEX WEATHERPROOF REAR VIEW MIRROR**

- · Convex design for a broader view of traffic
- Durable, weatherproof construction
- Mount the bolts into your choice of pre-designated mounting locations
- · Compatible with roof, windshield, and

SP 570 '22-24, CREW SP 570 '22-24



#### **SUN VISOR**

- · Injection molded visor that flips down to reduce sun glare in early morning or at dusk
- Can be mounted on passenger or drivers side
- » 2890571

SP 570 '22-24, CREW SP 570 '22-24

# **SP 570 SEAT COVERS - BLACK**

- Strong, durable Carhartt® seat covers for both the seat bottom and backrest
- Designed to fit snug and stay wrinkle
- free, so it won't slip, slide, or bunch up
- Machine washable for easy cleaning
- » 2889879-458

SP 570 '22-24, CREW SP 570 '22-24


#### FRONT PULSE BAR AND HARNESS

- · This kit is needed to install any electrical accessories to a base vehicle
- » 2-SEAT 2889185 SP 570 '22-24, CREW SP 570 '22-24
- » CREW 2889568 CREW SP 570 '22-24

# SIDE VIEW MIRRORS

SP 570 '22-24

- » DOOR MOUNTED 2889241
- » ROPS-MOUNTED (SHOWN) 2889243







#### FLOOR MATS - FRONT

- · Protects floors from dirt and wear
- · Textured, non-slip surface
- » 2889186

SP 570 '22-24. CREW SP 570 '22-24

#### DOME LIGHT

- LED Dome light provides optimal visibility in the cab
- · Easy to install
- » 2889159

SP 570 '22-24, CREW SP 570 '22-24 SP 570 NON-PREMIUM AND NON-NORTHSTAR MODELS REQUIRE FRONT PULSE BAR AND HARNESSES 2889185

#### **ELECTRONIC POWER STEERING KIT\*\***

- Smoothest, most powerful electronic power steering available for your Polaris RANGER
- · Variable assist for easier steering at lower speeds
- · Greater responsiveness at higher speeds
- » 2889464
- SP 570 '22-24. CREW SP 570 '22-24

- · Front PULSE Bar and Harness required, sold separately
- » EPS HARNESS KIT 2890069

## \*Due to ongoing supply chain issues, there may be delayed or limited availability of this product as an accessory add-on

# POLARIS.COM/ShopRANGER

71

**MORE INFORMATION** P. 78

**REAR BRUSHGUARD** 

powder-coat finish

» 2885087

protection of vehicle

· Made from tubular steel and provides

additional protection for taillights

• Durable, scratch-resistant, black

· Reliably enhances back-end

SP 570 '22-24. CREW SP 570 '22-24



**UPPER FRONT BRUSHGUARD** 

· Made from tubular steel and provides

Attaches to stock front bumper

SP 570 '22-24. CREW SP 570 '22-24

USES SAME MOUNTING LOCATIONS

REQUIRES PREMIUM WELD-BUMPER

(1026432-458), SOLD SEPARATELY

FITS PREMIUM MODELS ONLY

• Durable, scratch-resistant, black

NOT COMPATIBLE WITH HOOD RACK (2885088)

**WINCHES** 

**FEATURES & BENEFITS** 

Retrieve cable 5x as fast as standard mode on

Auto Stop technology protects and extends the

life of your winch by automatically stopping the

other Polaris winches. Get back to riding or

**AUTO STOP TECHNOLOGY** 

RAPID ROPE RECOVERY

complete your task quicker.

**WIRELESS REMOTE** 

Operate your winch wirelessly

from within 50 ft of the vehicle

and headlights

» 2885084

powder-coat finish

additional protection for front fenders

PROTECTION





WIRELESS STANDARD, WIRED OPTION

PRO HEAVY DUTY SERIES



2885096



SP 570 '22-24

**ROCK GUARD WITH STEP** 

Reliable, hard-working protection

· Mounts directly to the frame,

instead of underneath, for maximum ground clearance

» 2-SEAT (SHOWN) • 2889180

for edges of vehicle

SP 570 '22-24

» CREW • 2889181

CREW SP 570 '22-24

2885095



- Attach on the inside or outside of the cargo bed
- » 2881533

SP 570 '22-24, CREW SP 570 '22-24

TOOL RACK



#### **300 LB. REAR CARGO BOX WINCH**

- 300 lb. pull force winch that mounts to rear
- Allows for easy loading of big game or other large and heavy items in the bed
- » 2890134

SP 570 '22-24, CREW SP 570 '22-24 REQUIRES HEADACHE RACK (2889538), SOLD SEPARATELY



#### LOCK D-RINGS TOP SELLER

- The most versatile Lock & Ride accessory: add as many as you need to secure your cargo with bungee cords or straps
- » 2881545

SP 570 '22-24, CREW SP 570 '22-24



#### FRONT HOOD STORAGE RACK

- · Increases load-carrying capacity and protects against brush and debris
- Steel construction with a durable powder-coated finish
- Lock & Ride functions for easy install, on and off maneuvering of the basket, and under-hood access
- Weight Capacity: 100 lbs.
- » 2885088

SP 570 '22-24, CREW SP 570 '22-24 NOT COMPATIBLE WITH UPPER BRUSH GUARD (2885084) AS IT USES SAME MOUNTING POINTS



**RIDE & REPAIR ESSENTIALS KIT** 

» 2881207

SP 570 '22-24, CREW SP 570 '22-24



TRASH CAN HAULER

- Receiver mounted trash can hauler that allows slow speed towing of 2 trash cans
- Ideal for hauling cans down long driveways
- » 2889876

SP 570 '22-24, CREW SP 570 '22-24



CHAINSAW MOUNT

» 2879354

SP 570 '22-24, CREW SP 570 '22-24



#### **FIRE EXTINGUISHER HOLDER**

- Quick-release strap allows for easy access
- » 2882158



SP 570 '22-24, CREW SP 570 '22-24

### **STRAPS**

#### 1.5" x 15' 5.500 LB. RATCHET STRAP

- · Heavy-duty webbing
- 2 pack
- » 2884031



#### **国場談** QUICKSTRAP

- The quickest and most secure way to mount Polaris accessories
- Sold as a pair
- » 2882187

ALL COOLERS, RANGER CARGO BOXES



2" x 20' 10,000 LB. RATCHET STRAP

- Heavy-duty webbing
- » 2884032



### DO MORE:



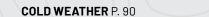
**COOLERS** P. 84



**HUNT** P. 86









#### 图 BED EXTENDER/DIVIDER

- Increase your cargo capacity and UTV storage
- Extend the cargo bed or divide cargo within the bed Lock & Ride technology for easy install without tools
- Made from durable steel and powder-coated finish
- SP 570 '22-24, CREW SP 570 '22-24

NEW

» 2889193

**SPARE TIRE MOUNT** 

• Quick installation

· Includes one spare tire carrier

• Tire carrier mounts to the rear cab to keep

cargo bed free and easily accessible

• Maximum tire size supported is 30"

SP 570 '22-24, CREW SP 570 '22-24

» 2889183

**RANGER SP 570** 

**STORAGE** 



RIDE LOCK

expand for a secure fit.

STORAGE BOX

· Easily detaches from vehicle

SP 570 '22-24, CREW SP 570 '22-24

rolling around

» 2889199

• Provides enough room to store all the tools you need to get the job done

• Internal organizational dividers keep gear from

Exclusive and available on all Polaris vehicles, Lock & Ride accessories let you quickly change from one task to another with hundreds of options. With the flip of a lever, Lock & Ride plungers use outward pressure to

**HEADACHE RACK** 

SP 570 '22-24, CREW SP 570 '22-24

• Provides extreme cargo versatility to your UTV

· Strong steel tube construction for maximum durability

#### **CARGO BED MAT**

- Protects cargo box, reduces drivetrain noise, and keeps cargo more secure with non-slip design
- Thick (3.18 mm) rubber mat construction
- » 2889189

SP 570 '22-24, CREW SP 570 '22-24

POLARIS.COM/ShopRANGER

**LIGHTING** P. 94

73

### **ROOFS**



#### SPORT ROOF

- Lightweight, rugged polyethylene construction
- Offers protection from sun and rain
- Does not work with Full Doors
- » TOP SELLER 3-SEAT 2877946 570 FULL SIZE '17-21

**WINDSHIELDS** 

» CREW • 2878755 CREW 570 FULL SIZE '17-24



#### **BIMINI SOFT TOP**

- Tight-fitting canvas soft top with easy
- · Lightweight 600 denier, solution-dyed polyester construction
- » 2876963-067 570 FULL SIZE '17-24

### **ROOF/REAR PANEL**



#### **CANVAS ROOF/REAR PANEL**

- · Constructed from premium, mold-resistant polyester with UV stabilizers
- · Durable, heat-sealed vinyl window for crack resistance
- » 2883471

570 FULL SIZE '17-24

### **REAR PANEL**



#### POLY WINDSHIELD

- Optical-grade, .236"-thick polycarbonate for outstanding protection and visibility
- » HARD COAT POLY 2879489 CREW 570 FULL SIZE '18-24, 570 FULL SIZE '17-24
- » TOP SELLER POLY 2876958
- CREW 570 FULL SIZE '18-24, 570 FULL SIZE '17-24



#### はい HALF WINDSHIELD

- Durable, optical-grade, .177"-thick polycarbonate for impact-resistance
- · Half-height design delivers improved airflow for hot/dusty conditions
- Retains sporty, rugged look

CREW 570 FULL SIZE '18-24, 570 FULL SIZE '17-24

#### **POLY REAR PANEL**

- Constructed from thick, impact resistant polycarbonate
- · Delivers protection from the elements and
- · Scratch-resistant for years of clear vision
- Contoured design eliminates perimeter framework for full rearward visibility
- » 2878165

CREW 570 FULL SIZE '18-24, 570 FULL SIZE '17-24

#### **DOORS**



### **CANVAS DOORS**

- · Constructed from premium, mold-resistant polyester with
- Durable, heat-sealed vinyl window for crack resistance
- Zip-down windows for adjustable ventilation
- » 2876962-067

570 FULL SIZE '17-24 REQUIRES CANVAS ROOF/REAR PANEL (2883471), SOLD SEPARATELY DOES NOT FIT WITH 3-SEAT SPORT ROOF (2877946) OR BIMINI SOFT TOP (2876963-067)

#### **PROTECTION**



#### HORN

» 2875048 570 FULL SIZE '17-24

#### **REVERSE BEEPER**

» 2880631

CREW 570-4 '15-21, 570 '15-21, 500 '17-24

### **BRUSHGUARDS**

- Provides front impact resistance and headlight protection
- Durable, scratch-resistant black powder-coated finish
- Can be used with accessory winch or plow system
- Does not interfere with rear cargo drop gate » FRONT • 2881662
- » REAR 2881661

CREW 570 FULL SIZE '18-24, 570 FULL SIZE '17-24

#### **WINCHES**





#### WARRANTY

**3-SEAT MODELS** 

2881684 **CREW MODELS** 

#### **UPGRADE YOUR HD WINCH**

WITH THESE ACCESSORIES

**CREW 570 FULL-SIZE** '16-24

#### **WIRELESS REMOTE**

- Up to 50 ft. range with LED indicator
- Direct plug and play operation
- » 2879316 WORKS WITH 2881669

#### SYNTHETIC ROPE

- » 3,500 LB. 2878888
  - » 4,500 LB. 2879187

#### STEEL CABLE

» 3,500 LB.



#### **AUTO STOP UPGRADE**

- · Billeted aluminum
- · Replaces stock fairlead » 2881693 WORKS WITH 2881669

### SYNTHETIC ROPE REQUIRED

### **UPGRADE YOUR CONTROLS**

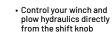
HD OR PRO HD WINCHES

#### **WIRED REMOTE** CONTROL

2881669

- Must order remote handle and socket together
- » REMOTE HANDLE 4013466
- » SOCKET

#### **POWER** CONTROLLER





EV '11-24, CREW 570-4 '14-21, 570 FULL SIZE '17-24, 570 '14-21, 500 '11-24


### DO MORE:













**ADD STORAGE TO YOUR RANGER 570** P. 72

POLARIS.COM/ShopRANGER

**COOLERS** P. 84

**HUNT** P. 86

**COLD WEATHER** P. 90

75







- .25" clear poly carbonate
- Mounts with Lock & Ride
- » 2889854 150 EFI '18-24



#### HALF WINDSHIELD - POLY

- 13" tall to provide protection and allow airflow
- .25" clear poly carbonate • Mounts with Lock & Ride
- » 2889855 150 EFI '18-24



#### **REAR PANEL - POLY**

- .25" clear poly carbonate
- Mounts with Lock & Ride
- » 2889856
- 150 EFI '18-24



#### FRONT & REAR BRUSHGUARD SET

- Durable, e-coated steel construction
- Front and rear brushguard included
- » 2883287

150 EFI '18-24



#### **SPORT ROOF - POLY**

- Stay protected from rain, snow and sun
- Easily installs
- » 2883289 150 EFI '18-24



### PRO ARMOR WHEEL & TIRE KIT: YOUTH CRAWLER & BUCKLE

» 2885154 150 EFI '18-24

150 EFI '18-24

YOUTH BUCKLE WHEEL

» FRONT • 12" × 7" • 1524114

» REAR • 12" × 8" • 1524115

POLARIS.COM/ShopRANGER

YOUTH CRAWLER TIRE

150 EFI '18-24

• Premium durability to ride longer

• Increased ground clearance and performance

**MAINTENANCE** 







P#LARIS







LEARN MORE AND DOWNLOAD AT RIDECOMMAND.POLARIS.COM

RIDECOMMAND+

THE LATEST IN INDUSTRY-LEADING CONNECTED VEHICLE TECHNOLOGY

Vehicle location and health in the palm of your hand.

Over the air updates with new feature releases.

RIDE TRACKING+

& GROUP RIDE+



### **PCLARIS** RIDECOMMAND

#### **PLAN YOUR RIDE**

Plan an epic ride with stops along the way, customize and adjust your path to maximize your route or follow turn-by-turn directions. You can even share your planned route with friends.

#### **FOLLOW THE GROUP**

With patented Group Ride technology, you can ride at your own speed and keep fellow riders in sight on your map screen, even if you get split up. Because rides are meant to be shared.

#### **WORK SMARTER**

Plow Mode automatically raises and lowers the plow depending on the gear you're in, so that you can get your work done guicker.

#### **DISCOVER NEW TRAILS**

With over 1,000,000 miles of trails available offline, you'll have the confidence to explore further, whether you have cellular coverage or not.

#### AVAILABLE ON RIDE COMMAND MODELS & AS AN ACCESSORY

#### 7" DISPLAY POWERED BY RIDE COMMAND\*

Bright, 7" touchscreen visible in all conditions **Camera Integration** 

Navigate with full view of your surroundings. Use the integrated rear camera to see others behind you while riding.

#### Personalized Audio Experience

Seamlessly pair your display via Bluetooth® to wirelessly stream music and stay connected with

Plow Mode

Configurable Gauges

relevant screens for you.

Make snow removal easy with Polaris Plow Mode. The plow is automatically lowered when shifting into low and automatically raised when shifting into reverse. Back drag mode allows for pulling snow away from buildings. Included on XP 1000 '18-20 and CREW XP 1000 '19-20 models.

Customize your ride experience with elevation,

travel direction, fuel level and more to create

XP 1000 '19-24, CREW XP 1000 '19-24, CREW 1000 '20-24, 1000 '20-24

SPEAKERS NOT INCLUDED, MUST CHOOSE AUDIO PACKAGE FOR AUDIO OUTPUT

» **N=W=** 2890898

XD 1500 '24, CREW XD 1500 '24, XP KINETIC '23-24 SPEAKERS NOT INCLUDED, MUST CHOOSE AUDIO PACKAGE FOR AUDIO OUTPUT

#### 7" DISPLAY MOUNT KIT

- Necessary mount for your 7" Display Powered by RIDE COMMAND
- Seamless fit and finish
- · Includes necessary wiring harness and reverse camera kits

» **= N = 1/=** 2889766 XD 1500 '24, CREW XD 1500 '24

» 2889309

XP 1000 '22-24, CREW XP 1000 '22-24, FOR NORTHSTAR AND ALL OTHER MODELS WITHOUT 900 WATT » 2889310

XP 1000 '22-24, CREW XP 1000 '22-24, CREW 1000 '22-24, 1000 '22-24, XP KINETIC '23-24 FOR 900 WATT STATOR

» 2889163

#### **CAMERA KITS**

» FRONT • 2889662

XP KINETIC '23-24, SEE FULL DETAILS ON P. 39

» **IN 1/1** FRONT • 2890856 XD 1500 '24, CREW XD 1500 '24

» **III** REAR • 2890858 XD 1500 '24, CREW XD 1500 '24

#### **AVAILABLE ON SELECT 2023 MODELS**

LOCATION

#### RIDE COMMAND+ CONNECTED VEHICLE

NEW

» PLUG-IN • 2890039 XD 1500 '24, CREW XD 1500 '24 STANDARD ON NORTHSTAR

» PLUG-IN • 2890038

LOCATION

XP 1000 '23-24, CREW XP 1000 '23-24. CREW 1000 '23-24, 1000 '23-24, SP 570 '23-24, CREW SP 570 '23-24

» INSTALL KIT • 2889796

NEW

**VEHICLE** 

XD 1500 '24, CREW XD 1500 '24 REQUIRED IN ADDITION TO 2890039 STANDARD ON NORTHSTAR

» INSTALL KIT • 2889602 XP 1000 '23-24, CREW XP 1000 '23-24, CREW 1000 '23-24, 1000 '23-24 REQUIRED IN ADDITION TO 2890038

ISSUE

**DIAGNOSTICS** 

» INSTALL KIT • 2889873 SP 570 '23-24, CREW SP 570 '23-24 REQUIRED IN ADDITION TO 2890038

### TRAIL TECH



LEARN MORE AT TRAILTECH.NET

#### **VOYAGER PRO KIT, UTV**

Bright, 4" touchscreen visible in all conditions

Compatible with RIDE COMMAND

Pre-Loaded Base Maps

The map screen is enabled with base maps, topography lines, hill shading and select trails. Record or load GPS trails/riding areas and

Bluetooth® Enabled

**Buddy Tracking** 

type of vehicle they are riding.

connected at the same time

Bluetooth® enabled for intercom, phone and media controls. Play songs from your phone or MicroSD card using a Bluetooth® headset, speaker or intercom. Two phones and two headsets can be

Track up to 20 group members no matter what

AVAILABLE AT YOUR LOCAL DEALER OR ONLINE AT TRAILTECH.NET

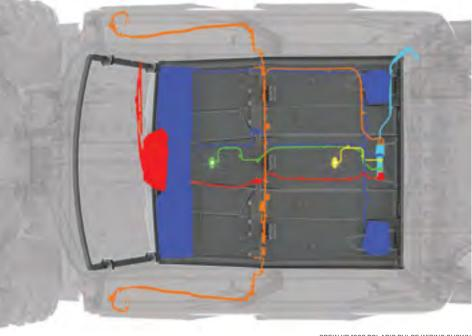
POLARIS.COM/ShopRANGER




# ADD ELECTRICAL SYSTEM ACCESSORIES IN 4 EASY STEPS

Polaris PULSE is a revolutionary way to provide additional power locations on your vehicle, and makes adding electrical accessories a snap. Electrical accessories are easier to install, with designated routing areas and plug and play connections.

ready accessories.







### STEP 1

CHOOSE A POLARIS PULSE READY ROOF	XD 1500	CREW XD 1500	1000 XP 1000 XP KINETIC	CREW 1000 XP 1000	SP 570	CREW SP 570
Premium Roof - Poly - Polaris Pursuit Camo	N	/A	2882913	N/A	N.	/A
Premium Roof - Poly - Black	N	/A	2882912	N/A	N.	/A
Sport Roof - Poly - Black	N	/A	2882911	2889223	2885077	2885078

#### STEP 2

ADD THE POLARIS PULSE ROOF 6	XD 1500	CREW XD 1500	1000 CREW XP 1000 1000 SP 570 CREW XP KINETIC XP 1000 SP 570			
Polaris PULSE Roof 6	2890262	2890441	2882904			
Polaris PULSE Wiring Harness - Crew Extension	N.	/A	N/A 2889185			

### STEP 3 ADD ACCESSORIES\*

POWER WINDOW DOORS		CREW XD 1500	1000 XP 1000 XP KINETIC	CREW 1000 XP 1000		CREW SP 570
Polaris PULSE Wiring Harness - Crew Extension	N/A		N/A	2883231	N.	/A

WINDSHIELD WIPER & WASHER SYSTEM	XD 1500	CREW XD 1500	1000 XP 1000 XP KINETIC	CREW 1000 XP 1000	SP 570	CREW SP 570
Windshield Wiper & Washer System	2889	9095	2883974		2885083	
Polaris PULSE Wiring Harness - Crew Extension	N.	/A	N/A	2883231	2889	9185

WORK LIGHT	XD 1500	CREW XD 1500	1000 XP 1000 XP KINETIC	CREW 1000 XP 1000	SP 570	CREW SP 570
Rear LED Work Light	2889771		2889672			
Polaris PULSE Wiring Harness - Crew Extension	N	N/A		2883231	288	9185

AUDIO: DASH RADIO & VISOR SPEAKERS	XD 1500	CREW XD 1500	XP 1000 XP 1000 XP KINETIC	CREW 1000 XP 1000	SP 570	CREW SP 570		
160 Watt, Waterproof AM/FM Bluetooth® Audio System	N/A		2882750		N/A			
300 Watt Overhead Audio Visor Speakers	N/A		2882891		N/A			
JBL® Dash Audio Kit	N/A		N/A		N/A		288	5081
Polaris PULSE Wiring Harness - Crew Extension	N/A		N/A 2883231		2889185			

AUDIO: VISOR AUDIO + REAR SPEAKERS	XD 1500	CREW XD 1500	1000 XP 1000 XP KINETIC	CREW 1000 XP 1000	SP 570	CREW SP 570
300 Watt AM/FM, Bluetooth® Audio Visor with Four 6.5" Waterproof Speakers	N	/A	2882	2888	N	/A
Rear Overhead Speakers	N.	/A	2882876		N/A	
JBL® Trail Pro 4200 Audio Upgrade Kit	2889763		N/A		N/A	
Polaris PULSE Wiring Harness - Crew Extension	N.	/A	N/A	2883231	N.	/A

<sup>\*</sup>Add accessories to models without 7" Display Powered by RIDE COMMAND

### STEP 4 FINISHING TOUCH

CONCEAL WIRING FOR A FINISHED, COMFORTABLE LOOK	XD 1500	CREW XD 1500	1000 XP 1000 XP KINETIC	CREW 1000 XP 1000	SP 570	CREW SP 570
Premium Roof Liner	N/A		2882914	2883457	2885093	2885094

POLARIS.COM/ShopRANGER



# **ELECTRICAL ACCESSORIES**

#### THE FOLLOWING ACCESSORIES EASILY PLUG INTO THE FACTORY INSTALLED **POLARIS PULSE UNDER THE HOOD:**

	XD 1500	1000 / XP 1000 / XP KINETIC	SP 570
Heater & Defrost System	P. 24	P. 46 / 39	P. 70
Horn	P. 24	P. 48	P. 70
Plow Controller	P. 25	P. 49	P. 71
Audio System	P. 27	P. 52	P. 70
Light Bars	P. 94	P. 94	P. 94



#### **POLARIS PULSE UNDERHOOD BUS BAR - 6 POSITION**

• If upgrading to more than three accessories attaching to the underhood PULSE location, replace 3-Position Bus Bar with the Polaris PULSE Underhood Bus Bar - 6 Position

» 2884183 1000 ONLY CREW 1000 '20-24, 1000 '20-24

#### POLARIS FRONT PULSE BAR AND HARNESS

• This kit is required to install any electrical accessories on a base RANGER SP 570

» 2889185

SP 570 '22-24

#### **POLARIS PULSE BATTERY TENDER ADAPTER**

• Connects your trickle charger to your vehicle

» 2884297

XP 1000 '18-21, CREW XP 1000 '19-24, CREW 1000 '20-24, 1000 '20-24, SP 570 '22-24, CREW SP 570 '22-24, XP KINETIC '23-24



#### **EASILY ADD LIGHTING**

With Polaris PULSE it's easy to add RIGID® and Pro Armor lighting to your RANGER. All LED Light bars listed on pages 94-95 are Polaris PULSE ready, making installation that much easier.

#### POLARIS PULSE LIGHT BAR WIRING LOCATIONS

Front Bumper Roof - Front Mounted Roof - Rear Mounted \*CREW Roof - Rear Mounted

\*Requires Extension

7.5 1000	1000770 1000770 10012110	C. 070
1LIG	HT WITH 1 SWITCH	
PULSE Light Bar Harness - Dash Switched 2889738 -OR- Overhead Switch Panel Kit 2880422 PULSE Light Bar Harness - Upper Switch Panel 2889686	TOP SELLER  Polaris PULSE Wiring Harness - 1 LED Light Bar 2883230  Upper Switch Panel Light Bar Harness** 2889675	Polaris PULSE Wiring Harness - 1LED Light Bar 2889161
2 LIG	HTS WITH 1 SWITCH	
PULSE Light Bar Harness - Dash Switched 2889738 Y-Harness 2879860 -OR- Overhead Switch Panel Kit 2880422 PULSE Light Bar Harness - Upper Switch Panel 2889686 Y-Harness 2879860	Polaris PULSE Wiring Harness – 1LED Light Bar 2883230 Y-Harness 2879860	N/A
2 LIGH	TS WITH 2 SWITCHES	
PULSE Light Bar Harness - Dash Switched (x2) 2889738 -OR- Overhead Switch Panel Kit 2880422 PULSE Light Bar Harness - Upper Switch Panel (x2) 2889686	Polaris PULSE Wiring Harness – 1 LED Light Bar (x2) 2883230	Polaris PULSE Wiring Harness - 1 LED Light Bar (x2) 2889161
EXTE	NSIONS FOR CREW	
N/A	Polaris PULSE Wiring Harness – 1LED Light Bar - Crew Extension 2883231 Upper Switch Panel	N/A

Light Bar Harness - Extension\* 2890067





#### PROSPECTOR PRO TRACK MOUNT KIT

· Install this track system mounting hardware in place of tires and wheels. Tracks sold separately.

» 2889425

XP 1000 '21-24, CREW XP 1000 '21, WITH NON-HIGH CLEARANCE A-ARMS

» 2889426

XP 1000 '21-24, CREW XP 1000 '21-24.

» 2882783 XP 1000 '18-21, CREW XP 1000 '19-21, CREW 1000 '20-21, 1000 '20-21

» 2880071

CREW 570-4 '15-21, 570 '14-21, 500 '17-24

» 2889196 SP 570 '22-24

REQUIRES PROSPECTOR PRO TRACK (2880758), SOLD SEPARATELY

#### PROSPECTOR PRO 2.0 TRACK

» 2890034

XP 1000 18-24, CREW XP 1000 18-24, CREW 1000 '20-24, 1000 '20-24

» 2889487 SP 570 '22-24, CREW SP 570 '22-24

#### PROSPECTOR PRO TRACK

» 2880758 570 '14-21 WITH EPS, CREW 570 '14-21 WITH EPS » 2880757

CREW 570-4 '14-21, 570 '14-21, 500 '17-24

If using Glacier Pro Plow System with tracks, Track Plow Extension is required (2889267)

For year-round use, Polaris recommends the use of Intake Update Kit (2880673) on any RANGER XP 1000 '17, RANGER XP 1000 CREW '14-18 with tracks installed. To keep intake system working optimally, this kit pre-filters out fine snow and dust.



#### INDUSTRY-FIRST FLEX-TRACK DESIGN

Front-mounted tracks with flexible sides and a slight inward curve allow for stable handling, a more comfortable ride and precise steering over long-distances or extended working hours.

#### HIGH-DENSITY TIRE WITH ADJUSTED SHAPE 5 BEARING HOUSING

With puncture-proof tires that reduce friction and wear, the Prospector Pro 2.0 Tracks delivers trouble-free performance.

Confidently take on bumps and obstacles with 8" high-density tracks.

#### LIGHTWEIGHT POWDER COAT STEEL FRAME

Proven geometry to improve durability and deliver capability in all conditions throughout the life of the tracks.

A lighter frame provides more flotation to stay on top of the snow and allows the tracks to easily shed the elements they encounter.

### absorbing shocks.

4 TANDEM STABILIZER

The bolt-on, tandem

a smoother ride by

mid-roller wheel provides

Outer seals and stainless steel sleeves allow stronger bearing

durability and greater reliability.

#### **6 WHEEL CAP & SEAL**

A fitted wheel cap with bladder effect eliminates water absorption due to temperature variation. Ride in snow or mud without worrying about track maintenance.

POLARIS.COM/ShopRANGER

\*\*Check with your local dealer for availability.





30, 60 & 105 QUART FEATURES

















IceLock Seal

POLARIS NORTHSTAR COOLERS CAN SURVIVE JUST ABOUT ANYTHING -FROM EXTREME HEAT TO A NASTY TUMBLE OFF A VEHICLE.



#### **105 QUART**

SAGEBRUSH GREEN • 2890707 GRAPHITE • 2883426

> ACCESSORIES WIRE BASKET • 2883648 DIVIDER (1) • 2883468 WHEELS • 2883967

> > 1 way to partition



#### **60 QUART**

SAGEBRUSH GREEN • 2890706 GRAPHITE • 2883425

> ACCESSORIES WIRE BASKET • 2882185 DIVIDERS (2) • 2882184 SEAT CUSHION • 2882179 WHEELS • 2882180



2 ways to







#### **30 OUART**

SAGEBRUSH GREEN • 2890705 GRAPHITE • 2883424

**ACCESSORIES** 

WIRE BASKET • 2882438 DIVIDER (1) • 2882186



1 way to

**20 QUART** SOFT-SIDED COOLER **15 QUART** 

SAGEBRUSH GREEN • 2890704 GRAPHITE • 2883968



GRAPHITE • 2889285



#### **BECAUSE JUST ANY COOLER WON'T CUT IT OUT THERE.**

You need something rugged and reliable. A cooler purpose built to handle the challenges of the off-roadwhile keeping your provisions on ice for days on end. Because out here, there are no ice machines, and you just left the last one in your dust. So, load it up. Lock it in. And know your NorthStar cooler is staying put-giving you a few extra days of ice time to enjoy the wild.

### ESSENTIAL ACCESSORIES SO YOUR COOLER WORKS AS HARD AS YOU DO











20 0Z • 2883393



QUICKSTRAP

### **KOLPIN RHINO GRIPS**

**IDEAL FOR CARRYING RIFLES,** SHOTGUNS, BOWS AND CROSSBOWS

#### R SHE MAX **RHINO GRIP PRO**

- » 2884107
- » REPLACEMENT RUBBER STRAPS (2) • 2884109





#### R 器能 MAX **RATCHETING RHINO GRIP**

» 2881575

**以** 粉絲 MAX **RHINO GRIP XLR** 

» 2889165

ALL RANGER MODELS (EXCEPT 150 EFI)

» REPLACEMENT RUBBER



#### **STEP 1** CHOOSE YOUR MOUNT

HUNT

KOL



and mounts. If you need to secure a firearm while riding, simply attach the auto-latch mount and choose your Gun Boot.

Polaris is proud to partner with Kolpin Outdoors, an industry leader in off-road accessories and the premier name in gun boots

STEP 2 CHOOSE YOUR BOOTS



#### KOLPIN STRONGHOLD RHINO-RACK® -**AUTO-LATCH DOUBLE BOOT MOUNT**

**OUTDOORS** 

**ESSENTIAL GEAR SINCE 1943** 

IDEAL FOR SECURE TRANSPORT OF SCOPED RIFLES AND SHOTGUNS.

**PROTECTING YOUR** 

**KOLPIN STRONGHOLD SYSTEM** 

- · Precision angle adjustable for a custom fit
- Provides a quick and secure attachment point
- » DOUBLE BOOT MOUNT 2883970
- » SINGLE BOOT MOUNT 2884106



### **GUN BOOT MOUNT**

- Bracket used to mount Kolpin Stronghold Gun Boots to Rhino-Rack® systems when paired with Auto-Latch Mount (2884106), sold separately
- » 2889327

XP 1000 '18-24, CREW XP 1000 '19-24 CREW 1000 '20-24, 1000 '20-24, XD 1500 '24, CREW XD 1500 '24

REQUIRES AUTO-LATCH MOUNT 2884106 TO MOUNT TO VEHICLE

SEE P. 56 FOR MORE RHINO-RACK® PRODUCTS



#### KOLPIN STRONGHOLD **GUN BOOT XL**

- · Lockable and TSA approved
- Includes padded, zippered internal protective liner
- 52" L x 3 ¾" W x 10 ½" H
- » 2882036

REQUIRES AUTO-LATCH MOUNT 2883970 OR 2884106 TO MOUNT TO VEHICLE

### **KOLPIN STRONGHOLD**

- 52" L x 4 ¾" W x 9 ¼" H



- » 2882426

RECUIRES AUTO-LATCH MOUNT 2883970



### RHINO GRIP XLR - DOUBLES

- » REPLACEMENT RUBBER STRAPS (2) • 2889204



All Kolpin Rhino Grips are Lock & Ride MAX / Lock & Ride compatible and come with required mounting hardware.

#### GUN RACK 6

- Adjustable to store guns at an angle or vertical (shown at angle)
- Holds six rifles or shotguns securely with soft rubber v-grips
- · Stock is secured in place with a soft molded rubber inlay along the bottom of the rack
- Rack can be adjusted into three positions based on firearm height

XP 1000 '17-24, CREW XP 1000 '18-24, CREW 570 FULL SIZE '18-24, CREW 1000 '20-24, 570 FULL SIZE '17-24, 1000 '20-24, XD 1500 '24, CREW XD 1500 '24





#### **IN-CAB GUN MOUNT**

- Mounts securely to the floor and adjusts up to 45° forward
- · Robust, molded gun butt holder at base
- Quick-release barrel straps
- Easily removable Accommodates scope-equipped rifles
- » 2883263

XP 1000 '18-24, CREW XP 1000 '19-24, CREW 1000 '20-24, 1000 '20-24, XD 1500 '24, CREW XD 1500 '24 INSTALL ON THE 2019 AND NEWER MODELS



**RANGER SP 570** P. 73

#### **POLARIS PURSUIT CAMO SxS FIELD COVER**

- Full-coverage camo print cover hides your side-by-side while in the field
- · Lightweight material protects your RANGER from inclement weather

XP 1000 '18-24, EV '11-24, 570 FULL SIZE '17-24, 570 '14-21, SP 570 '22-24, 500 '11-24, 1000 '20-24, XD 1500 '24

POLARIS.COM/ShopRANGER

### **WINCHES**

#### DEPENDABLE. TOUGH. **BUILT FOR THE OFF-ROAD.**

A Polaris Engineered winch is designed to help you get the job done right, get you on your way faster and prepare you for the unexpected.

#### **WHY POLARIS?**

Polaris Off Road vehicles are engineered with designated mounting points and wiring for seamless install of Polaris Engineered winches.



TESTED **1,200+**PULLS AT MAX LOAD



**OPERATES FULLY SUBMERGED** 



BUILT TO WITHSTAND -20° F TEMPERATURES



**MILITARY** TESTED & APPROVED

**WIRED REMOTE CONTROL** 

• Handle and socket both required

» REMOTE HANDLE • 4013466

» SOCKET • 4017102

» SOCKET • 4014228

WORKS WITH 2885095 & 2881669

WORKS WITH 2882714

#### **UPGRADE YOUR CONTROLS** DASH WINCH SWITCH KIT

- · Allows user to add a dash switch as an additional means to control winch
- Compatible with all winches and other control methods (wireless/wired)

XD 1500 '24, CREW XD 1500 '24, XP 1000 '18-24, CREW XP 1000 '19-24, CREW 1000 '20-24, 1000 '20-24, XP KINETIC '23-24

#### TOP SELLER POWER CONTROLLER

- Control winch/plow hydraulics from shift knob
- » 2883247 (SHOWN)
- XP 1000 '18-24, CREW XP 1000 '19-24, CREW 1000 '20-24, 1000 '20-24, XP KINETIC '23-24 REQUIRES WINCH ADAPTER (2884159). SOLD SEPARATELY, WHEN USING A WING FOR LIFTING DEVICE
- » 2889162
- SP 570 '22-24
- » 2879227

EV '11-24, CREW 570-4 '14-21, 570 FULL SIZE '17-24, 570 '14-21, 500 '11-24

XD 1500 '24, CREW XD 1500 '24



#### **REPLACEMENT PARTS** SYNTHETIC ROPE

» 6,000 LB.

» 4,500 LB. 2879187

### STEEL CABLE









#### **TOP-OF-THE-LINE FEATURES**

BEST FOR PLOWING, HEAVY-DUTY OUTDOOR CHORES & TRAIL RIDING



### **BUILT FOR THE OFF-ROAD**

BEST FOR THE CASUAL OFF-ROAD RIDER

HD HEAVY DUTY SERIES

#### **FEATURES & BENEFITS**

ALL POLARIS ENGINEERED WINCHES COME WITH:



RAPID ROPE RECOVERY

**AUTO STOP TECHNOLOGY** 

PREMIUM SYNTHETIC ROPE

**✓** INTEGRATED WIRING, MOUNT, PREASSEMBLED

Retrieve cable 5x as fast as standard mode on other Polaris winches. Get back to riding or complete your task quicker.

Set winch dial to N (Neutral) to manually pull the

rope out and secure the hook to your anchor point Set winch dial to L(Low) for maximum pulling power while winching your load
Set winch dial to H(High) for retrieving the rope
5x faster with Rapid Rope Recovery

Auto Stop technology protects and extends the life of your winch by

automatically stopping the winch at the

end of pull to prevent over-spooling.

While plowing, it prevents the plow

frame from bending by stopping the

winch once the plow has been lifted.

With its lightweight, yet extremely strong. design and superior flexibility, this 50 ft. long

synthetic rope is easy to handle and can

stand up to any tough job.

- HOOK WITH STRAP
- **CUT STEEL GEARS & SEALED DRIVETRAIN**
- **✓** SEALED PERMANENT MAGNET MOTOR



PRO HEAVY DUTY SERIES







#### NOT AVAILABLE

#### ADD AUTO STOP TECHNOLOGY

#### 2883454



2881693 WORKS WITH 2885095 & 2881669 SYNTHETIC ROPE REQUIRED

#### AUTO STOP UPGRADE + WIRELESS REMOTE 2890991 WORKS WITH 2889275

SYNTHETIC ROPE REQUIRED

2879187

### ADD SYNTHETIC ROPE

2878888

2881669

#### ADD WIRELESS REMOTE TOP SELLER 2883455

2882238

### WIRELESS REMOTE

570 FULL-SIZE/CREW 570 FULL-SIZE '16-24

REQUIRED CABLES: 3-SEAT MODELS: 2881684, CREW MODELS: 2880929

This convenient remote operates your Polaris winch wirelessly from within 50 ft. of the vehicle. Operate your winch safely outside your vehicle while on the job site or trails.



WORKS WITH 2882714 & 2889275

**AUTO STOP UPGRADE** + WIRELESS REMOTE 2890991 WORKS WITH 2889275

SYNTHETIC ROPE REQUIRED



MUDEL	0,000 LB.	4,500 LB.	4,500 LB.	3,500 LB.
XD 1500 '24 CREW XD 1500 '24	<b>NEW</b> 2889276		<b>NEW</b> 2889275	
XP 1000/CREW XP 1000 '18-24 1000/CREW 1000 '20-24 XP KINETIC '23-24 NON EPS RANGER 1000 REQUIRES FRONT BUMPER	10P SELLER 2882710	TOP SELLER 2882711	2882714 High-Mounted 2889272	
SP 570/CREW SP 570 '22-24 2-SEAT & CREW MODELS REQUIRE CABLES: 2889185		2885096		TOP SELLER 2885095

**BUILD A PLOW** 

/ SYSTEM

### **PLOWS**



**PLOW SYSTEM** 

#### 1000 / XP 1000 / XP KINETIC

#### HYDRAULIC CONTROL FOR **EXTREME SNOW REMOVAL**

A robust frame and tough blades, combined with a convenient hydraulic angle system, allow your Glacier Pro HD to move serious snow while you remain comfortable. Thanks to Lock & Ride technology, the Pro HD comes standard with a convenient kickstand attachment to the plow frame, giving you the easiest attachment.

Choose a Glacier Pro HD Plow System, designed to help you get the most out of your RANGER during snowy months. Select a

### **GLACIER PRO HD PLOW SYSTEM WITH**

System includes:

- Frame (2889308)
- 72" Poly Blade (2879317)
- Hydraulic Angle (2889029) Hydraulic Controller (2883247)
- Plow Markers (2872726)
- Back Drag Bar (2889329) • Plow Extensions (2889328

### **HYDRAULICS & ACCESSORIES**

XP 1000 '18-24, CREW XP 1000 '19-24, CREW 1000 '20-24,

system based on your plowing needs with premium add-ons including a hydraulic lift system or additional plow accessories.

1000 '20-24, XP KINETIC '23-24 REQUIRES LIFT METHOD: SEE WINCHES

 Hydraulic Angle (2889029) Hydraulic Controller (2883247)

System includes:

• Frame (2889308)

• 72" Poly Blade (2879317)

**GLACIER PRO HD PLOW** 

SYSTEM WITH HYDRAULICS

Plow Markers (2872726)

» 3880003

XP 1000 '18-24, CREW XP 1000 '19-24, CREW 1000 '20-24, 1000 '20-24, XP KINETIC '23-24 REQUIRES LIFT METHOD: SEE WINCHES

#### **GLACIER PRO HD PLOW SYSTEM**

System includes:

- Frame (2889308)
- 72" Steel Blade (2890334)
- » 3880004

XP 1000 '18-24, CREW XP 1000 '19-24, CREW 1000 '20-24, 1000 '20-24, XP KINETIC '23-24 REQUIRES LIFT METHOD: SEE WINCHES

#### 1000 / XP 1000 / XP KINETIC / XD 1500

HYDRAIII IC ANGLE SYSTEM

#### 72" or 84" blades\*

#### Choice of poly or steel\*

#### **Hydraulic lift &** angle system option

### HYDRAULIC LIFT SYSTEM DURARI F RI ADES Choose a steel blade for longevity and increased rigidity or a lightweight non-stick, poly blade that's easier on plowing surfaces. 72" & 84" STEEL BLADE\*

	-		A STATE OF	BEST FOR CORROSION RESISTANCE BES	T FOR BIG JOBS YEAR AFTER Y
BUILD YOUR Plow system			STEP 3 SELECT PLOW CONTROL		STEP 4 SELECT A BLADE
MODELS	MOUNT	FRAME	HYDRAULICS	WINCHES	BLADES
XP 1000 '18-24 CREW XP 1000 '19-24 1000 '20-24 CREW 1000 '20-24 XP KINETIC '23-24	Not Required INTEGRATED INTO FACTORY BUMPER NON EPS RANGER 1000 REQUIRES FRONT BUMPER	Frame 2889308  Track Extension 2879871  Replacement T Shear Pin 2204829  Glacier Pro HD Kickstand System 2207382	Hydraulic Lift System 2889058  Glacier Pro HD Plow Hydraulic Angle System 2889029  TOPSELLER Power Controller 2883247  REQUIRED FOR HYDRAULIC COMPONENTS	Polaris Pro HD 6,000 lb. Winch 2882710  TOP SELLER  Polaris Pro HD 4,500 lb. Winch 2882711  Power Controller Winch Adapter 2884159	72" Poly 2879317 TOPSELLER 72" Steel 2890334
XD 1500 '24 CREW XD 1500 '24	Not Required INTEGRATED INTO FACTORY BUMPER	Glacier Pro HD Plow Frame 2889112	Hydraulic Plow Lift Kit 2890303 LATE AVAILABILITY  N = 1/1  Hydraulic Plow Angle Kit 2890304 LATE AVAILABILITY	Polaris Pro HD 6,000 lb. Winch 2889276  NI III  Power Controller Winch Adapter 2889769  **TATE MAIL ABILITY**	84" Steel 2889111

<sup>\*84&</sup>quot; Blade only available in steel. Fits XD 1500 and Crew XD 1500 models only

#### **PLOW ACCESSORIES**

» 72" • 2858541

» 66" • 2879866 » 60" • 2871808

#### PLOW BLADE **HEAVY-DUTY SNOW** SNOW DEFLECTOR PLOW DEFLECTOR » 72" • 2884160

» **N=W** 84" • 2889749

XD 1500 '24, CREW XD 1500 '24 REQUIRES 84" STEEL BLADE (2889111).

#### **OUICK RELEASE** SKID SHOES

· Helps prevent

 Hardened steel for industrial strength » 2205223

#### SPACER Keep the front end of

» 2872655

the vehicle up and improve ride quality when using a plow on strut or A-Arm vehicles

#### **COIL SPRING GLACIER 6"** PLOW EXTENSIONS

• 6" steel plow extensions that attach to the side of 66" and 72" Glacier

» 2889328

#### NEW 84" UPPER PLOW **EXTENSION**

· Adds additional height to blade to push more snov

> » 2889748 XD 1500 '24.

CREW XD 1500 '24 REQUIRES 84" STEEL BLADE (2889111), SOLD SEPARATELY

### SP 570 '22-24

**SP 570** 

System includes:

• Frame (2880260)

» 3880006

BUILD YOUR PLOW SYSTEM

**570 FULL-SIZE** '16-24

CREW 570 FULL-SIZE '16-24

MODELS

**500** '10-24

**570** '10-21

**EV** '15-24

CREW 570 '10-21

**LI-ION EV** '15-24

SP 570 '22-24

CREW SP 570 '22-24

PREMIUM AND NORTHSTAR EDITION MODELS

CREW SP 570 '22-24

**GLACIER PRO HD PLOW** 

• Quick Release Hook (2889577)

Hydraulic Controller (2889162)

SP 570 '22-24 & CREW SP 570 '22-24

REQUIRES LIFT METHOD: SEE WINCHES

SP 570 / 570 / 500 / 570 FULL-SIZE

STEP 1 SELECT A MOUNT

Mount & Ouick

Quick Release Hook

REQUIRED FOR ALL TRIMS

MOUNT INTEGRATED INTO FRONT BUMPER

Ouick Release Hook

Release Hook

2880261

2889577

Mount

2889195

2889577

MOUNT

• 72" Steel Blade (2890335)

• Hydraulic Angle (2889032)

• Plow Markers (2872726)

SYSTEM WITH HYDRAULICS

#### INTAKE PRE-FILTER KIT - SNOW

· Pre-filter kit for trouble-free use in snowy conditions

XD 1500 '24 CREW XD 1500 '24

#### WEAR BARS

» 2890251

plow blade and minimize wear on

### » 72" STEEL • 2204976

» 72" HD STEEL • 2879875 » 72" UHMWPE • 2890289

the actual blade » 66" STEEL • 2879867 » 66" HD STEEL • 2879868

> » 60" STEEL • 2877243 » 66" UHMWPE • 2890290

#### PLOW BACK DRAG BAR

• Has a hinged, rear facing cutting edge that improves back dragging performance and allows the bar to float when plowing forward to reduce wear and tear

» 72" • 2889329 » = N=W= 84" • 2889747

**GLACIER PRO HD PLOW SYSTEM** 

(NON BASE MODELS)

• 66" Poly Blade (2880269)

• Quick Release Hook (2889577)

SP 570 '22-24 & CREW SP 570 '22-24

REQUIRES LIFT METHOD: SEE WINCHES AND HYDRAULIC LIFT OPTION

72" or

FRAME

TOP SELLER

Frame Extension

FOR VEHICLES USING TRACK SYSTEM

Replacement

Shear Pin

2205527

Frame

2880260

2880267

System includes

• Frame (2880260)

» 3880007

#### **OUICK RELEASE** PLOW MARKER SKID SHOES

**GLACIER PRO HD PLOW SYSTEM** 

(BASE MODELS ONLY)

• Quick Release Hook (2889577)

SP 570 '22-24 & CREW SP 570 '22-24

REQUIRES LIFT METHOD:
SEE WINCHES AND HYDRAULIC LIFT OPTION

Hydraulic angle

system option

66" POLY BLADE BEST FOR CORROSION RESISTANCE

66" STEEL BLADE

STEP 4 SELECT A BLADE

RI ADES

TOP SELLER

72" Steel

2890335

66" Polv

2880269

66" Steel

2890336

TOP SELLER

• 66" Poly Blade (2880269)

System includes

• Mount (2889195)

• Frame (2880260)

**WINCH** 

Polaris Pro HD

2882238

4.500 lb. Winch

Polaris Pro HD

4,500 lb. Winch

2885096

· Helps prevent

» 2208864

· Hardened steel for

industrial strength

» 3880008

Choice of

HYDRAULIC ANGLE SYSTEM

STEP 3
SELECT PLOW CONTROL

**HYDRAULICS** 

Glacier Pro HD Plow

**Power Controller** 

NO SHIFTER TO MOUNT CONTROLLER ON EV

Glacier Pro HD Plow

**Power Controller** 

NO SHIFTER TO MOUNT

CONTROLLER ON EV

REQUIRED FOR HYDRAULIC COMPONENTS

Hydraulic Angle System

REQUIRED FOR HYDRAULIC COMPONENTS

2879227

2889032

2889162

**Hydraulic Angle System** 

poly or steel

· Helps driver monitor plow blade position Sold in pairs

### » 2204974

**PLOW LINK** 

» 2872726

POLARIS.COM/ShopRANGER

ELS & TIRES

PLOW SYSTEM

#### MAKE QUICK WORK OF THE SMALLER JOBS

Move some snow with the sturdy and capable Glacier HD plow system, and discover why a major snowfall can be the highlight of your week. With a robust frame, beefy poly and steel blade options, convenient Lock & Ride mounting and dismounting and amazing value, Glacier HD is a great choice in the dead of winter.





Choice of poly or steel Manual angle system standard



blade that's easier on plowing surfaces.

BUILD A PLOW SYSTEM									
	STEP 1 SELECT A MOUNT	STEP 2 SELECT A FRAME	STEP 3 SELECT A LIFT METHOD	STEP 4 SELECT A BLADE					
MODELS	MOUNT	FRAME	WINCHES	BLADES					
XP 1000 '18-24 CREW XP 1000 '19-24 1000 '20-24 CREW 1000 '20-24 XP KINETIC '23-24 NOT COMPATIBLE WITH 28" OR LARGER TIRES	Not Required INTEGRATED INTO FACTORY BRUSHGUARD NON EPS RANGER 1000 REQUIRES FRONT BUMPER	Frame 2889307 Replacement Shear Pin 2205527	TOP SELLER Polaris HD 4,500 lb. Winch 2882714	TOP SELLER 72" Steel 2890335 66" Poly 2880269 TOP SELLER 66" Steel 2890336					

BEST FOR BIG JOBS YEAR AFTER YEAR

#### **BUY A PLOW SYSTEM**

#### **GLACIER HD PLOW SYSTEM**

#### System includes:

- Frame (2889307)
- 72" Steel Blade (2890335)
- » 3880005
- XP 1000 '18-24, CREW XP 1000 '19-24, CREW 1000 '20-24, 1000 '20-24, XP KINETIC '23-24 REQUIRES LIFT METHOD: SEE WINCHES

### **PLOW ACCESSORIES**

#### **WEAR BARS**

Protect your plow blade and minimize wear on the actual blade

» 72" STEEL • 2204976 » 72" HD STEEL • 2879875

» 66" STEEL • 2879867

66" POLY BLADE

» 66" HD STEEL • 2879868 » 60" STEEL • 2877243

PLOW BLADE SNOW DEFLECTOR

» 72" • 2858541

» 66" • 2879866 » 60" • 2871808

HEAVY-DUTY SNOW PLOW DEFLECTOR

» 72" • 2884160

### QUICK RELEASE SKID SHOES

- Helps prevent blade wear
- · Hardened steel for industrial
- » 2208864

2-SEAT & CREW 570 FULL-SIZE & CREW

66" POLY BLADE

Mount

2889195

NOT REQUIRED ON PREMIUM AND NORTHSTAR EDITION MODELS

66" STEEL BLADE						
BEST FOR BIG JOBS YEAR AFTER YEAR						

### **BUILD A PLOW SYSTEM**

Polaris Pro HD

4,500 lb. Winch 2885096

	STEP 1 SELECT A MOUNT	STEP 2 SELECT A FRAME	STEP 3 SELECT A LIFT METHOD	STEP 4 SELECT A BLADE
MODELS	MOUNT	FRAME	WINCHES	BLADES
570 FULL-SIZE '16-24 CREW 570 FULL-SIZE '16-24 500/ETX '10-24 570 '10-21 CREW 570 '10-21 LI-ION EV '15-24 EV '15-24	Mount 2879105	Frame 2889307	TOP SELLER POLARIS HD 3,500 lb. Winch 2881669	66" Poly 2880269
	Mount	Replacement Shear Pin		66" Steel

#### COIL SPRING SPACER

SP 570 '22-24 CREW SP 570 '22-24

 Keep the front end of the vehicle up and improve ride quality when using a plow on strut or A-Arm vehicles

» 2872655

#### QUICK RELEASE SKID SHOES

2205527

- Helps prevent blade wear
- · Hardened steel for industrial strength
- » 2208864

#### PLOW MARKER

• Helps driver monitor plow blade position

2890336

- Sold in pairs
- » 2872726

#### **GLACIER PLOW LINK**

**BUY A PLOW SYSTEM** 

**GLACIER HD PLOW SYSTEM** 

System includes:

» 3880009

• Frame (2889307)

• 66" Steel Blade (2890336)

» 2204974

Choice of

poly or steel

POLARIS.COM/ShopRANGER

93

**OPTICS** 

1,200 m

960 m

720 m

480 m

240 m

**BRAND** 

SIZE

TYPE

PΝ

**POLARIS ENGINEERED** 

**MOUNTS PERFECTLY** 

Designed for your Polaris Engineered bumper, roof or other mounting point **MAX PERFORMANCE** Validated to work as hard as your machine does

**DOESN'T OVERTAX** Trust it to work when you need it to

# PRO ARMOR.

#### **ADVANCED** TECH

**LIGHT BAR TYPES** 

RIGID° lights are driven by Aluminum PCB Smart Boards°, 6063-T5 aircraft aluminum extruded housings and Tiger Drylac® UV protection polyester powdercoating.

#### **EXCLUSIVE OPTICS**

RIGID\* lights feature impact-resistant polycarbonate lenses for a 100% water/dustproof seal.

#### RIGID® LIMITED LIFETIME WARRANTY

If you own a RIGID\* light and it breaks, we will replace or repair it for life.\*

#### RUGGED CONSTRUCTION

Pro Armor lights are designed to be big and beefy with an aggressive style all their own, and housed in IP67 marine-grade rated UV polyester powdercoating.

#### MASSIVELY **BRIGHT**

Pro Armor builds bright lights designed for any riding experience. All that power is directed through heat dissipating aluminum for streamlined heat management.



Sleek, powerful, low-profile (under 2" tall). Lights extreme distances with low energy usage.

Available in 10" & 32"



#### **D-SERIES PRO**

**ADVANTAGES** 

Compact to fit almost anywhere with high output and low energy usage.

Available in Driving, Flood & Spot



The most spread and farthest illumination downrange. Easy to mount.

Available in 11" & 31"



Powerful, compact, low-profile light bars with sleek look.

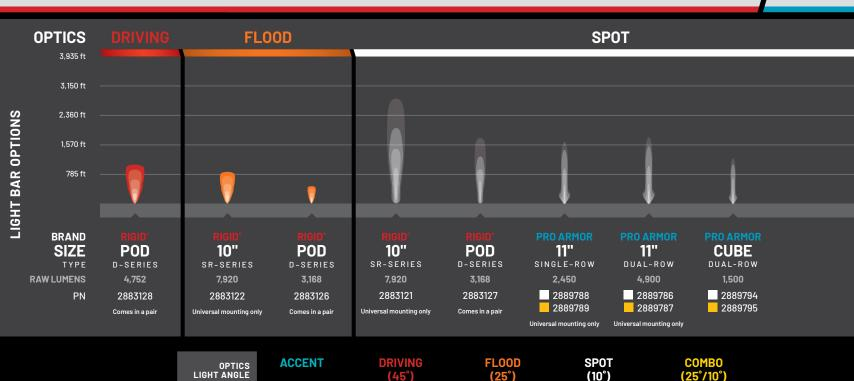
Available in 11", 20", 33" & 40"



**CUBE LED** 

Small size allows mounting in strategic locations for added lighting.

**Available in Spot** 



#### COMBO 32" 10" 40" 33" 31" SR-SERIES SR-SERIES SINGLE-ROW SINGLE-ROW DUAL-ROW SINGLE-ROW 7,500 13,500 20,064 7,920 7,600 2884299 2883123 2889793 2889791 2889790 2889792

#### **BUILD YOUR VISION**

Consider the optics, angle and how you will use your vehicle to choose the right light or set of lights.

OPTICS LIGHT ANGLE	ACCENT	DRIVING (45°)	FL00D (25°)	SP0T (10°)	COMBO (25°/10°)
DRIVING SPEED	All	Slow to medium	Slow to medium	High	All
BEAM	Diffused glow	Extra-wide	Wide/shorter	Concentrated/long	Inner spot & outer flood
RECOMMENDED MOUNTING	Low/wheel well	All points	Low/rear	High points	All points
TERRAIN & RIDING STYLE	Added style & personalization in any terrain	All riding & utility	Wide-open terrain or trails & utility	Trail & tight conditions	All riding & utility

\* If RIGID® determines, in its sole discretion, that your product is defective in material or workmanship, RIGID® will honor your warranty claim. In some cases the product will replaced, depending on the specific time frame of the purchase. If the product is repaired, all parts, labor, and return shipping may be covered by RIGID®.



# COMBO (25°/10°) SPOT (10°)

#### ADD A HARNESS TO MOUNT YOUR LIGHTS

	LIGHT BAR SET-UPS						
MODELS	1 LIGHT IN 1 LOCATION ON 1 SWITCH	2 LIGHTS IN 2 LOCATIONS ON 1 SWITCH					
EV 15-24 CREW 570-4 15-21 CREW 570 FULL SIZE 18-24 570 FULL SIZE 18-24 570 15-21 500 17-24	LIGHT BAR HARNESS 2882209  UPPER SWITCH PANEL LIGHT BAR HARNESS* 2889675  A REQUIRES BATTERY CONNECTION CABLE	LIGHT BAR HARNESS 2882209  Y-HARNESS 2879860  A REQUIRES BATTERY CONNECTION CABLE					
SP 570 '22-24 NON-PREMIUM AND NON- NORTHSTAR MODELS REQUIRE BATTERY CONNECTION CABLE  XP 1000 '18-21 CREW XP 1000 '19-21 1000 '20-21 CREW 1000 '20-21 XP KINETIC '23-24	SEE P. 80 FOR POPULSE	- WIRINIS LINNEL LIINS					
XD 1500 '24, CREW XD 1500 '24							

**ADD ADDITIONAL EXTERNAL LIGHTING P. 48** 

#### CREW XP 1000 '17-18

CONNECTION CABLES

BATTERY

**3-SEAT & CREW** 

» 3-SEAT • 2879388

» CREW • 2879685

2-SEAT & CREW

XP 1000 '17

TOP SELLER 2-SEAT • 2879990

EV '15-24, 570 '15-21, 500 '17-24 » CREW • 2880929

CREW 570-4 '15-21

» 570 • 2881684 EV '15-24, 570 '15-21, 500 '17-24

» SP 570 • 2889185 SP 570 SPORT '22-24, CREW SP 570 SPORT '22-24

#### 1 LED LIGHT BAR WIRING HARNESS - REAR FACING CREW EXTENSION

20"

4,700

For installing rear facing light on Crew models

» 2883854 XP 1000 '20-24, CREW XP 1000 '19-24, TO BE USED WITH LIGHT BAR HARNESS (2889675)

#### **LIGHT BAR MOUNT**

• Optional cast mount for added style

• Compatible with all Pro Armor light bars

» 2890053

#### NEW CAST LIGHT BAR MOUNT

» 2889930

XD 1500 '24, CREW XD 1500 '24

**SHOP & VERIFY VEHICLE FITMENT AT POLARIS.COM/SHOPRANGER** 

POLARIS.COM/ShopRANGER

95

**SUPERIOR PERFORMANCE & DURABILITY** 

### LIFELONG **PERFORMANCE**

- Every tire is designed and constructed with longevity in mind
- 3,000+ mile rated (4,828 kilometers)

### **PREMIUM PROTECTION**

- Pro Armor makes tires with extra protection exactly where it's needed most - the sidewall
- Triple-belted sidewalls keep your tires more resistant so you can keep going

### **TOUGH TIRES**

- Higher ply ratings mean added protection
- Pro Armor builds 8 or 10-ply rated tires for higher puncture-resistance

### **KNOW YOUR TERRAIN**



Tread patterns optimized

Provides traction & durability

Performs in hard sand, jagged

rocks or any extreme terrain

Flexible "grippy" tread

Aggressive side bite

Ideal for both hard pack & loose trail



- Triple-belted sidewalls
  - to resist puncture Purpose-built, long
- - Handles extreme cold

### lasting tread patterns

Extra deep treads

Self-cleaning lugs

Holds shape &

### **KNOW YOUR WHEELS**

**STEP 1: SELECT YOUR SERIES** 

**4** = 40-SERIES **5** = 50-SERIES

**STEP 2: CHOOSE YOUR LOAD RATING** 

1 = <800 LBS 2 = 801 - 1,300 LBS **3** = 1,301 - 1,600+ LBS

**STEP 3: PICK YOUR STYLE** 

OFFSET / BEADLOCK / COLOR

INCREASE OFFSET FROM STOCK = NARROWER STANCE **DECREASE OFFSET FROM STOCK** = WIDER STANCE

### WAYS TO SHOP >>>

**PRO ARMOR** 

WHEEL

WIDTH DIAMETER

**DIMENSIONS** 

29" × 11" R14

Part Number

TIRE

TIRE

HEIGHT

WHEELS & TIRES

RANGER

**KNOW YOUR TIRES** 

WEIGHT

**35** LBS

A lighter tire makes

for improved vehicle

performance

TREAD

DEPTH

16 mm

Deeper treads

have more grip

in all conditions

USAGE

FRONT/

REAR

Where can

vou use

### **TIRES BY SIZE**

SIDEWALL

**BELTS** 

3

Increase your

resistance to

sidewall punctures

RATING

8

Indicates tire

puncture-resistance

LOAD

**RATING** 

**1,320** LBS

How much

weight can the

tire handle

26"	27"	28"	29"	30"	32"
ATTACK	HARVESTER	ATTACK 2.0	DUAL-THREAT	ATTACK 2.0	ATTACK 2.0
DUAL-THREAT	MUD XC	CRAWLER XG	HD-K	CRAWLER AT	DUAL-THREAT
HARVESTER	PRESERVE	CRAWLER XR	MUD XC	CRAWLER XG	CRAWLER AT
PRESERVE	TREKKER	HARVESTER	TREKKER	CRAWLER XP	CRAWLER XG
TREKKER	X TERRAIN		X TERRAIN	CRAWLER XR	CRAWLER XP
XD-K				HARVESTER	CRAWLER XR
				MUD XC	HARVESTER
	1920			PRO RUNNER	PRO RUNNER
				TREKKER	TREKKER

### **TIRES BY TERRAIN**



### WHEELS BY SIZE

4	l <sub>2</sub>
40-SERIES (20 TIRE OPTIONS)	50-SERIES (20 TIRE OPTIONS)
4201	5201
4202	5202
4203 BEADLOCK	5203 BEADLOCK
4204	5204
4205	5206
4301 BEADLOCK	5301 BEADLOCK
HD DUAL BEADLOCK	5304 BEADLOCK
	5306
	5307
	5307 BEADLOCK

POLARIS.COM/ProArmorRANGER

### **TIRES**

### PICKING THE RIGHT UTILITY TIRE

UTILITY FEATURE	X TERRAIN	PRESERVE	HARVESTER	XD-K	HD-K	
5,000 Mile / 8,047 Kilometer Rated Long life and performance	X	X	X			
10-Ply Rated Higher ply ratings means added protection		X	X	X	X	
Low Impact Tread Easy on soil		X				
<b>Heavy-Duty Tread</b> Aggressive tread pattern for all day work on farms or ranches	X		X	X	X	
Turf-Friendly Easy on grass and farm yard	X	X	X			
Aramid Fiber Belt 5x times stronger than steel and lighter				X	X	
Size Options For exactly how you want to use your machine	27", 29"	26", 27"	26", 27", 28" 30", 32"	26"	29"	



#### **X TERRAIN**

- Built to perform through the toughest obstacles on any trail
- Durability-driven design to provide a comfortable, confident ride • 8-ply, triple-belted ballistic sidewalls resist punctures

			TREAD DEPTH	TIRE WEIGHT	PLY RATING	SIDEWALL BELTS	LOAD RATING
14	<b>27" × 9" R14</b> 5418330	FRONT	_	26 lbs		3	805 lbs
14	<b>27" × 11" R14</b> 5418331	REAR		31 lbs			965 lbs
14	<b>29" × 9" R14</b> 5418332	FRONT	16 mm	30 lbs	8		1,100 lbs
14	<b>29" × 11" R14</b> 5418333	REAR		35 lbs			1,320 lbs



### **PRO ARMOR PRESERVE**

- Turf-friendly for areas where low-impact from tire tread is needed
- Rounded profile and special tread pattern to limit footprint

			TREAD DEPTH	TIRE WEIGHT	PLY RATING	SIDEWALL BELTS	LOAD RATING
12	<b>26" × 8" R12</b> 5416403	FRONT		24 lbs			855 lbs
12"	<b>26" × 10" R12</b> 5416402	REAR	16 mm	28 lbs	10	3	1,320 lbs
14	<b>27" × 10" R14</b> 5416348	FRONT/ REAR		28 lbs			1,390 lbs









#### **PRO ARMOR HARVESTER**

- All-around work horse with tread life of 5,000 miles / 8,047 km
- Tread pattern designed to withstand anything from the farmyard to the pastures and the trail
- With 10-ply, it can carry the load day in and day out

			TREAD DEPTH	TIRE WEIGHT	PLY Rating	SIDEWALL BELTS	LOAD RATING				
12"	<b>26" × 8" R12</b> 5416396	FRONT	16 mm	24 lbs			855 lbs				
12"	<b>26" × 10" R12</b> 5415966	REAR		32 lbs			855 lbs				
14	<b>27" × 10" R14</b> 5415965	FRONT/ REAR		16 mm	16 mm			32 lbs			1,320 lbs
14	<b>28" × 10" R14</b> 5416347	FRONT/ REAR				34 lbs	10	3	1,320 lbs		
15"	<b>30" × 10" R15</b> * 5417529	FRONT/		37 lbs			1,320 lbs				
15"	<b>32" × 10" R15</b> * 5418256	REAR		44 lbs			1,650 lbs				

<sup>\*</sup> Fits XD 1500 / Crew XD 1500 only








#### PRO ARMOR XD-K

- 26" Aramid fiber-belted tire to tackle any terrain
- Unique full-face tread design
- Harder durometer lugs promotes extended wear, increasing tire life

			TREAD DEPTH	TIRE WEIGHT	PLY Rating	SIDEWALL BELTS	LOAD RATING
12"	<b>26" × 9" R12</b> 5415756	FRONT	31.7 mm	28 lbs	10	3/1 Aramid Fiber Belt	855 lbs
12"	<b>26" × 11" R12</b> 5415757	REAR		<b>32</b> lbs			1,100 lbs

### FRONT/REAR









#### **PRO ARMOR HD-K**

- Designed to provide a smooth ride and aggressive traction in all riding terrains
- Triple-belted sidewall provides extreme protection and extends the tire life
- Quad belt tread core offers superior protection and longer tread life

14	29" × 10" R14	FRONT/	31.75 mm	40 lbs	10	3/1	1,320 lbs
			TREAD DEPTH	TIRE WEIGHT	PLY RATING	SIDEWALL BELTS	LOAD RATING



## **TIRES**







### **PRO ARMOR CRAWLER XR**

- Premium grip for all terrains, from the trail to the rocks
- Square block profile for even surface contact
- A tougher durometer than the XG to take on the toughest the trail has to offer

			TREAD DEPTH	TIRE WEIGHT	PLY Rating	SIDEWALL BELTS	LOAD RATING
14	<b>28" × 10" R14</b> 5415536	FRONT/ REAR		32 lbs			1,140 lbs
15"	<b>30" × 10" R15*</b> 5418254	FRONT/ REAR	16 mm	37 lbs	8	3	1,280 lbs
15"	<b>32" × 10" R15*</b> 5416114	FRONT/ REAR		<b>39</b> lbs			1,390 lbs

<sup>\*</sup> Fits XD 1500 / Crew XD 1500 only









### **PRO ARMOR CRAWLER XG**

- Built to crawl over all obstacles, both large and small
- A soft, sticky compound makes this tire ideal for both rock crawling and desert running
- 8-ply, triple-belted ballistic sidewalls resist punctures

			TREAD DEPTH	TIRE WEIGHT	PLY RATING	SIDEWALL BELTS	LOAD RATING
15	<b>28" × 10" R15</b> 5416346	FRONT/ REAR		<b>32</b> lbs			1,110 lbs
15	<b>30" × 10" R15*</b> 5416397	FRONT/ REAR	20 mm	39 lbs	8	3	1,280 lbs
15	<b>32" × 10" R15*</b> 5416699	FRONT/ REAR		42 lbs			1,390 lbs

<sup>\*</sup> Fits XD 1500 / Crew XD 1500 only









#### **PRO ARMOR CRAWLER AT**

- Directional tread for optimal performance
- Greater lug separation for easy mud clean out
- 8-ply, triple-belted ballistic sidewalls resist punctures

			TREAD DEPTH	TIRE WEIGHT	PLY Rating	SIDEWALL BELTS	LOAD RATING
15"	<b>30" × 10" R15</b> 5417534	FRONT/	18 mm	36 lbs	•	_	1,280 lbs
15"	<b>32" × 10" R15</b> S417535	18 mm	39 lbs	8	3	1,390 lbs	

Fits XD 1500 / Crew XD 1500 only





#### PRO ARMOR CRAWLER XP

- Ideal for overlanding, rock crawling and desert running with a soft, sticky compound
- Built to maneuver over large and small obstacles
- 8-ply, triple-belted ballistic sidewalls with anti-puncture strength

			TREAD DEPTH	TIRE WEIGHT	PLY Rating	SIDEWALL BELTS	LOAD RATING
15"	<b>30" × 10" R15</b> 5418329	FRONT/	00	38 lbs	8	3	1,280 lbs
15"	<b>32" × 10" R15</b> 5418110	REAR	20 mm	U mm 42 lbs			1,390 lbs

Fits XD 1500 / Crew XD 1500 only



### **WHAT CRAWLER ARE YOU?**



#### SINGLE **DUROMETER**

- Smaller lug height and single durometer gives this high-speed tire added rigidity and lateral stability when cornering
- Unique lug design excels in hard-pack, fast terrain



### AT

#### **DIRECTIONAL LUG PATTERN**

- The same taller lug height as Crawler XG, providing more grip and better traction
- Wider lug spacing for



### XG

#### **DUAL-DUROMETER**

- Taller lug height and dual-durometer construction
- Perfect balance between high-speed performance, durability and flex in order to grip slick rock



#### **DUAL-DUROMETER**

- Channeled outer lugs for superior handling in soft dirt and clay
- Extended side lugs for greater traction on rocks and in sand

### **TIRES**







#### **PRO ARMOR ATTACK**

- The best all-purpose tire for all-season traction in any terrain
- Unique, full-face tread design
- Harder durometer lugs promote extended wear, increasing tire life
- Wider spaced lugs provide more grip in softer terrain

			TREAD DEPTH	TIRE WEIGHT	PLY RATING	SIDEWALL BELTS	LOAD RATING
14	<b>26" × 9" R14</b> 5415613	FRONT	07	28 lbs		7	910 lbs
149	<b>26" × 11" R14</b> 5415614	REAR	23 mm	<b>32</b> lbs	8	3	1,320 lbs









#### **PRO ARMOR ATTACK 2.0**

- Engineered for excellent hard pack performance
- Dual-compound technology and radial construction offer performance in all terrains
- Tight tread pattern for guieter ride

			TREAD DEPTH	TIRE WEIGHT	PLY Rating	SIDEWALL BELTS	LOAD RATING
15"	<b>28" × 10" R15</b> 5416344		FRONT/ REAR <b>25 mm</b>	<b>32</b> lbs	10	3	1,110 lbs
15"	<b>30" × 10" R15*</b> 5416345	FRONT/ REAR		38 lbs			1,235 lbs
15"	<b>32" × 10" R15</b> * 5418252			44 lbs			1,390 lbs

<sup>\*</sup> Fits XD 1500 / Crew XD 1500 only

#### **TIGHTER TREAD PATTERN** Better traction in hard pack

**PRO ARMOR TREKKER** 

· Specialized tread design provides a quiet ride

29" × 10" R14 FRONT/ 11-17 mm

• 8-ply, triple belted nylon construction

26" × 10" R12

27" × 10" R14

5418675

• Graduated lug depth maximizes the contact patch for ultimate predictability

WFIGHT

**29** lbs

**30** lbs

**32** lbs

34 lbs

**37** lbs

#### **DUAL-DUROMETER LUG**

Increased grip & traction in rough terrain, smoother ride in all terrain

LOAD RATING

1,020 lbs

1,080 lbs

1,205 lbs

1,235 lbs

1,390 lbs

\* Fits XD 1500 / Crew XD 1500 only

Increased durability

#### **10-PLY RATED LARGER SIZE OFFERING IN 28"**

More ground clearance & trail traction

### FRONT/REAR



#### FRONT/REAR





### **PRO ARMOR PRO RUNNER**

- Designed to be lightweight, high-performance and quicker in corners/flats
- Triple-belted sidewalls offer extra protection where it's needed the most
- Lug separation provides a great grip and an easy clean in mud and sand

			TREAD DEPTH	TIRE WEIGHT	PLY RATING	SIDEWALL BELTS	LOAD RATING
15"	<b>30" × 9" R15</b> 5417531	FRONT/	1/	30 lbs	•	3	1,170 lbs
15"	<b>32" × 9.5" R15</b> 5417532	REAR	14 mm	<b>36</b> lbs	8		1,390 lbs

Fits XD 1500 / Crew XD 1500 only





#### **PRO ARMOR MUD XC**

- Designed as the perfect mud-trail crossover for a smooth ride on the trail and aggressive traction in the mud
- Dual-compound technology with harder durometer lugs promote extended wear, increasing tire life
- 10-ply construction means added protection in the toughest terrain

•	•		•	_			
			TREAD DEPTH	TIRE WEIGHT	PLY RATING	SIDEWALL BELTS	LOAD RATING
•	<b>27" × 9" R14</b> 5416947	FRONT		30 lbs			1,170 lbs
•	<b>27" × 11" R14</b> 5416948	REAR		32 lbs	10	_	1,320 lbs
•	<b>29" × 10" R14</b> 5416946	FRONT/	30 mm	39 lbs	10	3	1,390 lbs
•	<b>30" × 10" R15</b> * 5418253	REAR		39 lbs			1,280 lbs

\* Fits XD 1500 / Crew XD 1500 only

#### DUAL-COMPOUND = **MORE GRIP + LONGER LIFE**





#### PRO ARMOR DUAL-THREAT

- Dual-compound technology and radial construction offer performance in all terrains
- Softer durometer rubber on outer edge for overall superior grip and feel
- Harder durometer rubber in the middle for increased traction during acceleration and longer tread life

			TREAD DEPTH	TIRE WEIGHT	PLY RATING	SIDEWALL BELTS	LOAD RATING
14	<b>26" × 9" R14</b> 5416340	FRONT	16 mm	27 lbs	10	3	910 lbs
14	<b>26" × 11" R14</b> 5416341	REAR		30 lbs			1,110 lbs
14	<b>29" × 9" R14</b> 5416342	FRONT		30 lbs			1,110 lbs
14	<b>29" × 11" R14</b> 5416343	REAR		35 lbs			1,320 lbs
15"	<b>32" × 10" R15</b> * 5416753	FRONT/ REAR		38 lbs			1,990 lbs

\* Fits XD 1500 / Crew XD 1500 only







FRONT/REAR

Firmer Durometer

Rubber = Longer Life





102 POLARIS.COM/ProArmorRANGER

### **WHEELS**

















BEADLOCK REQUIRED





INNER AND OUTER BEADLOCK INCLUDED

**0** 4205 **0** 

BEADLOCK INCLUDED









**3 5202** 

ACCENT

WEIGHT: 17.8 LBS

WEIGHT: 16 LBS

**1** 5204 **2** 

WEIGHT: 13.5 LBS

MATTE BLACK FRONT/REAR

MATTE BLACK FRONT/REAR 15" × 7"

### **50-SERIES**

<u>A</u> 5201										
WEIGHT: 17.1 LB	S LOAD RA	<b>ATING:</b> 1,300 LBS	OFFSET: +4							
ACCENT	FRONT/REAR	15" × 7"	1523184-266							
MATTE BLACK	FRONT/REAR	15" × 7"	1523184-458							

FRONT/REAR

LOAD RATING: 1,300 LBS OFFSET: +4

LOAD RATING: 1,300 LBS OFFSET: +38

LOAD RATING: 1,300 LBS OFFSET: +55

1523102-266

1523102-458

1522435-458

1522550-458

<b>3 5206</b>			(5
WEIGHT: 15.5 LE	BS LOAD RA	ATING: 1,200 LBS	OFFSET: +5
MATTE BLACK	FRONT/REAR	15" × 7"	152404
ONLY COMPATIBL	E WITH XD 1500. NO	T COMPATIBLE WITH	CREW XD 1500

1 5307			6
WEIGHT: 16 LBS	LOAD RA	ATING: 1,740 LBS	OFFSET: +62
MATTE BLACK	FRONT/REAR	15" × 7"	1525686
ONLY COMPATIBLE	WITH XD 1500 / CF	REW XD 1500	



**5301 BEADLOCK** 

WEIGHT: 17 LBS	LOAD RA	ATING: 1,600 LBS	OFFSET: +38
ACCENT	FRONT/REAR	15" × 7"	1523282
MATTE BLACK	FRONT/REAR	15" × 7"	1523266

5304 BEADLOCK (5)										
WEIGHT: 16 LBS	LOAD RA	ATING: 1,600 LBS	OFFSET: +62							
MATTE BLACK	FRONT/REAR	15" × 7"	1525420							
ONLY COMPATIBLE	E WITH XD 1500 / CF	REW XD 1500								

■N=W ⊕ 5306			6
WEIGHT: 15 LBS	LOAD R	ATING: 1,740 LBS	OFFSET: +62
MATTE BLACK	FRONT/REAR	15" × 7"	1525684
ONLY COMPATIBL	E WITH XD 1500 / C	REW XD 1500	

O LUG NUTS REQUIRED P. 107

MATTE BLACK FRONT/REAR 15" × 7"

(5) WHEELS WITH 5 LUG NUTS Only compatible with XD 1500 / Crew XD 1500.

#### **KNOW YOUR WHEELS**

**STEP 1: SELECT YOUR SERIES 4 =** 40-SERIES **5 =** 50-SERIES

**STEP 2: CHOOSE YOUR LOAD RATING 1** = <800 lbs **2** = 801 - 1,300 lbs **3** = 1,301 - 1,600+ lbs **STEP 3: PICK YOUR STYLE** OFFSET / BEADLOCK / COLOR

INCREASE OFFSET FROM STOCK = NARROWER STANCE DECREASE OFFSET FROM STOCK = WIDER STANCE

### **40-SERIES**

<b>以 4201 ○</b>											
FRONT	WEIGHT	: 13 LBS	LOAD RATING: 900 LBS	OFFSET: +9							
REAR	WEIGHT	: 14 LBS	LOAD RATING: 1,300 LBS	OFFSET: +9							
ACCENT		FRONT	14" × 7"	1522956-266							
		REAR	14" × 8"	1522957-266							
MATTE I	BLACK	FRONT	14" × 7"	1522956-458							
		REAR	14" × 8"	1522957-458							

<b>1</b> 42	202 🔿		
FRONT	WEIGHT: 12.75 LBS	LOAD RATING: 900 LBS	OFFSET: +4
REAR	WEIGHT: 13.5 LBS	LOAD RATING: 1,300 LBS	OFFSET: -9
ACCENT	FRONT	14" × 7"	1522544-266
	REAR	14" × 8"	1522545-266

14" × 7"

14" × 8"

1522544-4

1522545-4

OFFSET:
OFFSET:
1522546-2
1522547-2
522546-4
1522547-4
5:

**10** 4203 BEADLOCK ○ ○

FRONT	WEIGHT	: 13 LBS	LOAD RATING: 900 LBS	OFFSET: +4	FRONT WE	IGHT: 10.5 LBS	LOAD RATING: 900 LBS	OFFSET: +4
REAR	WEIGHT	: 14.5 LBS	LOAD RATING: 1,300 LBS	OFFSET: -9	REAR WE	IGHT: 12.5 LBS	LOAD RATING: 1,300 LE	BS <b>OFFSET</b> : -9
MATTE E	BLACK	FRONT	14" × 7"	1522238-458	MATTE BLACK	C FRONT	14" × 7"	1521507-521
		REAR	14" × 8"	1522239-458		REAR	14" × 8"	1521508-521
					LUSTER	FRONT	14" × 7"	1521507-410
						REAR	14" × 8"	1521508-410
N 42	204 O				<b>2</b> 4301	BEADLO	CK	
FRONT	WEIGHT	: 13 LBS	LOAD RATING: 900 LBS	OFFSET: +4	WEIGHT: 16 L	BS LO	DAD RATING: 1,600 LBS	OFFSET: +38
REAR	WEIGHT	: 14 LBS	LOAD RATING: 1,300 LBS	OFFSET: -9	ACCENT	FRONT/R	EAR 14"×7"	1523284
ACCENT		FDONT	1/" 7"	15005/0 000				.020201

UFF3E15	ACCENT	FRONT/REAR	14" × 7"	1523284								
22546-266 522547-266	MATTE BLACK	FRONT/REAR	14" × 7"	1523283								
22546-458	O HD DUA	O HD DUAL BEADLOCK										
22547-458	WEIGHT: 40 LBS	S LOAD RA	ATING: 1,600 LBS	OFFSET: +38								
	MATTE BLACK	FRONT/REAR	14" × 7"	1524022-458								

#### FORGED BEADLOCK RINGS

#### O BEADLOCK REQUIRED

MATTE BLACK FRONT

REAR



#### 14" FORGED BEADLOCK RINGS

A MACHINED 1522244-266 ONLY USED ON 4203 BEADLOCK & HD DUAL BEADLOCK SOLDINDIVIDUALLY

**B** MATTE BLACK 1523146-458 ONLY USED ON 4301 BEADLOCK & HD DUAL BEADLOCK SOLD INDIVIDUALLY

#### **15" FORGED BEADLOCK RINGS**

**A** MACHINED 1522240-266 ONLY USED ON 5203 BEADLOCK SOLDINDIVIDUALLY

**B** MATTE BLACK 1523147-458 ONLY USED ON 5301 BEADLOCK SOLD INDIVIDUALLY







105











### WHEEL & TIRE SETS

10 0000	UTILITY			DESERT/ROCK	MUD/TRAIL		BACKCOUNTR	Y/TRAIL		<b>■</b> NI	=  //			
40-SERIES	HARVI 27"	ESTER 28"	PRESERVE 27"	CRAWLER XR 28"	MUI 27"	) XC 29"	ATTACK 26"	DUAL-1 26"	THREAT 29"		KKER 29"	X TER 27"	RAIN 29"	
4201 O ACCENT	2882388	2883225	2883208	2882394	2884272	2884265	2882390	2883138	2883146			2889966	2889976	
4201 O MATTE BLACK	2882389	2883226	2883209	2882395	2884273	2884266	2882391	2883139	2883147			2889967	2889977	
4202 O ACCENT	2882383	2883220	2883203	2881343	2884267	2884260	2881335	2883140	2883148	2890907	2890906	2889968	2889978	
4202 O MATTE BLACK	2882384	2883221	2883204	2881344	2884268	2884261	2881336	2883141	2883149	2890905	2890904	2889969	2889979	
4203 BEADLOCK MATTE BLACK BEADLOCKS SOLD SEPARATELY				2881386			2881381					2889972	2889982	
<b>4204</b> ACCENT	2882385	2883222	2883205	2881355	2884270	2884263	2881347	2883142	2883150			2889973	2889983	
4204 O MATTE BLACK	2882386	2883223		2881356	2884271	2884264	2881348	2883143	2883151			2889974	2889984	
4205 O LUSTER				2881371			2881359							
4205 O MATTE BLACK	2882387	2883224	2883207	2881372	2884269	2884262	2881360	2883144	2883152			2889975	2889985	
4301 BEADLOCK O ACCENT BEADLOCKS PRE-MOUNTED				2883213				2883217	2883219			2889970	2889980	
4301 BEADLOCK O MATTE BLACK BEADLOCKS PRE-MOUNTED				2883212								2889971	2889981	

### **XD 1500 WHEEL & TIRE SETS**

		_																
75	UTILITY		MUD/TRAIL	DESERT/RO	СК							BACKCOU	NTRY/TRAI	L				
15" 50-SERIES	HARV	ESTER 32"	MUD XC 30"	CRAWI 30"			LER XG 32"		LER XP 32"	CRAWI	LER XR 32"	ATTA	CK 2.0 32"	DUAL-THREAT 32"	PRO RU 30"	INNER 32"		KKER 32"
5206 (5) MATTE BLACK	<b>30"</b> 2889940	2889943	2890842	2889941	32"	<b>30"</b> 2889939	2890026	<b>30"</b> 2889947	2889949	<b>30"</b> 2890847	2885016	2889938	32	32	2890845	2885017	<b>30"</b> 2890920	
5302 BEADLOCK (5) MATTE BLACK	2889936	2889942	2890841	2889937		2889935	2890025	2889946	2889948	2890846	2885010	2889934		2885009	2890844	2885011	2890921	2890926
5304 (5) MATTE BLACK	2889996	2889945	2890674	2889999	2890000	2889995	2890027	2890672	2889997	2890673	2889998	2889994	2890675	2891026	2890843		2891006	2891007
5306 5 MATTE BLACK	2890949	2890950	2890948	2890941	2890942	2890938	2890939	2890946	2890947	2890943	2890944	2890932	2890933	2890934	2890935	2890936	2890917	2890922
5307 (5) MATTE BLACK	2890968	2890969	2890967	2890960	2890961	2890957	2890958	2890965	2890966	2890962	2890963	2890951	2890952	2890953	2890954	2890955	2890918	2890923
5307 BEADLOCK 5	2890987	2890988	2890986	2890979	2890980	2890976	2890977	2890984	2890985	2890981	2890982	2890970	2890971	2890972	2890973	2890974	2890919	2890924

**WAYS TO PURCHASE** INDIVIDUAL WHEELS & TIRES
- OR - COMPLETE SETS AS LISTED

TO BUILD YOUR CUSTOM SET & VERIFY FITMENT, VISIT Polaris.com/ProArmorRANGER

Exclusively at Polaris Authorized Dealers



#### TIRE SEALANT

- » 30 0Z. 2830484
- » 1 GALLON 2830485
- » 5 GALLONS 2830486
- » 5 GALLONS PUMP 2830487

P. 124

15" 50-SERIES	TRAIL	DESERT/ROCK
50-SERIES	ATTACK 2.0 28"	CRAWLER XG 28"
<b>5201</b> ACCENT	2883160	2883188
<b>5201</b> MATTE BLACK	2883159	2883187
<b>5202</b> ACCENT	2883158	2883186
<b>5202</b> MATTE BLACK	2883157	2883185
5203 BEADLOCK ACCENT BEADLOCKS SOLD SEPARATELY	2883154	2883182
<b>5204</b> MATTE BLACK	2883155	2883183
5301 BEADLOCK O ACCENT BEADLOCKS PRE-MOUNTED	2883162	2883190
5301 BEADLOCK O MATTE BLACK BEADLOCKS PRE-MOUNTED	2883161	2883189

#### REPLACEMENT CAPS

**POLARIS CAPS** 

HDIM MATTE BLACK ALL WHEELS 5457498-458

#### PRO ARMOR CAPS

I NO ANTION CALS	4	
LUSTER	ALL WHEELS EXCEPT 5204	5453209-410
MATTE BLACK	& 5203 BEADLOCK	5453209-458
MATTE BLACK	5204	1523063-458
LUSTER	500705401001/	1523015-410
MATTE BLACK	5203 BEADLOCK	1523015-458

#### **LUG NUTS** O LUG NUTS REQUIRED

2MM x 1.5 SPLINED LUG NUTS		
I6 LUG NUTS WITH WRENCH		2879332
4 LUG NUTS WITHOUT WRENCH	ALL POLARIS RANGER 3-SEAT & CREW MODELS	2879331
SPLINED Lug Wrench	white Make	2204966
	20000	

3/8" – 24 HEX LUG NUTS		
16 HEX LUG NUTS	ALL POLARIS RANGER	2877409
4 HEX LUG NUTS	570 '20-21MODELS	2876754
	7 5	

COMMON ACCESSORIES



# MAINTENANCE & GARAGE

**FACTORY APPROVED.** Every Polaris vehicle has been engineered and manufactured to deliver performance. Keep it that way by using the same lubricants, cleaners and service parts our factory-trained technicians use.

# FOR THE LIFE

# OF YOUR RIDE

#### **MAINTENANCE TIP**

#### **BREAK-IN PERIOD**

The break-in period for your new RANGER is the first 25 hours of operation, or the time it takes to use the first two tanks of fuel. No single action on your part is as important as a proper break-in period. Careful treatment of a new engine will result in more efficient performance and longer life for the engine.

NOTICE: Excessive heat build-up during the first three hours of operation wil damage close-fitted engine parts. Do not operate at full throttle or high speeds for extended periods during the first three hours of use.

SEE OUR LATEST **MAINTENANCE TIPS AT** 

RANGER.POLARIS.COM/EN-US/SELF-HELP

**AIR FILTER** 

flow to the engine which can lead to reduced engine performance and shortened engine life.

Brake pads should be checked for wear and oil or grease (petroleum products) contamination. Brake discs should be checked for cracks, excessive corrosion or warping.

Check for tears and punctures in the boot, which can lead to CV joint wear that

**PUSH THE LIMITS WITHOUT SACRIFICING** 

STRENGTH, LONGEVITY AND DURABILITY.

Polaris parts are engineered specifically for your machine, to ensure you get the most out of each ride.

A clogged air filter can restrict air

#### **BRAKE PADS**

**HALF SHAFTS** 

can contribute to axle failure.

### **DRIVE BELT**

Polaris Engineered belts deliver unmatched performance for your off-road vehicle. Developed and tested on all our engines for all environments and conditions. Check your belt for delamination, hour glassing and glazing.

#### **OUR INVESTMENT**

- 40,000+ miles / 64,000+ km of field testing
- Thousands of dyno hours
- 18+ months of development (13,000+ design hours) per belt
- 1,500+ vehicle validation hours · Collaboration with powertrain
- and clutch engineers

#### YOUR ADVANTAGE

- · No clutch recalibration
- Less wear and tear due to heat
- Ensure maximum vehicle performance
- More time riding, less time wrenching
- · Produced in collaboration with powertrain and clutch engineers to ensure a perfect fit, maximum performance and ultimate durability

#### **BREAK-IN PERIOD**

- Use lower gear (if available) while varying speeds and avoid wide open throttle for 5-10 miles / 8-16 km
- If no low gear is available, vary at moderate speeds while avoiding wide open throttle for 50 miles / 80 km

### **OIL FILTER**

Change oil filters with every oil change to provide the best engine protection and keep the engine operating at peak performance.

> **FOLLOW RECOMMENDED SERVICE** INTERVALS IN THE OWNER'S MANUAL

### MAINTENANCE SCHEDULE\*

### **BREAK-IN** MAINTENANCE

FIRST 25 HRS / 1 MONTH | 250 MI / 400 KM

**ENGINE OIL & OIL FILTER** 

GENERAL LUBRICATION ALL FITTINGS, PIVOTS, CABLES, ETC.

**AIR FILTER** 

REPLACE AS NEEDED

#### EXHAUST SYSTEM INSPECT & CLEAN

INSPECT FOR LEAKAGE OR CARRON BUILD UP AT JOINTS INSPECT & CLEAN SCREEN

### 6 **MONTHS**

50 HRS | 500 MI / 800 KM

**EXHAUST SYSTEM INSPECT & CLEAN** 

INSPECT FOR LEAKAGE OR CARBON BUILD UP AT JOINTS INSPECT & CLEAN SCREEN TYPE SPARK ARRESTOR

**GENERAL LUBRICATION** ALL FITTINGS, PIVOTS, CABLES, ETC.

### **MONTHS**

100 HRS | 1,000 MI / 1,600 KM

**ENGINE OIL & OIL FILTER** 

DRIVE BELT INSPECT & ADJUST

REPLACE AS NEEDED TRANSMISSION FLUID

FRONT DRIVE FLUID

**EXHAUST SYSTEM** INSPECT & CLEAN

INSPECT FOR LEAKAGE OR CARBON BUILD UP AT JOINTS INSPECT & CLEAN SCREEN TYPE SPARK ARRESTOR

### 18 **MONTHS**

150 HRS | 1,500 MI / 2,400 KM

**ENGINE OIL & OIL FILTER** 

**BATTERY** TEST & CLEAN REPLACE AS NEEDED

DRIVE BELT **INSPECT & ADJUST** 

REPLACE AS NEEDED **TIRES** 

INSPECT CONDITION & PRESSURE REPLACE AS NEEDED

**EXHAUST SYSTEM** INSPECT & CLEAN

INSPECT FOR LEAKAGE OR CARBON BUILD UP AT JOINTS INSPECT & CLEAN SCREEN

### 24 **MONTHS**

200 HRS | 2,000 MI / 3,200 KM

**BATTERY** 

the ends of the cables.

To ensure a battery maintains its level of charge

when unused for extended periods of time or during freezing weather, the battery should be

connected to a battery charger (see P. 119). Be

sure to check for corrosion from the terminals to

**ENGINE OIL & OIL FILTER** 

BRAKE PADS & FLUID INSPECT & CLEAN

REPLACE AS NEEDED **SPARK PLUGS** INSPECT

REPLACE AS NEEDED

**EXHAUST SYSTEM** INSPECT & CLEAN

INSPECT FOR LEAKAGE OR CARBON BUILD UP AT JOINTS NSPECT & CLEAN SCREEN YPE SPARK ARRESTOR

### **30 MONTHS**

250 HRS | 2,500 MI / 4,000 KM

**ENGINE OIL & OIL FILTER** 

BATTERY
TEST, CLEAN & CHECK FLUID LEVEL

REPLACE AS NEEDED DRIVE BELT

**INSPECT & ADJUST** REPLACE AS NEEDED

GENERAL LUBRICATION ALL FITTINGS, PIVOTS, CABLES, ETC.

EXHAUST SYSTEM INSPECT & CLEAN

INSPECT FOR LEAKAGE OR CARBON BUILD UP AT JOINTS INSPECT & CLEAN SCREEN TYPE SPARK ARRESTOR

36 **MONTHS** 

300 HRS | 3,000 MI / 4,800 KM

**ENGINE OIL & OIL FILTER** 

AIR FILTER INSPECT

REPLACE AS NEEDED

**GEARCASES** CHECK OIL LEVEL

**EXHAUST SYSTEM** INSPECT & CLEAN

INSPECT FOR LEAKAGE OR CARBON BUILD UP AT JOINTS INSPECT & CLEAN SCREEN



FOR A COMPLETE

SCHEDULE, CHECK

MAINTENANCE

YOUR OWNER'S

MANUAL

\*This is a sample maintenance schedule and is not intended for use in your specific vehicle. Please reference and use your owners manual to ensure proper maintenance and vehicle care.

### **PS-4 FORMULATIONS** BEST PROTECTION, **BEST PERFORMANCE**

Our PS-4 engine oils provide ultimate performance and protection, they're formulated with exclusive additives to oils helps maximize power and protect

OIL

keep engines clean from deposit buildup. These powersports-grade full synthetic your engine for the long term.

#### **PS-45W-50** PS-4 0W-50 EXTREME **FULL-SYNTHETIC OIL FULL-SYNTHETIC OIL**

Optimal for ambient operating temperatures of -40° F to 100° F.

128-4

5W-50

2876244

2876245

16 Gallons 2876247

55 Gallon Drum 2876246

2878814

330 Gallon Tote

1 Gallon 2889395

2889396

16 Gallons 2889397

Optimal for ambient operating temperatures of -45° F to 130° F.

2889398

55 Gallon Drum 330 Gallon Tote 2889399

### **OIL CHANGE KITS**

These convenient kits include everything needed including filter and oil volume per vehicle

PS-4 EXTREME 0W-50

PART NUMBER	VEHICLE FITMENT	PART NUMBER
2890882	RANGER XD 1500	2890883
2202166	RANGER/RZR/SPORTSMAN 570, TWIN 600, TWIN 700, TWIN 800	2890056
2879323	RANGER, GENERAL 900-1000, RZR 900-1000, RS1, POLARIS XPEDITION	2890057
2877473	RANGER/SPORTSMAN 300-500, SPORTSMAN/SCRAMBLER 500/850/1000	2890055
2881696	RZR TURBO (NON PRO R)	2890058
2890880	R7R PR0 R	2890881

#### POLARIS INVESTS IN EACH OIL AT & ABOVE THESE LEVELS

12+ DEDICATED **TEAM MEMBERS FOCUSED ON POLARIS OIL** 

18+ **MONTHS DEVELOPMENT & TESTING** 

76,000+ **HOURS DYNO TESTING**  2.2/3.5 MILLION+ MILES/KM **FIELD TESTING** 

# XTREME

4-CYCLE ENGINE OIL

POLARISLOZAM 🚟

POLARIS

SAE 5W-50

#### **PS-4 EXTREME SYNTHETIC 0W-50**

- Our best extreme high and low temp formula, excellent for high temperatures and racing, even at temps of 130°F, plus easier cold starting even below -45°F
- Expect the best in wear protection thanks to premium PAO and ester base stocks combined with a balance of moly and ZDDP additives
- Polaris exclusive clean engine additive system reduces deposits and carbon build-up for peak performance and power

#### THE BEST PROTECTION, **MAXIMUM PERFORMANCE**

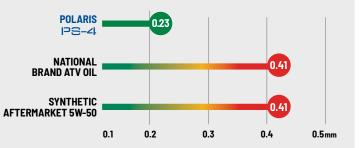
- Powersports grade full synthetics provide long lasting engine protection
- At least 40% improved wear protection compared to all aftermarket oils tested (see engine wear test chart)
- Polaris exclusive clean additive system
- At least 50% less deposits than all aftermarket oils tested (see deposit test chart)
- Cleaner engine with less deposits means consistent maximum power and performance

#### WIDEST VISCOSITY FOR ULTIMATE PROTECTION



#### **ENGINE WEAR TEST**

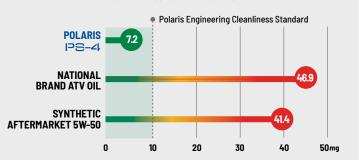
LOWER NUMBER = LESS ENGINE COMPONENT WEAR LESS WEAR ON PARTS MEANS LONGER ENGINE LIFE



ASTM D4172. In 3rd party testing against 9 competitive products Polaris had 40% or better wear protection compared to all of the tested products. Numbers represent mm of wear scarring measured. Test measures wear at contact points, wear scar is measured for its length and width (in units of mm). Lower wear numbers mean better wear protection and friction reduction.

#### **DEPOSIT TEST**

LOWER DEPOSITS = MAXIMUM POWER



ASTM D8335. In 3rd party testing against 9 competitive products Polaris PS-4 had less than half the deposits compared to the next closest product. No other tested products met Polaris Engineering standards for deposit cleanliness. Test measures mass of deposits in mg in high temp, high stress test cycles. Higher deposits will impact engine power and performance.

### **MAINTENANCE FLUIDS**



#### **ENGINE OIL**

Maximum protection for your 4-cycle engine.

» SEE P. 112 NOT COMPATIBLE WITH





Prevent corrosion on metal components, eliminate scaling and maximize cooling system performance.

- » 1 QT 2880514
- » 1 GALLON 2880513
- » 55 GALLONS 2880512





**DEMAND DRIVE FLUID** 

component wear and corrosion.

» 2.5 GALLONS • 2877923

»10T • 2877922

Proprietary formulation prevents clutch slippage and chatter and reduces

#### **DOT 4 BRAKE FLUID**

A high-quality brake fluid designed for use in Polaris hydraulic brakes.

» 12 OZ • 2872189



#### **AGL**

Protects transmission components against wear, corrosion, oxidation and foam in transmissions. Unique viscosity provides all-season performance including cold flow protection.

- » 1QT 2878068
- » 1 GALLON 2878069
- » 2.5 GALLONS 2878070





#### **ORV MAINTENANCE KITS**

Everything you need with correct fluid volumes to maintain your engine and drive train.

- Includes: 2.5 quarts of PS-4, 2 Spark Plugs, 1 Air Filter, 2 quarts of AGL, 1 pint Demand Drive Fluid & 1 Paper Oil Funnel
- » 2830555

- · Includes: 2.5 quarts of PS-4, 2 Spark Plugs, 1 Air Filter, 2 quarts of AGL, 1 pint Demand Drive Fluid, 1 oil filter, 1 crush washer & 1 Paper Oil Funnel
- » 2830556



#### **ANGLE DRIVE FLUID**

Provides maximum protection in high-torque/high-pressure conditions. Reduces wear, corrosion and oxidation in rear angle drives

» 1 QT • 2889280

RANGER ANGLE DRIVE GEAR CASE SYSTEMS.
NOT COMPATIBLE WITH XP KINETIC



#### **CARBON** CLEAN

Ultimate fuel and injection system cleaner

» 12 OZ • 2881413 NOT COMPATIBLE WITH XP KINETIC



#### ADVANCED FUEL **TREATMENT**

Dual antioxidant formula protects jets and fuel system from gum and varnish

» 12 OZ • 2881416 NOT COMPATIBLE WITH



#### **PREMIUM GAS** SHOCK OIL

» 1 QT • 2874124 WALKER EVANS RACING® REBUILDABLE SHOCKS

- » 10T PREMIUM 2870995
- » 2.5 GALLONS PREMIUM 2872279 FOX® REBUILDABLE SHOCKS

NOT COMPATIBLE WITH XP KINETIC



#### SUSPENSION/ **U-JOINT GREASE**

» 3 OZ • 2871515 » 14 OZ • 2871551



# **ALL-SEASON**

#### **GREASE TUBE** Specialized

water-resistant lubricant » 3 OZ • 2871322 » 14 OZ • 2871423





- Includes 51 pieces for maintaining your Polaris machine
- Lifetime warranty on select tools
- » 2830565



#### **FUNNELS**

- Unique capped design eliminates
  - » BLUE 2830574
  - » RED 2830575
  - » GREEN 2830576



#### HANDHELD PUMP SPRAYER

- · Half gallon portable sprayer, lightweight and easy to use
- » 2830570



#### **GREASE GUN**

**OIL CHANGE KIT** 

• 6.5 QT drain pan, one pint oil funnel with screen, oil filter wrench, 15" x 18" absorbent pads (2), clean up wipe (1),

6 mil nitrile gloves (1 pair), blue

interfold shop towels (4)

- · Comfort grip handle and heavy-duty follower spring for high pressure applications and easy priming
- » 14 OZ 2830569 FOR 14 OZ ALL-SEASON & U-JOINT



### **GREASE GUN**

- Enables easy application of grease
- » 3 OZ 2871312
- FOR 3 OZ ALL-SEASON & U-JOINT



#### NEW **WORK LIGHT - 550 LUMENS**

- 2000 LUMENS • UV and dual-charging on a 360° rotating swivel
- » 2830584



#### **POLARIS LED POCKET FLASHLIGHT**

» BLACK • 2830436



- **FOLDING WORK LIGHT**
- Rechargeable light with 2 LED light heads and 360° magnetic swivel handle that functions as a stand
- » 2830591



### **WORK LIGHT - 1000 LUMENS**

- Adjustable with magnetic ends
- Battery charge indicator
- » 2830585



POLARIS 33" **TELESCOPIC MAGNET** 

» BLACK • 2830435



**WORK LIGHT - 4000 LUMENS** 

• 16 FT, 14 gauge extension cord cable reel

**FLEXIBLE CLUTCH COVER TOOL** 

- The perfect tool for hard to reach CVT cover bolts
- » 2830572

NEW

» 2830586

• 90° swivel LED light

Magnetic backing

» 2830552

**FLUID FUNNEL** 

· Easily add oil with high accuracy





#### **OIL FILTER WRENCH**

- Size: 65mm (2-9/16")
- 14 flute cup size used with 3/8 in.
- · Works with Polaris Oil Filters 2540086, 2520799 and other 14 flute filters
- » 2830550



### **OIL FILTER WRENCH**

- Size: 73mm (2-7/8")
- Designed to fit with Polaris Oil Filter 2521728
- 15 flutes cup size, used with
- » 2830594



#### **BATTERY OPERATED FLUID** TRANSFER PUMP WITH

- Ideal for quick transfer of fluid, diesel, DEF/Adblue, water & water based media
- · Handheld flow control nozzle

**FLOW CONTROL NOZZLE** 

- Powered by two 'D' batteries
- » 2830595



#### **BATTERY OPERATED FLUID TRANSFER PUMP**

- Liquid transfer pumps 5-6 quarts/min suctioning power
- Powered by two 'D' batteries
- » 2830513



#### **FLUID TRAY**

• Holds up to 8 quarts of fluid

**FLUID SYRINGE** 

from your vehicle

» 2830553

• Easily add and remove fluid

TRAIL TECH PORTABLE

**AIR COMPRESSOR CASE** 

» 2830551



**POLARIS MAGNETIC PARTS TRAY** 

» SILVER • 2830432







#### **POLARIS HEAVY-DUTY SCRUBBER WIPES**

TRAIL TECH PORTABLE AIR

**COMPRESSOR HOSE EXTENSION KIT** 

• Compatible with Presta adapter and ball needle

in Trail Tech Portable Air Compressor Kits

» 90 CT • 2830441

» 060-LHS



#### **POLARIS SHOP TOWELS**

- » 200 CT WITH DISPENSER 2830402
- » 200 CT REFILL 2830403
- » 64 CT REFILL 2830440



» 2870465

#### **TRAIL TECH PORTABLE** AIR COMPRESSOR

• Fits 1 and 2.5 gallon bottles

- Handheld air compressor with Li-ion battery
- · Programmable PSI pressure settings, LED light and USB phone charge
- » 060-DAP



#### **NOCO® BATTERY CHARGER - 1 AMP**

- Ensure your battery is charged with the NOCO® Battery Charger 1 Amp
- Includes Boost Eyelet Cable with X-Connector Adapter (2830546)



- » 2830567



### **CHARGER - 2 AMP**

- Ensure your battery is charged with the NOCO® Battery Charger 2 Amp
- Includes Boost Eyelet Cable with X-Connector Adapter (2830546)
- » 2830568



#### **NOCO® BATTERY CHARGER - 5 AMP, 2 BANK**

- · Waterproof charger
- 5 amps per bank for charging any 12v, AGM, lead-acid and/or lithium-ion batteries
- » 2830599



**BATTERY** 

**CHARGERS** 

**NOCO® BATTERY CHARGER - 10 AMP, 4 BANK** 

- Waterproof charger
- 10 amps per bank for charging any 12v, AGM, lead-acid and/or
- » 2830601



#### **GB40 12V 1000A JUMP STARTER**

- Delivers 1,000 amps for jump starting a dead battery in seconds
- » 2830547



#### **GB70 12V 2000A JUMP STARTER**

- Delivers 2,000 amps for jump starting a dead battery in seconds
- » 2830597



#### **JUMP PACK PROTECTION CASES**

- » GB40 2830548
- » = N=W= GB70 2830598



### **ENSURE YOUR BATTERY IS READY** Lightweight, durable and rugged custom exterior

POLARIS.COM/ShopRANGER

» 060-BAG

HEAVY DUTY PARTS

All Polaris parts are developed and tested to help you get the most out of your ride. We're taking the passion of our riders, workers and outdoor enthusiasts to the next level with HD Parts.

Engineered and designed for:

- · Greater durability
- Enhanced performance
- Greater wear and tear capabilities
- · All weather conditions

#### **DRIVE BELTS**

The enhanced rubber material compound in these belts keep them cool in extreme heat, while our patented cord treatment process maximizes the transfer of horsepower to the ground for those customers hauling heavy loads.

0E	HEAVY DUTY PARTS
3211149	
3211169	3212326
3211196	
3211113	3212328



The advanced material compound of the bushings enables tighter tolerances to reduce overall wear on the system, while the superior triple lip sealing prevents intrusion of the elements.

	LOCATION	0E	HEAVY DUTY PARTS
	FRONT	5439874	1543367
)	UPPER	5439730	1543367
	BUSHINGS	5439270	1543326
FRONT		5439874	1543367
LOWER	5439730	1543367	
	BUSHINGS	5439270	1543326
	REAR	5439874	15 / 7707
UPPER	5439730	1543367	
	BUSHINGS	5439270	1543326

LOCATION	0E	HEAVY DUTY PARTS
RFAR	5439874	15 / 7707
LOWER	5439730	1543367
BUSHINGS	5439270	1543326
UPPER HUB BUSHINGS	5439270	1543326
LOWER HUB BUSHINGS	5439270	1543326



SAND





#### **OIL FILTERS**

The advanced synthetic material built into these filters offers the highest debris holding capacity, maintains oil flow and maximizes performance.

0E	HEAVY DUTY PARTS
2540086	2522485



#### **DRIVE SHAFTS\***

Designed for all around heavy-duty applications, the complete axle shaft assembly provides enhanced joint strength and includes TPE inner and outer boots which provide maximum puncture and tear resistance.

LOCATION	0E	HEAVY DUTY PARTS
	1334351	1337241
FRONT	1332637	1337242
	1336966	1337243
DEAD	1333748	1337239
REAR	1334361	1337240

### EXTREME HEAT UP TO 130° F

### power while riding in extreme conditions.

Engineered to provide longer

0E	HEAVY DUTY PARTS
2205949	2208933
2202413	2208934
2203318	2208936

#### **CV BOOT KIT**

**BRAKE PADS** 

life and better stopping

TPE rubber compound for maximum puncture and tear resistance, includes (1) boot, grease and clamp to replace OE stock part, Provides increased durability for riding in extreme conditions

0E	HEAVY DUTY PARTS
2204102	2209922
3236165	2209923

HEAVY PAYLOADS

# EXTENDED LIFE

#### WHEEL BEARINGS Fully sealed for added protection

against intrusions. Made of a higher grade steel for extended life in extreme conditions.

0E	HEAVY DUTY PARTS
3514924	3515090
3514634	3515088
3514924	3515090
3514917	3515087
3514635	3515087
	3514924 3514634 3514924 3514917

### **BATTERY\***

AGM fully sealed for optimal starting power with maximum reserve capacity, designed for highly accessorized vehicles and extreme operating conditions.

0E	HEAVY DUTY PARTS
4014132	4081481

\*Check with your local dealer for availability.



#### **WHEELS & TIRES**

Class leading durability for off-road performance and traction for confident driving in extreme conditions.

- » 1524022-458 HD WHEEL 14×7\*
- » 5417507 PRO ARMOR HD-K 29×10R14\*
- » 5457498-458 HD WHEEL CENTER CAP\*
- » 5415756 PRO ARMOR XD-K FRONT » 5415757 • PRO ARMOR XD-K REAR



#### **BUSHING KITS**

Easily update the entire front and rear suspension.

#### » 2830560

XP 900 '13-'19 XP 900 CREW '14-'19 570 FULL SIZE '15-'20. 570 FULL SIZE CREW '15-'20

#### » 2830561 (SHOWN)

installation and maintenance, please contact your authorized Polaris ORV dealer

570 EFI '14-'20, 570 EFI CREW '14-'20

For more information regarding Polaris HD parts including vehicle compatibility,

### **SERVICE PARTS**

POLARIS ENGINEERED SERVICE PARTS DELIVER UNMATCHED PERFORMANCE AND FIT FOR YOUR OFF-ROAD VEHICLE.

All service parts are engineered specifically for your machine. Which means everything is designed, tested and perfected to maximize the life of your ride. Getting Polaris Engineered parts is a decision that pays off in the long run, because it ensures there is a long run.

SHOP FOR SERVICE PARTS ONLINE OR VISIT YOUR POLARIS DEALER.



### **LOOK-UP PARTS ON POLARIS.COM**

FOR EASY PARTS IDENTIFICATION, VIEWS OF ASSEMBLIES & MORE!





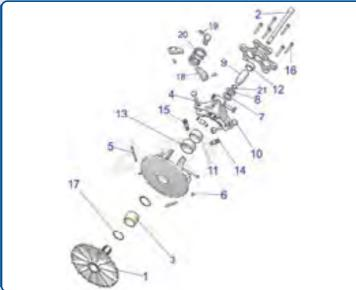


Visit Polaris.com/RANGER Click the "Parts & Accessories" tab STEP 2

Enter vehicle year/model then select the part







#### STEP 3

required and order

Clearly see what parts are

122 POLARIS.COM/ShopRANGER

125

FIX ON THE GO | TEMPORARY COVERAGE

### **CV BOOT REPAIR KIT\***

- A quick trail-side fix to increase trail time
- The flexible and durable boot material expands over a cone tool for CV boot repairs, without disassembling CV axles
- Universal fit works as a temporary fix for most powersports axles
- All components fit inside the cone, and a cover is provided for compact durable storage
- Easily fits in a cargo box, attached to the roll cage, in the glovebox or many other storage locations



contained inside cone

### **UTV CV BOOT REPAIR KIT**

#### Kit includes the following items: • (1) Expandable XL CV Boot

- (1) Reusable Cone Too
- (2) CV Boot Clamps
- (1) Tube of Silicone Lube
- (1) Grease Packet • (1) Cone Cover
- » 2830526

#### **UTV TRAIL BOOT ONLY**

#### » 2830527

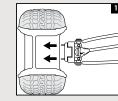
#### ATV

- » CV REPAIR KIT 2830528
- » TRAIL BOOT ONLY 2830529

SEE HOW THE CV BOOT REPAIR KIT WORKS AT POLARIS.COM/MAINTENANCE-VIDEOS

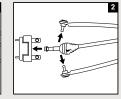


#### **HOW TO INSTALL**

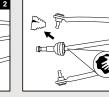


Remove wheel and axle nut

HITCHES

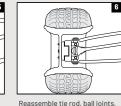


Remove brake caliper, hub, tie rod Remove old boot and clean joint.





Empty the bag of grease into points and install clamps. tool, large end first. See package



Refer to your service manual for further instructions and torque specifications.
\*Designed for temporary CV boot repair. Purchase the OEM CV Boot for a permanent repair.

### **BRING IT EVERYWHERE**

» 5 GALLONS • 2830486

» 5 GALLONS PUMP • 2830487

• Creates permanent repair, helps maintain

air pressure for the life of the tire

• 100% water soluble for easy cleanup

TIRE SEALANT

**HOW IT WORKS** 

1 Tire sealant remains liquefied inside the tire

until a leak develops in the tire or wheel.

2 Once a leak occurs, the tire sealant rushes out of the tire and quickly creates a

permanent solid plug, maintaining tire

pressure so you can continue your ride.

#### TRAILERING



**PREMIUM TIRE SEALANT** 

and .75" on heavy ply tires

» 32 OZ • 2830484

» 1 GALLON • 2830485

• Instantly seals and repairs rim, bead leaks

· Helps seal the tire bead against the wheel

and punctures up to .25" on standard tires

#### **CALIBER® RAMP PRO**

- · Designed for ATVs and UTVs up
- Integrated grip glides for ultimate traction • Folding sides for easy transportation
- » 52" × 90" 2884576



#### **ALUMINUM ARCHED LOADING RAMPS**

- Capacity for up to 3,000 lbs » 76" × 12" • 2,000 LB • 2875384
- » 88" × 12" 3,000 LB 2875386



· Remains fluid and effective in

temperatures down to -45° F

» 55 GALLONS • 2830489 » 275 GALLONS • 2830488

· Will not rust, corrode or pit wheels

### TRI-FOLD RAMPS

- · Ramp folds up for transport
- Capacity for up to 1,500 lbs · Safety straps included
- » 72" × 51" 2875385
- » 82" × 51" 2875860



#### **FOLDING ALUMINUM ARCHED RAMPS**

24 X 7 COVERAGE | BE PREPARED FOR ANYTHING

**HOW MUCH DO YOU NEED?** 

**VISIT POLARIS.COM/TIRESEALANTCHART TO LEARN MORE** 

• Easily installed through existing tire

valve stem with valve core removed

HEIGHT X WIDTH

**OUNCES REQUIRED** 

- · Ramp folds up for transport
- Up to 1,500 lb total capacity,
- · Safety straps included
- » 88" × 12" 2875387

### **STRAPS & ROPES**

**HITCH WITH 2" BALL** 

· Rust resistant steel with

powdercoat finish

• 3:1 Hitch: ball, hook and pin design

• Removable ball, HD 5%" pin and clip

» 11/4" × 11/4" RECEIVER • 2830523

» 2" × 2" RECEIVER • 2830522



#### **RECOVERY STRAP**

- 18,000 lb maximum load,
- · Comes with carry bag



11%" BALL

• 11/8" replacement ball for hitch

• Designed to work with 3:1 Hitch

#### RATCHET STRAP

- 1.5" × 15' straps, 2 pack
- · Heavy duty webbing
- 5,500 lb maximum load, 1,833 lb working load
- » 2884031



**RECEIVER HITCH** 

» 2" RECEIVER TONGUE

2875320

#### RATCHET STRAP

- 2" × 20' Ratchet Straps
- · Heavy duty webbing, floating D-rings, double J-hooks
- 10,000 lb maximum load,
- » 2884032



TRAILER BALL 3/4" SHANK

» 11/8" BALL • 2877602

» 2" BALL • 2877603

#### **SHOCK STRAPS**

- 1.5" 3,000 lb breaking strength · Keeps tension on tie-down straps to secure load, 2 pack
  - » 1.5" × 15' 2883296

### **COVERS**

and storing



POLARIS.COM/ShopRANGER

#### **TRAILERING COVERS**

- Protect your vehicle from the elements while storing outdoors
- · A ratchet strap system on the bottom helps to secure the cover to the vehicle MID-SIZE FULL-SIZE
- » 2890329
- 570 '15-24 » 2890330
- CREW 570-4 '15-24
- » 2890329 SP 570 '22-24
- » 2890330 CREW SP 570 '22-24

- » 2890331
- XP 1000 '15-24, 1000 '20-24
- » 2890332 CREW XP 1000 '17-24, CREW 1000 '20-24
- » POLARIS PURSUIT CAMO 2882160 XP 1000 '14-24, EV '11-24, 570 FULL-SIZE '17-24,

#### EXTREME DUTY

- » = N=W= 2889107 XD 1500 '24
- » **N=W=** 2890305 CREW XD 1500 '24

- 9,000 lb maximum vehicle weight

  - » 2884033



» 1.5" × 7' • 2883295

**62** 

Noise Level at

25% Load (dBA)





### P2000i

**FEATURES** 

Inverter Generator 2830532

**BEST USED FOR** 



Multi-Functional Extension Cord Digital Display Management





Parallel Capable

1600

Running

Watts

2000

Starting

16.7

Max Amps

at 120V



Tailgating



Off-Grid



# POLARIS

7.6

Run Time at 25% Load

w/ Smart Throttle (hrs)

### **FEATURED ACCESSORIES**



**COVER** 





**SMALL ENGINE OIL** »1QT • 2879383



67

Noise Level at

25% Load (dBA)



### **P2500iEBT**

Inverter Generator 2830537

2000

Running

**2500** 

Starting

Max Amps

at 120V



Polaris Mobile Digital Fuel Gauge App Compatible



**FEATURES** 

Carbon Monoxide Electric Start with Detection & Auto Shut Off Electric Choke



Parallel Capable

### BEST USED FOR



Camping



Tailgating



**ALL WEATHER** 

» P2500iEBT • 2830540

»P3200iE • 2830541

COVER





# POLARIS POWER POSSONERT

Run Time at 25% Load

w/ Smart Throttle (hrs)

HIGH ALTITUDE **MODIFICATION KIT** » P2500iEBT • 2889540 » P3200iE • 2884866



SMALL **ENGINE OIL** • 4-cycle engine oil »10T • 2879383

MOBILE APP

COMPATIBLE

**65** 

Noise Level at

25% Load (dBA)

### P3200iE

**FEATURES** 

Inverter Generator 2830533

Key Fob Remote Start Multi-Functional Digital Display



Fuel Gauge Extension Cord Management



Parallel Capable

#### Running Watts

2800

**3200** 

Starting

23.3

Max Amps

at 120V



Camping



One Room Backup



DIY Remodeling



10.1

Run Time at 25% Load

w/ Smart Throttle (hrs)

» 2830536



INVERTER PARALLEL KIT **FLUID FUNNEL** » 2830552



**FLUID SYRINGE** » 2830553







» 2830595

128 POLARISPOWER.COM

**FEATURED** 

**ACCESSORIES** 



**PRESSURE WASHER 2500** 

2500 psi

At 1.2 GPM

120<sub>v</sub>


25'

Electric

Morflex® Hose Induction Motor

#### **FEATURES**

Relief Valve



Pressure Washer

Axial Pump with Thermal



Detachable Cart for Easy Transport



Professional Spray Gun with **Ouick Connect Nozzles** 



8" Never-Flat Tires



P5500 / P6500\*

2830534 / 2830535

Open Frame Generator

POWER

5000 / 6000 Running Watts

(P5500 / P6500)

5500 / 6500 Starting Watts

(P5500 / P6500)

20/30 Max Amps at 120/240V

Run Time

(hrs)

**VISIT POLARISPOWER.COM** 

**FOR ALL PRODUCT FEATURES** 

**75** 

Noise Level (dBA)

#### **FEATURES**



**Extension Cord** Management





Rough Terrain Wheel



\*Only available in dealer

Electric Start

### **FEATURED ACCESSORIES**



**ALL WEATHER** COVER



**HIGH ALTITUDE** MODIFICATION KIT » P5500/P6500 • 2884867



**SMALL ENGINE OIL** • 4-cycle engine oil »1QT • 2879383

### **PRESSURE WASHER 3700**

3700 psi At 2.5 GPM

225cc

CRX 4-stroke

OHV engine Morflex® Hose

Pressure Washer

#### **FEATURES**

2830573



Simpson AAA Cam Pump with Thermal Relief Valve

Quick Connect Nozzles



Heavy-Duty Steel Engine Plate



10" Pneumatic Tires



**FEATURED ACCESSORIES** 



#### **50 FT EXTENSION HOSE**

- · Designed to be highly flexible and kink resistant
- · This cold water hose is equipped with standard M22 threaded connections, a dual o-ring and polyurethane outer jacket that is non-marring and abrasion-resistant for improved durability
- »2830577



#### **TURBO NOZZLE**

- 3700 PSI .25" QC turbo nozzle delivers a strong jet of oscillating water that cleans faster than standard nozzles
- Made for reliability and durability, this nozzle is easy to use and great at cleaning hard to remove dirt and debris »2830579



# APPAREL

FIT FOR ANY ADVENTURE. For outdoor enthusiasts looking for gear that's purposefully built to stand up to the fun and challenging experiences Polaris vehicles enable.

Each piece of apparel and equipment bearing the name Polaris is crafted by outdoor enthusiasts, for outdoor enthusiasts. They are a badge of honor – representing what the Polaris brand stands for – a passion to simply be outside doing what you love.



PELPRIS

SCAN TO SHOP
THE FULL LINEUP OF
POLARIS APPAREL

#### MEN'S RANGER TEE

Green | S-3XL | 2833091 Black | S-3XL | 2833092

#### MEN'S LONG SLEEVE RANGER TEE

Black | S-3XL | 2833094 Gray | S-3XL | 2833093 **RANGER CAP** 

Black | 2833131 Green | 2833132



POLARIS RANGER STICKER 6"



6" x 0.85" | 2861864

POLARIS RANGER PARKING SIGN 2869933

OWNER PARKING

RANGER

NEW OLIVE/LIME





FIDL CK.

### **509 ALTITUDE 2.0**

LIGHTWEIGHT DESIGN, PERFORMANCE-INFUSED STYLE & GOPRO® MOUNTING CAPABILITY

• Thermoplastic poly alloy outer shell

• Composite as low as 1,200g, Carbon fiber as low as 1,150g

- Strong, lightweight construction of carbon fiber or composite
- Superior fit for all-day comfort
- Pro Series breath box for complete protection, removable for optimal air flow
- One-piece eyeport creates draft-free seal with 509 goggles
- Magnetic Fidlock® chin-strap technology and integrated GOPRO® mount
- DOT- and ECE 22.05-approved













FIDLCCK.

### **TACTICAL 2.0**

**COMBINES STYLE WITH VERSATILITY** FOR ULTIMATE COMFORT & CONTROL

XS-4XL

• Shock-resistant, injection-molded thermoplastic

• 1,300g

- Innovative Venturi Vent pulls moist air from helmet without cold wind coming in
- Eyeport seal is co-integrated with the removable breath box and creates a draft-free seal with 509 goggles and a clear field of view
- Magnetic Fidlock® chin-strap technology
- DOT-and ECE 22.05-approved











### **TENACITY 4.0**

COMBINATION OF MODERN STYLE & PREMIUM PROTECTION WITH INCREDIBLE VALUE

• Shock-resistant, injection-molded thermoplastic

2864560





2833142

XS-2XL

- ProClip quick release chin strap allows you to fasten the chin strap in seconds

- DOT- and ECE 22.06-approved



2861557



**BLACK** 





• Outriggers with latch system for quick lens change

• 45mm strap with silicone to hold strap in place

**GOGGLES** 

**509 KINGPIN** 

• Built for off-road, the oversized spherical lens delivers optimal peripheral vision

• Quick-change technology allows you to run the best lens tint for conditions

PREMIUM MATERIALS, ATTRACTIVE PRICE

Metal tear-off posts provide strength and durability

FEATURES





#### WOMEN'S PLAID FLANNEL SHIRT

Blue | S-3XL | 2864673 Teal | S-3XL | 2864674

LIFESTYLE APPAREL



MEN'S SOFTSHELL JACKET

Cypress | S-3XL | 2864517 Camo | S-3XL | 2861543 Blue | S-3XL | 2833028 Black | S-3XL | 2861434



MEN'S REVOLVE VEST

Blue/Gray | S-3XL | 2864521 Red | S-3XL | 2833030 Black/Gray | S-3XL | 2862565 Camo | S-3XL | 2862572



MEN'S PLAID FLANNEL SHIRT

Blue | S-3XL | 2864671 Cypress | S-3XL | 2864672



**PURSUIT HOODIE** 

Orange | S-3XL | 2864606 Black | S-3XL | 2833076 Green | S-3XL | 2833077



MEN'S ROGUE HOODIE

Blue | S-3XL | 2864587 Black | S-3XL | 2833062 Navy | S-3XL | 2833063



PIT SHIRT

Cypress | XS-4XL | 2864561 Black | XS-4XL | 2862526 Navy | S-3XL | 2833043



#### **WOMEN'S SOFTSHELL JACKET**

Blue/Gray | S-3XL | 2864519 Black | S-3XL | 2833041 Radiant Green | S-3XL | 2833040



WOMEN'S JOURNEY HOODIE

Purple | S-3XL | 2864537 Radiant Green | S-3XL | 2833098 Black | S-3XL | 2862515

### HEATED APPAREL REPLACEMENT BATTERY PACK

Top | 2833033

Bottom | 2833034

• Compatible with Polaris Heated Base Layer Tops, Bottoms & Vests

**HEATED APPAREL** 

Keep warm even on the coldest days with Polaris Heated Apparel. By keeping the heat close to your body, you can stay out for a longer, more comfortable ride. The Polaris Heated Apparel lineup includes the Heated Vest, Heated Base Layers and a Heated Glove Liner for both men and women. Easily control your heat setting with the touch of a button.

WOMEN'S

Black | 2833036

WARMTH WITH THE TOUCH OF A BUTTON

battery not machine washable, remove prior to washing

• Down-proof machine washable material with 160g of insulation for warmth

• Powered by a small rechargeable battery (included) that can also be used to charge a cellphone;

• Easily adjust between four heat settings for changing weather conditions with built-in buttons

**HEATED VESTS** 

• Perfect for any outdoor activity

with or without the heater turned on

 Includes: 7.4V Lithium-lon Battery with two 7.8V chargers (110V wall and 12V port)

2864582



MEN'S

Top | 2833031 Bottom | 2833032

MEN'S

Black | 2833022

HEATING

S-3XL

#### HEATED GLOVE LINER REPLACEMENT BATTERY PACK

UNISEX

Black | 2833044

**HEATED GLOVE LINER** 

**HEATED BASE LAYERS** 

Intended for use as a base layer

adventures, on or off the trail

maximum warmth and comfort

conditions with built-in buttons

ADJUSTABLE HEAT CLOSE TO YOUR BODY,

MAXIMUM COMFORT IN CHANGING CONDITIONS

 Features lightweight, moisture-wicking fabric to give you the most comfortable layering to wear on all of your cold weather

• Includes multiple heat panels for evenly distributed heat for

Powered by a small rechargeable battery (included) that can be used to charge a cellphone; battery not machine washable, remove prior to washing
 Easily adjust between four heat settings for changing weather

bottom part of the glove

KEEP YOUR HANDS WARM ON FROSTY DAYS

• Designed to fit under all Polaris riding gloves for an extra layer of warmth to keep you out riding longer

• Easily adjust your heat level by pressing a button on the

- Compatible with Polaris Heated Glove Liners
   Includes: two 7.4V Lithium-Ion Batteries,
   100,000 April 1
- one 100-240V charger

2864583



S-3XL

S-3XL



### HARDEST WORKING.

SMOOTHEST RIDING.

### **GET THE BEST OWNER EXPERIENCE OUT THERE**

Our goal is to make every day of ownership a smooth ride. Sign in for access to everything you need, plus exclusive offers and more.

OFFROAD.POLARIS.COM/ACCOUNT



#### **MY GARAGE**

- · Vehicle Profile & Accessory Details
- Maintenance Schedules
- Schedule Service



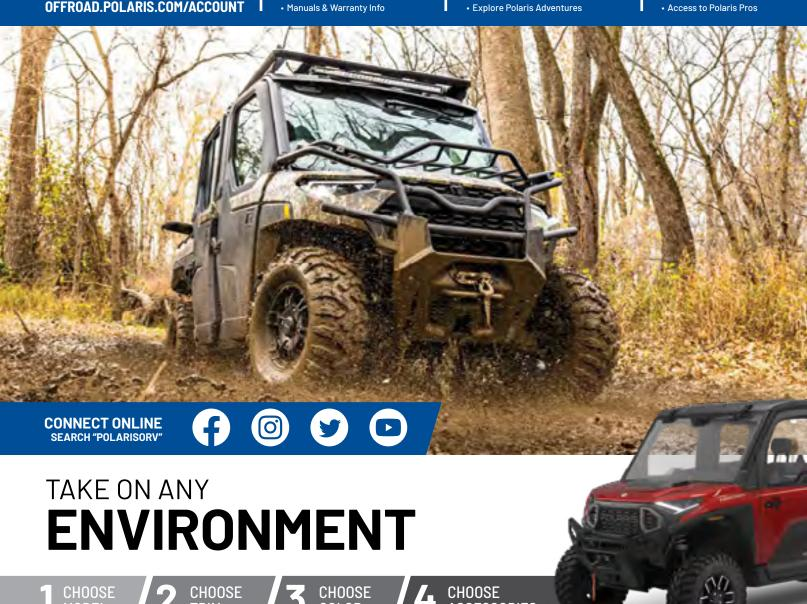
#### MY RIDES & COMMUNITY

- My Tracked Rides
- My Planned Routes & POIs
- My Community Activities & Events
- Explore Polaris Adventures



#### **MY SHOPPING**

- · Recommended Accessories
- Purchase History
- My Dealer



#### **VISIT POLARIS.COM/RANGER**

TO SEE VEHICLE OPTIONS AND VIEW ACCESSORIES ON YOUR NEW MACHINE FROM EVERY ANGLE!

